### LEARNING MADE EASY

**3rd Edition** 



# WORKBOOK

WITH ONLINE

PRACTICE



Find FREE quizzes for every chapter online

Conquer calculus with hundreds of practice problems

Review key math concepts

## **Mark Ryan**

Author of *Calculus For Dummies* and *Geometry For Dummies* 



# Calculus Workbook

3rd Edition with Online Practice

by Mark Ryan



### Calculus Workbook For Dummies®, 3rd Edition with Online Practice

Published by: John Wiley & Sons, Inc., 111 River Street, Hoboken, NJ 07030-5774, www.wiley.com

Copyright © 2018 by John Wiley & Sons, Inc., Hoboken, New Jersey

Published simultaneously in Canada

No part of this publication may be reproduced, stored in a retrieval system or transmitted in any form or by any means, electronic, mechanical, photocopying, recording, scanning or otherwise, except as permitted under Sections 107 or 108 of the 1976 United States Copyright Act, without the prior written permission of the Publisher. Requests to the Publisher for permission should be addressed to the Permissions Department, John Wiley & Sons, Inc., 111 River Street, Hoboken, NJ 07030, (201) 748-6011, fax (201) 748-6008, or online at http://www.wiley.com/go/permissions.

**Trademarks:** Wiley, For Dummies, the Dummies Man logo, Dummies.com, Making Everything Easier, and related trade dress are trademarks or registered trademarks of John Wiley & Sons, Inc., and may not be used without written permission. All other trademarks are the property of their respective owners. John Wiley & Sons, Inc., is not associated with any product or vendor mentioned in this book.

LIMIT OF LIABILITY/DISCLAIMER OF WARRANTY: THE PUBLISHER AND THE AUTHOR MAKE NO REPRESENTATIONS OR WARRANTIES WITH RESPECT TO THE ACCURACY OR COMPLETENESS OF THE CONTENTS OF THIS WORK AND SPECIFICALLY DISCLAIM ALL WARRANTIES, INCLUDING WITHOUT LIMITATION WARRANTIES OF FITNESS FOR A PARTICULAR PURPOSE. NO WARRANTY MAY BE CREATED OR EXTENDED BY SALES OR PROMOTIONAL MATERIALS. THE ADVICE AND STRATEGIES CONTAINED HEREIN MAY NOT BE SUITABLE FOR EVERY SITUATION. THIS WORK IS SOLD WITH THE UNDERSTANDING THAT THE PUBLISHER IS NOT ENGAGED IN RENDERING LEGAL, ACCOUNTING, OR OTHER PROFESSIONAL SERVICES. IF PROFESSIONAL ASSISTANCE IS REQUIRED, THE SERVICES OF A COMPETENT PROFESSIONAL PERSON SHOULD BE SOUGHT. NEITHER THE PUBLISHER NOR THE AUTHOR SHALL BE LIABLE FOR DAMAGES ARISING HEREFROM. THE FACT THAT AN ORGANIZATION OR WEBSITE IS REFERRED TO IN THIS WORK AS A CITATION AND/OR A POTENTIAL SOURCE OF FURTHER INFORMATION DOES NOT MEAN THAT THE AUTHOR OR THE PUBLISHER ENDORSES THE INFORMATION THE ORGANIZATION OR WEBSITE MAY PROVIDE OR RECOMMENDATIONS IT MAY MAKE. FURTHER, READERS SHOULD BE AWARE THAT INTERNET WEBSITES LISTED IN THIS WORK MAY HAVE CHANGED OR DISAPPEARED BETWEEN WHEN THIS WORK WAS WRITTEN AND WHEN IT IS READ.

For general information on our other products and services, please contact our Customer Care Department within the U.S. at 877-762-2974, outside the U.S. at 317-572-3993, or fax 317-572-4002. For technical support, please visit www.wiley.com/techsupport.

Wiley publishes in a variety of print and electronic formats and by print-on-demand. Some material included with standard print versions of this book may not be included in e-books or in print-on-demand. If this book refers to media such as a CD or DVD that is not included in the version you purchased, you may download this material at http://booksupport.wiley.com. For more information about Wiley products, visit www.wiley.com.

Library of Congress Control Number: 2018933792

ISBN 978-1-119-35748-3 (pbk); ISBN 978-1-119-35750-6 (ebk); ISBN 978-1-119-35749-0

Manufactured in the United States of America

10 9 8 7 6 5 4 3 2 1

# **Contents at a Glance**

Introduction	1
Part 1: Pre-Calculus Review.         CHAPTER 1: Getting Down to Basics: Algebra and Geometry.         CHAPTER 2: Funky Functions and Tricky Trig.	7
Part 2: Limits and Continuity         CHAPTER 3:       A Graph Is Worth a Thousand Words: Limits and Continuity         CHAPTER 4:       Nitty-Gritty Limit Problems	43
Part 3: DifferentiationCHAPTER 5: Getting the Big Picture: Differentiation Basics	79 89 117 147
Part 4: Integration and Infinite Series         CHAPTER 10: Getting into Integration         CHAPTER 11: Integration: Reverse Differentiation         CHAPTER 12: Integration Rules for Calculus Connoisseurs         CHAPTER 13: Who Needs Freud? Using the Integral to Solve Your Problems         CHAPTER 14: Infinite (Sort of) Integrals         CHAPTER 15: Infinite Series: Welcome to the Outer Limits	
Part 5: The Part of Tens         CHAPTER 16: Ten Things about Limits, Continuity, and Infinite Series         CHAPTER 17: Ten Things You Better Remember about Differentiation	311
Index	319

# **Table of Contents**

INTRO	About This Book. Foolish Assumptions. Icons Used in This Book Beyond the Book. Where to Go from Here	.1 .2 .2 .3
PART	1: PRE-CALCULUS REVIEW	. 5
CHAPTER 1	Getting Down to Basics: Algebra and Geometry Fraction Frustration Misc. Algebra: You Know, Like Miss South Carolina Geometry: When Am I Ever Going to Need It? Solutions for This Easy, Elementary Stuff.	.7 .9 11
CHAPTER 2	Funky Functions and Tricky TrigFiguring Out Your FunctionsTrigonometric CalisthenicsSolutions to Functions and Trigonometry	25 29
PART	2: LIMITS AND CONTINUITY	11
		41
	A Graph Is Worth a Thousand Words: Limits and Continuity Digesting the Definitions: Limit and Continuity Taking a Closer Look: Limit and Continuity Graphs Solutions for Limits and Continuity	43 44 46
CHAPTER 3	A Graph Is Worth a Thousand Words: Limits and Continuity Digesting the Definitions: Limit and Continuity Taking a Closer Look: Limit and Continuity Graphs	43 44 50 53 54 59 61 63
CHAPTER 3	A Graph Is Worth a Thousand Words: Limits and Continuity Digesting the Definitions: Limit and Continuity. Taking a Closer Look: Limit and Continuity Graphs Solutions for Limits and Continuity. Nitty-Gritty Limit Problems Solving Limits with Algebra Pulling Out Your Calculator: Useful "Cheating" Making Yourself a Limit Sandwich. Into the Great Beyond: Limits at Infinity	43 44 50 53 54 59 61 63 67

CHAPTER 6: Rules, Rules, Rules: The Differentiation Handbook89
Rules for Beginners       89         Giving It Up for the Product and Quotient Rules       92         Linking Up with the Chain Rule       94         What to Do with Y's: Implicit Differentiation       98
Getting High on Calculus: Higher Order Derivatives       101         Solutions for Differentiation Problems.       103
CHAPTER 7: Analyzing Those Shapely Curves with the Derivative 117 The First Derivative Test and Local Extrema
CHAPTER 8: Using Differentiation to Solve Practical Problems147
Optimization Problems: From Soup to Nuts       147         Problematic Relationships: Related Rates       150         A Day at the Races: Position, Velocity, and Acceleration       153         Solutions to Differentiation Problem Solving       157
CHAPTER 9: Even More Practical Applications of Differentiation
Make Sure You Know Your Lines: Tangents and Normals.       173         Looking Smart with Linear Approximation       177         Calculus in the Real World: Business and Economics       179         Solutions to Differentiation Problem Solving       183
PART 4: INTEGRATION AND INFINITE SERIES
CHAPTER 10: Getting into Integration
Adding Up the Area of Rectangles: Kid Stuff       193         Sigma Notation and Riemann Sums: Geek Stuff       196         Close Isn't Good Enough: The Definite Integral and Exact Area       200         Finding Area with the Trapezoid Rule and Simpson's Rule       202         Solutions to Getting into Integration       205
CHAPTER 11: Integration: Reverse Differentiation
The Absolutely Atrocious and Annoying Area Function       213         Sound the Trumpets: The Fundamental Theorem of Calculus       216         Finding Antiderivatives: The Guess-and-Check Method       219         The Substitution Method: Pulling the Switcheroo       221         Solutions to Reverse Differentiation Problems       225
CHAPTER 12: Integration Rules for Calculus Connoisseurs
Integration by Parts: Here's How u du lt229Transfiguring Trigonometric Integrals233Trigonometric Substitution: It's Your Lucky Day!235Partaking of Partial Fractions237Solutions for Integration Rules241

CHAPTER 13: Who Needs Freud? Using the Integral to
Solve Your Problems
Finding a Function's Average Value255
Finding the Area between Curves
Volumes of Weird Solids: No, You're Never Going to Need This
Arc Length and Surfaces of Revolution
Solutions to Integration Application Problems
CHAPTER 14: Infinite (Sort of) Integrals
Getting Your Hopes Up with L'Hôpital's Rule
Disciplining Those Improper Integrals
Solutions to Infinite (Sort of) Integrals
CHAPTER 15: Infinite Series: Welcome to the Outer Limits
The Nifty nth Term Test
Testing Three Basic Series    289
Apples and Oranges and Guavas: Three Comparison Tests
Ratiocinating the Two "R" Tests
He Loves Me, He Loves Me Not: Alternating Series       297         Solutions to Infinite Series       299
PART 5: THE PART OF TENS 309
CHAPTER 16: Ten Things about Limits, Continuity, and Infinite Series311
The 33333 Mnemonic
First 3 over the " <u>l</u> ": 3 parts to the definition of a <u>l</u> imit
Fifth 3 over the " <u>I</u> ": 3 cases where a <u>l</u> imit fails to exist
Second 3 over the "i": 3 parts to the definition of continuity
Fourth 3 over the "i": 3 cases where continuity fails to exist
Third 3 over the " <u>m</u> ": 3 cases where a derivative fails to exist
The 13231 Mnemonic       313         First 1: The nth term test of divergence       313
Second 1: The nth term test of convergence for alternating series
First 3: The three tests with names
Second 3: The three comparison tests
The 2 in the middle: The two R tests
CHAPTER 17: Ten Things You Better Remember about Differentiation315
The Difference Quotient
The First Derivative Is a Rate
The First Derivative Is a Slope
Extrema, Sign Changes, and the First Derivative
The Second Derivative and Concavity
Inflection Points and Sign Changes in the Second Derivative
The Product Rule
The Quotient Rule
"PSST," Here's a Good Way to Remember the Derivatives of Trig Functions
INDEX

## Introduction

f you've already bought this book or are thinking about buying it, it's probably too late — too late, that is, to change your mind and get the heck out of calculus. (If you've still got a chance to break free, get out and run for the hills!) Okay, so you're stuck with calculus; you're past the point of no return. Is there any hope? Of course! For starters, buy this gem of a book and my other classic, *Calculus For Dummies* (also published by Wiley). In both books, you find calculus explained in plain English with a minimum of technical jargon. *Calculus For Dummies* covers topics in greater depth. *Calculus Workbook For Dummies*, 3rd Edition, gives you the opportunity to master the calculus topics you study in class or in *Calculus For Dummies* through a couple hundred practice problems that will leave you giddy with the joy of learning . . . or pulling your hair out.

In all seriousness, calculus is not nearly as difficult as you'd guess from its reputation. It's a logical extension of algebra and geometry, and many calculus topics can be easily understood when you see the algebra and geometry that underlie them.

It should go without saying that regardless of how well you think you understand calculus, you won't fully understand it until you get your hands dirty by actually doing problems. On that score, you've come to the right place.

### **About This Book**

*Calculus Workbook For Dummies*, 3rd Edition, like *Calculus For Dummies*, is intended for three groups of readers: high school seniors or college students in their first calculus course, students who've taken calculus but who need a refresher to get ready for other pursuits, and adults of all ages who want to practice the concepts they learned in *Calculus For Dummies* or elsewhere.

Whenever possible, I bring calculus down to earth by showing its connections to basic algebra and geometry. Many calculus problems look harder than they actually are because they contain so many fancy, foreign-looking symbols. When you see that the problems aren't that different from related algebra and geometry problems, they become far less intimidating.

I supplement the problem explanations with tips, shortcuts, and mnemonic devices. Often, a simple tip or memory trick can make it much easier to learn and retain a new, difficult concept.

This book uses certain conventions:

- >> Variables are in *italics*.
- >> Important math terms are often in *italics* and defined when necessary.
- Extra-hard problems are marked with an asterisk. You may want to skip these if you're prone to cerebral hemorrhaging.

Like all *For Dummies* books, you can use this book as a reference. You don't need to read it cover to cover or work through all problems in order. You may need more practice in some areas than others, so you may choose to do only half of the practice problems in some sections or none at all.

However, as you'd expect, the order of the topics in *Calculus Workbook For Dummies*, 3rd Edition, follows the order of the traditional curriculum of a first-year calculus course. You can, therefore, go through the book in order, using it to supplement your coursework. If I do say so myself, I expect you'll find that many of the explanations, methods, strategies, and tips in this book will make problems you found difficult or confusing in class seem much easier.

### **Foolish Assumptions**

Now that you know a bit about how I see calculus, here's what I'm assuming about you:

- >> You haven't forgotten all the algebra, geometry, and trigonometry you learned in high school. If you have, calculus will be *really* tough. Just about every single calculus problem involves algebra, a great many use trig, and quite a few use geometry. If you're really rusty, go back to these basics and do some brushing up. This book contains some practice problems to give you a little pre-calc refresher, and *Calculus For Dummies* has an excellent pre-calc review.
- >> You're willing to invest some time and effort in doing these practice problems. As with anything, practice makes perfect, and, also like anything, practice sometimes involves struggle. But that's a good thing. Ideally, you should give these problems your best shot before you turn to the solutions. Reading through the solutions can be a good way to learn, but you'll usually learn more if you push yourself to solve the problems on your own — even if that means going down a few dead ends.

## **Icons Used in This Book**

The icons help you to quickly find some of the most critical ideas in the book.



Next to this icon are important pre-calc or calculus definitions, theorems, and so on.



This icon is next to — are you sitting down? — example problems.



The tip icon gives you shortcuts, memory devices, strategies, and so on.



Ignore these icons and you'll be doing lots of extra work and probably getting the wrong answer.

## **Beyond the Book**

Look online at www.dummies.com to find a handy cheat sheet for *Calculus Workbook For Dummies*, 3rd Edition. Feel like you need more practice? You can also test yourself with online quizzes.

To gain access to the online practice, all you have to do is register. Just follow these simple steps:

### 1. Find your PIN access code:

- **Print-book users:** If you purchased a print copy of this book, turn to the inside front cover of the book to find your access code.
- **E-book users:** If you purchased this book as an e-book, you can get your access code by registering your e-book at www.dummies.com/go/getaccess. Go to this website, find your book and click it, and answer the security questions to verify your purchase. You'll receive an email with your access code.
- 2. Go to Dummies.com and click Activate Now.
- 3. Find your product (*Calculus Workbook For Dummies*, 3rd Edition) and then follow the on-screen prompts to activate your PIN.

Now you're ready to go! You can come back to the program as often as you want. Simply log in with the username and password you created during your initial login. No need to enter the access code a second time.

### Where to Go from Here

You can go . . .

- >> To Chapter 1 or to whatever chapter you need to practice.
- To Calculus For Dummies for more in-depth explanations. Then, because after finishing it and this workbook your newly acquired calculus expertise will at least double or triple your sex appeal, pick up French For Dummies and Wine For Dummies to impress Nanette or Jéan Paul.
- >> With the flow.
- >> To the head of the class, of course.
- >> Nowhere. There's nowhere to go. After mastering calculus, your life is complete.

# Pre-Calculus Review

### IN THIS PART . . .

Explore algebra and geometry for old times' sake.

Play around with functions.

Tackle trigonometry.

- » Fussing with fractions
- » Brushing up on basic algebra
- » Getting square with geometry

# Chapter **1** Getting Down to Basics: Algebra and Geometry

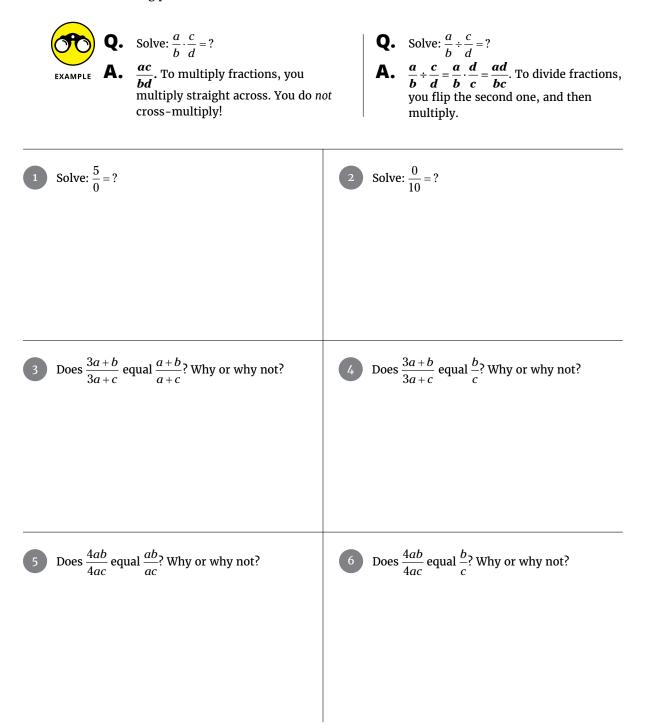
know, I know. This is a *calculus* workbook, so what's with the algebra and geometry? Don't worry; I'm not going to waste too many precious pages with algebra and geometry, but these topics are essential for calculus. You can no more do calculus without algebra than you can write French poetry without French. And basic geometry (but not geometry proofs) is critically important because much of calculus involves real-world problems that include angles, slopes, shapes, and so on. So in this chapter — and in Chapter 2 on functions and trigonometry — I give you some quick problems to help you brush up on your skills. If you've already got these topics down pat, you can skip to Chapter 3.

In addition to working through the problems in Chapters 1 and 2 in this book, you may want to check out the great pre-calc review in *Calculus For Dummies*, 2nd Edition.

### **Fraction Frustration**

Many, many math students hate fractions. I'm not sure why, because there's nothing especially difficult about them. Perhaps for some students, fraction concepts didn't completely click when they first studied them, and then fractions became a nagging frustration whenever they came up in subsequent math courses. Whatever the cause, if you don't like fractions, try to get over it. Fractions really are a piece o' cake; you'll have to deal with them in every math course you take.

You can't do calculus without a good grasp of fractions. For example, the very definition of the derivative is based on a fraction called the *difference quotient*. And, on top of that, the symbol for the derivative,  $\frac{dy}{dx}$ , is a fraction. So, if you're a bit rusty with fractions, get up to speed with the following problems — or else!



## Misc. Algebra: You Know, Like Miss South Carolina

This section gives you a quick review of algebra basics like factors, powers, roots, logarithms, and quadratics. You absolutely *must* know these basics.

	EXAMPLE Q.	Factor $9x^4 - y^6$ . $9x^4 - y^6 = (3x^2 - y^3)(3x^2 + y^3)$ . This is an example of the single most important factor pattern: $a^2 - b^2 = (a - b)(a + b)$ . Make sure you know it!		Q. A.	Rewrite $x^{2/5}$ without a fraction power. $\sqrt[5]{x^2}$ or $(\sqrt[5]{x})^2$ . Don't forget how fraction powers work!
7	Rewrite $x^{-3}$ w	ithout a negative power.	8 [	Does	$\left(abc ight)^4$ equal $a^4b^4c^4$ ? Why or why not?
9	Does $(a+b+a)$ why not?	$(c)^4$ equal $a^4 + b^4 + c^4$ ? Why or	10 F	Rewri	te $\sqrt[3]{\sqrt[4]{x}}$ with a single radical sign.

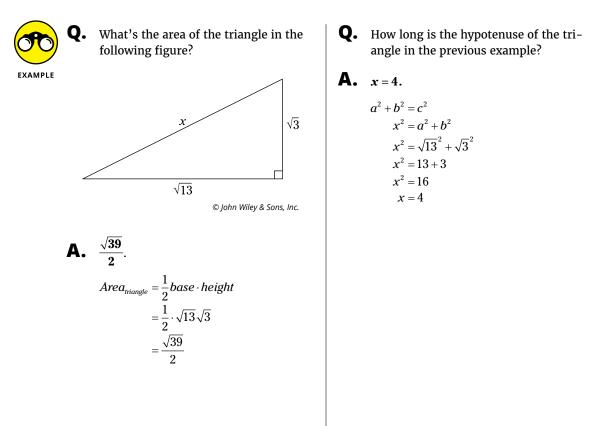
11 Does $\sqrt{a^2 + b^2}$ equal $a + b$ ? Why or why not?	12 Rewrite $\log_a b = c$ as an exponential equation.
Rewrite $\log_c a - \log_c b$ with a single log.	Rewrite log 5 + log 200 with a single log and then solve.
15 If $5x^2 = 3x + 8$ , solve for x with the quadratic formula.	<b>16</b> Solve: $ 3x+2  > 14$ .
17 Solve: $-3^2 - x^0 + \sqrt{0} -  -1  - 1^0 - 0^1 = ?$	18 Simplify $\sqrt[3]{p^6q^{15}}$ .

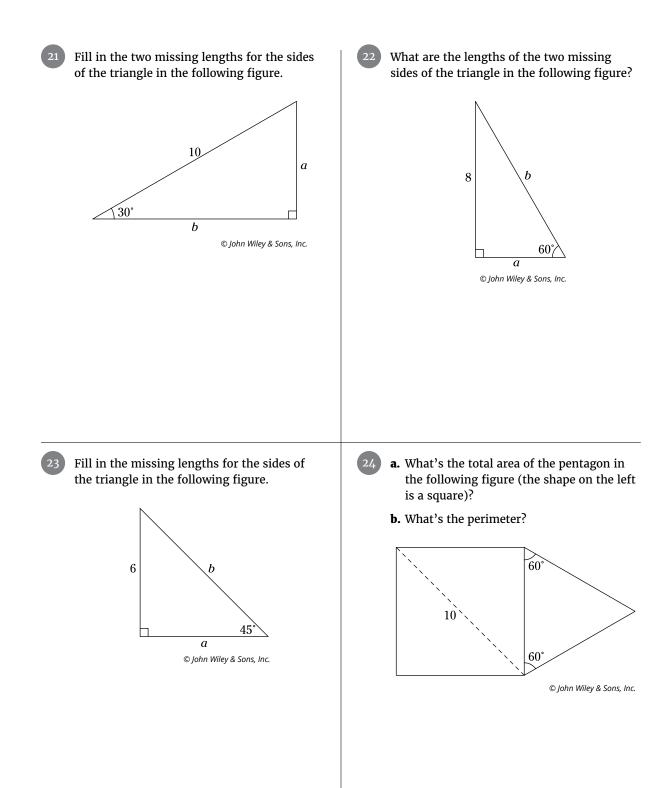


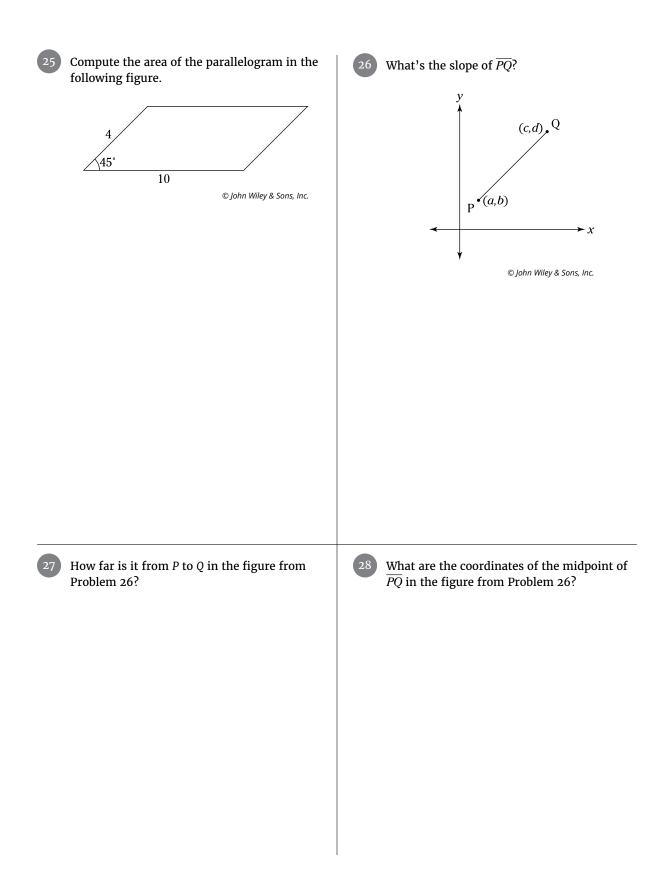


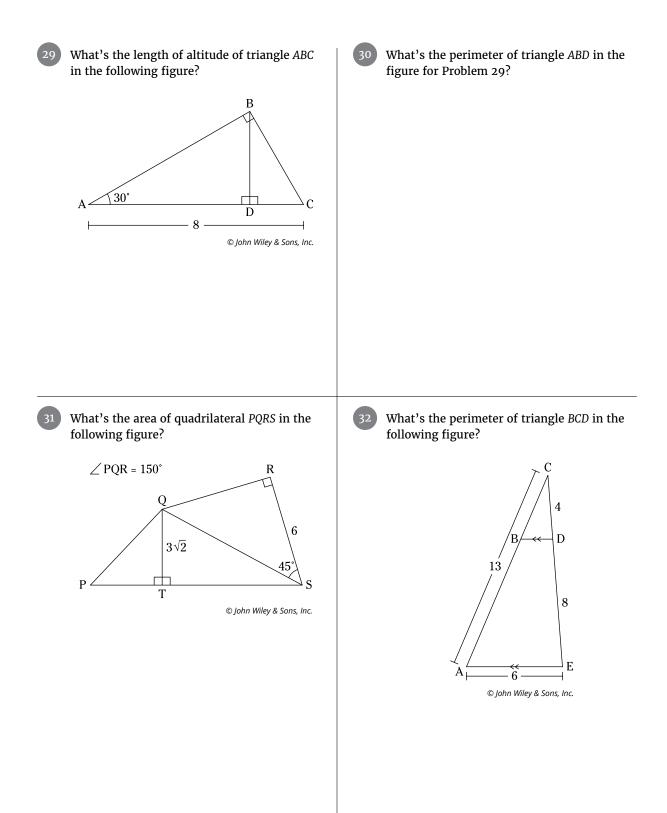
### **Geometry: When Am I Ever Going to Need It?**

You can use calculus to solve many real-world problems that involve two- or three-dimensional shapes and various curves, surfaces, and volumes — such as calculating the rate at which the water level is falling in a cone-shaped tank or determining the dimensions that maximize the volume of a cylindrical soup can. So the geometry formulas for perimeter, area, volume, surface area, and so on will come in handy. You should also know things like the Pythagorean Theorem, proportional shapes, and basic coordinate geometry, like the midpoint and distance formulas.










2	2
	υ,

What's the ratio of the area of triangle *BCD* to the area of triangle *ACE* in the figure for Problem 32?

34 In the following figure, what's the area of parallelogram *PQRS* in terms of *x* and *y*?



### Solutions for This Easy, Elementary Stuff

1 Solve:  $\frac{5}{0} = ?\frac{5}{0}$  is undefined! Don't mix this up with something like  $\frac{0}{8}$ , which equals zero. Here's a great way to think about this problem and fractions in general. Consider the following simple division or fraction problem:  $\frac{8}{2} = 4$ . Note the *multiplication* problem implicit here: 2 times 4 is 8. This multiplication idea is a great way to think about how fractions work. So in the current problem, you can consider  $\frac{5}{0} =$ \_\_\_\_, and use the multiplication idea: 0 times \_\_\_\_\_ equals 5. What works in the blank? Nothing, obviously, because 0 times anything is 0. The answer, therefore, is undefined.

Note that if you think about these two fractions as examples of slope  $\left(\frac{rise}{run}\right)$ ,  $\frac{5}{0}$  has a rise of 5 and a run of 0, which gives you a vertical line that has sort of an infinite steepness or slope (that's why it's undefined). Or just remember that it's impossible to drive up a vertical road, so it's impossible to come up with a slope for a vertical line. The fraction  $\frac{0}{8}$ , on the other

hand, has a rise of 0 and a run of 8, which gives you a horizontal line that has no steepness at all and thus has the perfectly ordinary slope of zero. Of course, it's also perfectly ordinary to drive on a horizontal road.

2 Solve: 
$$\frac{0}{10} = ?\frac{0}{10} = 0$$
. (See the solution to Problem 1 for more information.)

Does 
$$\frac{3a+b}{3a+c}$$
 equal  $\frac{a+b}{a+c}$ ? **No.** You can't cancel the 3s.



You can't cancel in a fraction unless there's an unbroken chain of multiplication running across the entire numerator and the entire denominator — like with  $\frac{4ab^2c(x+y)}{5apqr(x^2-y)}$  where

WARNING you can cancel the *as* (but only the *as*). (Note that the addition and subtraction inside the parentheses don't break the multiplication chain.) But, you may object, can't you cancel  $4x^2$ 

from the five terms in  $\frac{8x^3 - 12x^2y + 16x^5}{8x^2p - 4x^2q^2}$ , giving you  $\frac{2x - 3y + 4x^3}{2p - q^2}$ ? Yes you can, but that's because that fraction can be factored into  $\frac{4x^2(2x - 3y + 4x^3)}{4x^2(2p - q^2)}$ , resulting in a fraction where

there is an unbroken chain of multiplication across the entire numerator and the entire

denominator. Then, the  $4x^2$ s cancel.

- Does  $\frac{3a+b}{3a+c}$  equal  $\frac{b}{c}$ ? **No.** You can't cancel the 3as. (See the warning in Problem 3.) You can also just test this problem with numbers: Does  $\frac{3\cdot 4+5}{3\cdot 4+6} = \frac{5}{6}$ ? No, they're not equal, and thus the canceling doesn't work.
- Does  $\frac{4ab}{4ac}$  equal  $\frac{ab}{ac}$ ? **Yes.** You can cancel the 4s because the entire numerator and the entire denominator are connected with multiplication.

**6** Does 
$$\frac{4ab}{4ac}$$
 equal  $\frac{b}{c}$ ? **Yes.** You can cancel the 4*a*s.

- Rewrite  $x^{-3}$  without a negative power.  $\frac{1}{x^3}$ .
  - Does  $(abc)^4$  equal  $a^4b^4c^4$ ? **Yes.** Exponents do distribute over multiplication.
  - Does  $(a+b+c)^4$  equal  $a^4+b^4+c^4$ ? **No!** Exponents do *not* distribute over addition (or subtraction).



When you're working a problem and can't remember the algebra rule, try the problem with numbers instead of variables. Just replace the variables with simple, round numbers and work out the numerical problem. (Don't use 0, 1, or 2 because they have special properties that can mess up your test.) Whatever works for the numbers will work with variables, and whatever doesn't work with numbers won't work with variables. Watch what happens if you try this problem with numbers:

$$(3+4+6)^4 \stackrel{?}{=} 3^4 + 4^4 + 6^4$$
  
 $13^4 \stackrel{?}{=} 81 + 256 + 1,296$   
 $28,561 \neq 1,633$ 

10) Rewrite  $\sqrt[3]{\sqrt[4]{x}}$  with a single radical sign.  $\sqrt[12]{x}$ .

- 11) Does  $\sqrt{a^2 + b^2}$  equal a + b? **No!** The explanation is basically the same as for Problem 9. Consider this: If you turn the root into a power, you get  $\sqrt{a^2 + b^2} = (a^2 + b^2)^{1/2}$ . But because you *can't* distribute the power over addition,  $(a^2 + b^2)^{1/2} \neq (a^2)^{1/2} + (b^2)^{1/2}$ , or a + b, and thus  $\sqrt{a^2+b^2} \neq a+b$ .
- **12**) Rewrite  $\log_a b = c$  as an exponential equation.  $a^c = b$ .
- 13) Rewrite  $\log_c a \log_c b$  with a single log.  $\log_c \frac{a}{\kappa}$ .

(14) Rewrite  $\log 5 + \log 200$  with a single log and then solve.  $\log 5 + \log 200 = \log (5 \times 200) = \log 1,000 = 3.$ 



When you see "log" without a base number, the base is 10.

REMEMBER

(15) If  $5x^2 = 3x + 8$ , solve for x with the quadratic formula.  $x = \frac{8}{5}$  or -1.

Start by rearranging  $5x^2 = 3x + 8$  into  $5x^2 - 3x - 8 = 0$  because when solving a quadratic equation, you want just a zero on one side of the equation.

The quadratic formula tells you that  $x = \frac{-b \pm \sqrt{b^2 - 4ac}}{2a}$ . Plugging 5 into a, -3 into b, and -8 into c gives you  $x = \frac{-(-3) \pm \sqrt{(-3)^2 - 4(5)(-8)}}{2 \cdot 5} = \frac{3 \pm \sqrt{9 + 160}}{10} = \frac{3 \pm 13}{10} = \frac{16}{10}$  or  $\frac{-10}{10}$ , so  $x = \frac{8}{5}$  or -1.

(16) Solve: 
$$|3x+2| > 14$$
.  $x < -\frac{16}{3} \cup x > 4$ .

1. Turn the inequality into an equation:

|3x+2| = 14

2. Solve the absolute value equation.

3x + 2 = 14		3x + 2 = -14
3x = 12	or	3x = -16
x = 4		$x = -\frac{16}{10}$
		$x = -\frac{1}{3}$

#### 3. Place both solutions on a number line (see the following figure).

(You use hollow dots for > and <; if the problem had involved  $\geq$  or  $\leq$ , you would use solid dots.)



4. Test a number from each of the three regions on the line (left of the left dot, between the dots, and right of the right dot) in the original inequality.

For this problem you can use -10, 0, and 10.

$$3 \cdot (-10) + 2 | \stackrel{?}{>} 14 | -28 | \stackrel{?}{>} 14 | -28 | \stackrel{?}{>} 14 | 28 \stackrel{?}{>} 14$$

True, so you shade the left-most region.

$$3 \cdot (0) + 2 \Big|_{>14}^{?}$$

False, so you don't shade the middle region.

$$|3 \cdot (10) + 2| \stackrel{?}{>} 14$$
  
 $|32| \stackrel{?}{>} 14$   
 $32 \stackrel{?}{>} 14$   
 $32 \stackrel{?}{>} 14$ 

True, so you shade the region on the right. The following figure shows the result. x can be any number where the line is shaded. That's your final answer.



#### 5. You may also want to express the answer symbolically.

Because x can equal a number in the left region *or* a number in the right region, this is an *or* solution which means *union* ( $\bigcup$ ). When you want to include everything from both regions on the number line, you want the union of the two regions. So, the symbolic answer is

$$x < -\frac{16}{3} \quad \bigcup \quad x > 4$$

(You can write the above using the word "or" instead of the union symbol.) If only the middle region were shaded, you'd have an *and* or *intersection* problem ( $\cap$ ). Using the above number line points, for example, you would write the middle-region solution like this:

$$x > -\frac{16}{3} \quad \cap \quad x < 4$$

(You can use the word "and" instead of the intersection symbol.) Note that in this solution (whether you use "and" or the intersection symbol) the two inequalities overlap or intersect in the middle region. You can avoid the intersection issue by simply writing the solution as

$$-\frac{16}{3} < x < 4$$

REMEMBER

You say "to-may-to," I say "to-mah-to."

While we're on the subject of absolute value, don't forget that  $\sqrt{x^2} = |x| \cdot \sqrt{x^2}$  does not equal  $\pm x$ .

17) Solve:  $-3^2 - x^0 + \sqrt{0} - |-1| - 1^0 - 0^1 = ?$  The answer is -12.

Funny looking problem, eh? It's just meant to help you review a few basics. Take a look at the six terms:

Don't forget,  $-3^2 = -9$ . If you want to square a negative number, you have to put it in parentheses:  $(-3)^2 = 9$ . Next, anything to the zero power (including a variable) equals 1. That takes care of the second and fifth chunks of the problem. The square root of zero is just zero, of course, because zero squared equals zero. And you know that the absolute value of -1 is 1; you just have to be careful not to goof up with all those negative signs and subtraction signs. Finally, zero to any *positive* power equals zero. That does it:

$$-3^{2} - x^{0} + \sqrt{0} - |-1| - 1^{0} - 0^{1}$$
  
= -9 - 1 + 0 - 1 - 1 - 0  
= -12

### Simplify $\sqrt[3]{p^6q^{15}}$ . The answer is $p^2q^5$ .

Most people prefer working with power rules to working with root rules, so that's the way I solve the problem here. First, rewrite the root as a power:  $\sqrt[3]{p^6q^{15}} = (p^6q^{15})^{1/3}$ . Now, just distribute the power to the  $p^6$  and the  $q^6$ , and then use the power-to-a-power rule:

$$(p^{6}q^{15})^{1/3}$$

$$= (p^{6})^{1/3} (q^{15})^{1/3}$$

$$= p^{6(1/3)}q^{15(1/3)}$$

$$= p^{2}q^{5}$$

(19) Simplify  $\left(\frac{8}{27}\right)^{-4/3}$ . The answer is  $\frac{81}{16}$ .

I'll give you the longer version of the solution and then show you a shortcut. First, use the definition of a negative exponent to rewrite the problem as  $\frac{1}{\left(\frac{8}{27}\right)^{4/3}}$ . Next, change the power to a root:  $\frac{1}{\sqrt[3]{\frac{8}{27}}}$  (instead, you could first distribute the fraction power to the numerator and

 $\sqrt[3]{\frac{6}{27}}$ 

denominator). The rest shouldn't be too bad:  $\frac{1}{\sqrt[3]{\frac{8}{27}^4}} = \frac{1}{\left(\frac{\sqrt[3]{8}}{\sqrt[3]{27}}\right)^4} = \frac{1}{\left(\frac{2}{3}\right)^4} = \frac{1}{\left(\frac{16}{81}\right)} = \frac{81}{16}.$ 

The shortcut is to use the fact that when you have a fraction raised to a negative power, you can flip the fraction and make the power positive, like this  $\left(\frac{8}{27}\right)^{-4/3} = \left(\frac{27}{8}\right)^{4/3}$ . Then proceed as follows:  $\left(\frac{27}{8}\right)^{4/3} = \frac{27^{4/3}}{8^{4/3}} = \frac{\sqrt[3]{27}^4}{\sqrt[3]{8}^4} = \frac{3^4}{2^4} = \frac{81}{16}.$ 

(20) Factor  $-x^{10} + 16$  over the set of integers.  $(4 - x^5)(4 + x^5)$ .

To factor  $-x^{10} + 16$ , you use the oh-so-important  $a^2 - b^2$  rule.  $a^2 - b^2$  factors into (a - b)(a + b). Make sure you know this factoring rule (and the corresponding FOILing rule, which is the factoring rule in reverse). Whenever you see a binomial with a subtraction sign (in the current problem, you have to switch the two terms to see the subtraction sign), ask yourself whether you can rewrite the binomial as  $()^2 - ()^2$ , in other words, as something squared minus something else squared. If you can, then the first blank is your *a*, and the second blank is your *b*. The binomial in this problem can be rewritten as  $(4)^2 - (x^5)^2$ . Now just plug the 4 into the *a* and the  $x^5$  into the *b* in (a-b)(a+b), and you're done.

Fill in the two missing lengths for the sides of the triangle. a = 5 and  $b = 5\sqrt{3}$ . 21 This is a 30°-60°-90° triangle.

**22**) Fill in the two missing lengths for the sides of the triangle.

$$a = \frac{8}{\sqrt{3}} \text{ or } \frac{8\sqrt{3}}{3}$$
$$b = \frac{16}{\sqrt{3}} \text{ or } \frac{16\sqrt{3}}{3}$$

Another 30°-60°-90° triangle.

**23**) Fill in the two missing lengths for the sides of the triangle. a = 6 and  $b = 6\sqrt{2}$ .

Make sure you know your 45°-45°-90° triangle.

**24 a.** What's the total area of the pentagon?  $50 + \frac{25\sqrt{3}}{2}$ .

The square is  $\frac{10}{\sqrt{2}}$  by  $\frac{10}{\sqrt{2}}$  (because half a square is a 45°-45°-90° triangle), so the area is  $\frac{10}{\sqrt{2}} \cdot \frac{10}{\sqrt{2}} = \frac{100}{2} = 50$ . The equilateral triangle has a base of  $\frac{10}{\sqrt{2}}$ , or  $5\sqrt{2}$ , so its height is  $\frac{5\sqrt{6}}{2}$  (because half of an equilateral triangle is a 30°-60°-90° triangle). So the area of the triangle is  $\frac{1}{2} \left( 5\sqrt{2} \right) \left( \frac{5\sqrt{6}}{2} \right) = \frac{25\sqrt{12}}{4} = \frac{50\sqrt{3}}{4} = \frac{25\sqrt{3}}{2}$ . The total area is thus  $50 + \frac{25\sqrt{3}}{2}$ .

- **b.** What's the perimeter? **The answer is**  $25\sqrt{2}$ . The sides of the square are  $\frac{10}{\sqrt{2}}$ , or  $5\sqrt{2}$ , as are the sides of the equilateral triangle. The pentagon has five sides, so the perimeter is  $5 \cdot 5\sqrt{2}$ , or  $25\sqrt{2}$ .
- (25) Compute the area of the parallelogram. The answer is  $20\sqrt{2}$ .

The height of the parallelogram is  $\frac{4}{\sqrt{2}}$ , or  $2\sqrt{2}$ , because its height is one of the legs of a 45°-45°-90° triangle. The parallelogram's base is 10. So, because the area of a parallelogram equals base times height, the area is  $10 \cdot 2\sqrt{2}$ , or  $20\sqrt{2}$ .

- 26 What's the slope of  $\overline{PQ}$ ?  $\frac{d-b}{c-a}$ . Remember that  $slope = \frac{rise}{run} = \frac{y_2 y_1}{x_2 x_1}$ .
- How far is it from P to Q?  $\sqrt{(c-a)^2 + (d-b)^2}$ . Remember that  $distance = \sqrt{(x_2 x_1)^2 + (y_2 y_1)^2}$ .

What are the coordinates of the midpoint of  $\overline{PQ}$ ?  $\left(\frac{a+c}{2}, \frac{b+d}{2}\right)$ . The midpoint of a segment is given by the average of the two x coordinates and the average of the two y coordinates.

(29) What's the length of altitude of triangle ABC?  $2\sqrt{3}$ .

There are a few ways to solve this problem, all of which use your knowledge of  $30^{\circ}-60^{\circ}-90^{\circ}$  triangles. Here's a quick and easy way. Triangle *ABC* is a  $30^{\circ}-60^{\circ}-90^{\circ}$  triangle, and the short leg of a  $30^{\circ}-60^{\circ}-90^{\circ}$  triangle is half as long as its hypotenuse, so  $\overline{BC}$  is 4. Triangle *BCD* is another  $30^{\circ}-60^{\circ}-90^{\circ}$  triangle, so its short leg is half as long as its hypotenuse. That gives  $\overline{DC}$  a length of 2. Then, because  $\overline{BD}$  is the long leg of  $30^{\circ}-60^{\circ}-90^{\circ}$  triangle *BCD*, it's  $\sqrt{3}$  times its short leg. That gives you the answer of  $2\sqrt{3}$ , for altitude  $\overline{BD}$ .

**30**) What's the perimeter of triangle ABD?  $6 + 6\sqrt{3}$ .

Triangle *ABD* is yet another 30°-60°-90° triangle, so its hypotenuse is twice as long as its short leg,  $\overline{BD}$ . That gives you a length of  $4\sqrt{3}$  for  $\overline{AB}$ . Next,  $\overline{AD}$  is 8 – 2, or 6. The perimeter of triangle *ABD* is therefore  $6 + 2\sqrt{3} + 4\sqrt{3}$ , or  $6 + 6\sqrt{3}$ .

31) What's the area of quadrilateral PQRS?  $27 + 9\sqrt{3}$ .

Piece o' cake. Begin with triangle QRS, which you can see is a  $45^{\circ}-45^{\circ}-90^{\circ}$  triangle. The legs of a  $45^{\circ}-45^{\circ}-90^{\circ}$  triangle are equal, so  $\overline{QR}$  is 6, and the hypotenuse of a  $45^{\circ}-45^{\circ}-90^{\circ}$  triangle is  $\sqrt{2}$  times either leg, so  $\overline{QS}$  is  $6\sqrt{2}$ .

Now you see that the hypotenuse of triangle *TQS* is twice as long as its short leg,  $\overline{QT}$ , which tells you that triangle *TQS* is a 30°-60°-90° triangle. That makes  $\angle TQS$  60°, and you also get the length of  $\overline{TS}$ , which, since it's the long leg of 30°-60°-90° triangle *TQS*, has to be  $\sqrt{3}$  times as long as its short leg,  $\overline{QT}$ . So  $\overline{TS}$  is  $3\sqrt{6}$ .

Next, since  $\angle PQR$  is 150°, and angles *TQS* and *SQR* are 60° and 45°, respectively, you subtract to get 45° for  $\angle PQT$ . That makes triangle *PQT* a 45°-45°-90° triangle, and thus  $\overline{PT}$ , like  $\overline{QT}$ , is  $3\sqrt{2}$ .

Now you have everything you need to figure the area of the quadrilateral. The area of a right triangle equals half the product of its legs, so here's the final math:

$$Area_{Quad PQRS} = area_{aPQT} + area_{aTQS} + area_{aQRS}$$
  
=  $\frac{1}{2} (3\sqrt{2}) (3\sqrt{2}) + \frac{1}{2} (3\sqrt{6}) (3\sqrt{2}) + \frac{1}{2} (6) (6)$   
=  $9 + \frac{1}{2} (9\sqrt{12}) + 18$   
=  $9 + 9\sqrt{3} + 18$   
=  $27 + 9\sqrt{3}$ 

Make sure you know your 30°-60°-90° and 45°-45°-90° triangles!

32) What's the perimeter of triangle BCD?  $10\frac{1}{3}$ .

To do this problem and the next one, you first have to establish that the two triangles are similar (the same shape). Because segments  $\overline{BD}$  and  $\overline{AE}$  are parallel, angles *BDC* and *AED* are corresponding angles and are therefore congruent. And the two triangles share angle *C*. Thus, by the AA (angle-angle) theorem, triangles *BCD* and *ACE* are similar.

To get the length of  $\overline{BC}$ , you could use similar triangle proportions, but it's a little bit quicker to use the side-splitter theorem, which tells you that  $\frac{BC}{AB} = \frac{4}{8}$ . Since the ratio equals  $\frac{4}{8}$ , you can set  $\overline{BC}$  equal to 4x and  $\overline{AB}$  equal to 8x. They add up to 13, so you have 4x + 8x = 13, or  $x = \frac{13}{12}$ . Plugging that into 4x gives you  $\frac{13}{3}$  for the length of  $\overline{BC}$ .

Now all you need to finish is the length of  $\overline{BD}$ . Did you fall for the nasty trap in this problem? When you see the 4 and the 8 along the right side of triangle *ACE*, it's easy to make the mistake of thinking that  $\overline{BD}$  and  $\overline{AE}$  will be in the same 4-to-8 or 1-to-2 ratio and conclude that  $\overline{BD}$  therefore equals 3. But  $\overline{BD}$  and  $\overline{AE}$  are not in a 1-to-2 ratio. To get  $\overline{BD}$ , you have to use a similar triangle proportion like the following:  $\frac{\text{right side of } \Delta BCD}{\text{right side of } \Delta ACE} = \frac{\text{base of } \Delta BCD}{\text{base of } \Delta ACE}$ 

$$\frac{CD}{CE} = \frac{BD}{AE}$$
$$\frac{4}{12} = \frac{BD}{6}$$

Cross multiplication gives you a length of 2 for *BD*.

Adding up the three sides (4,  $\frac{13}{3}$ , and 2) gives you the perimeter. 33) What's the ratio of the area of triangle *BCD* to the area of triangle *ACE* in the figure for

Problem 32?  $\frac{1}{9}$  or 1:9.

If you know the appropriate theorem for this problem, the problem's a snap. If you don't know the theorem, the problem's very hard. You could also get tripped up if you thought you needed the areas of the two triangles (you don't), and you could be thrown off by the trap referred to in Problem 32.

All you need is the theorem that tells you that the ratio of the areas of similar figures is equal to the square of the ratio of any of their corresponding sides. For this problem, the theorem tells you that

$$\frac{Area_{ABCD}}{Area_{AACE}} = \left(\frac{CD}{CE}\right)^2 = \left(\frac{4}{12}\right)^2 = \left(\frac{1}{3}\right)^2 = \frac{1}{9}$$

(Note that you did not need to know the altitudes of the triangles or their areas in order to compute the ratio of their areas.)

In plain English, the idea is simply that if you take any 2-D shape and blow it up to, say, 4 times its height, its area will grow  $4^2$ , or 16 times. By the way, if you blow up a 3-D shape, say, 4 times its height, its volume will grow  $4^3$ , or 64 times.

What's the area of parallelogram PQRS?  $\frac{\sqrt{3}}{2}xy$ . 34)

When you see a 60° angle in a problem, one of the first things you should consider is the 30°-60°-90° triangle. Sure enough, that's the key to this problem.

All you need to do is to drop an altitude from Q straight down to base  $\overline{PS}$ , making a right angle with PS. Call the point where the altitude meets the base point T. Triangle PQT contains a 60° angle and a 90° angle, so it has to be a 30°-60°-90° triangle. The short leg of a

30°-60°-90° triangle is half as long as its hypotenuse, so  $\overline{PT}$  is half of  $\overline{PQ}$ , or  $\frac{1}{2}y$ . Then,

because the long leg of a 30°-60°-90° triangle is  $\sqrt{3}$  times as long as its short leg, altitude

$$\overline{QT}$$
 is  $\sqrt{3} \cdot \frac{1}{2} y = \frac{\sqrt{3}}{2} y$ .

Now that you have the altitude and the base of the parallelogram, you just plug them into the parallelogram area formula to get your answer:

 $Area_{parallelogram PORS} = base \cdot height$ 

$$=x\cdot\frac{\sqrt{3}}{2}y$$

- » Figuring out functions
- » Remembering Camp SohCahToa

# Chapter 2 Funky Functions and Tricky Trig

n Chapter 2, you continue your pre-calc warm-up that you began in Chapter 1. If algebra is the language calculus is written in, you might think of functions as the "sentences" of calculus. And they're as important to calculus as sentences are to writing. You can't do calculus without functions. Trig is important not because it's an essential element of calculus you could do a great deal of calculus without trig — but because many calculus problems happen to involve trigonometry.

### **Figuring Out Your Functions**

To make a long story short, a function is basically anything you can graph on your graphing calculator in "y =" or graphing mode. The line y = 3x - 2 is a function, as is the parabola  $y = 4x^2 - 3x + 6$ . On the other hand, the sideways parabola  $x = 5y^2 + 4y - 10$  isn't a function because there's no way to write it as y = something (unless you write  $y = \pm something$ , which doesn't count).



You can determine whether or not the graph of a curve is a function with the *vertical line test*. If there's no place on the graph where you could draw a vertical line that touches the curve more than once, then it *is* a function. And if you can draw a vertical line anywhere on the graph that touches the curve more than once, then it is *not* a function.

As you know, you can rewrite the above functions using f(x) or g(x) instead of y. This changes nothing; using something like f(x) is just a convenient notation. Here's a sampling of calculus functions:

$$g'(x) = 3x^{5} - 20x^{3}$$
$$f'(x) = \lim_{h \to 0} \frac{\sqrt{x+h} - \sqrt{x}}{h}$$
$$A_{f}(x) = \int_{2}^{x} 10 dt$$

Virtually every single calculus problem involves functions in one way or another. So should you review some function basics? You betcha.



Q.

If  $f(x) = 3x^2 - 4x + 8$ , what does f(a+b) equal?

**A.** 
$$3a^2 + 6ab + 3b^2 - 4a - 4b + 8$$
.

$$f(x) = 3x^{2} - 4x + 8$$
  

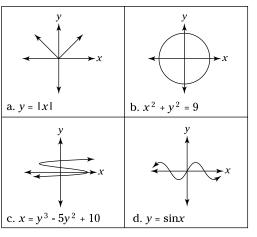
$$f(a+b) = 3(a+b)^{2} - 4(a+b) + 8$$
  

$$= 3(a^{2} + 2ab + b^{2}) - 4a - 4b + 8$$
  

$$= 3a^{2} + 6ab + 3b^{2} - 4a - 4b + 8$$

- **Q.** For the line g(x) = 5 4x, what's the slope and what's the *y* intercept?
- **A.** The slope is -4 and the *y* intercept is 5. Does y = mx + b ring a bell? It better!

Which of the four relations shown in the figure represent functions and why? (A relation, by the way, is any collection of points on the *x*-*y* coordinate system.)



<sup>©</sup> John Wiley & Sons, Inc.

If the slope of line *l* is 3,

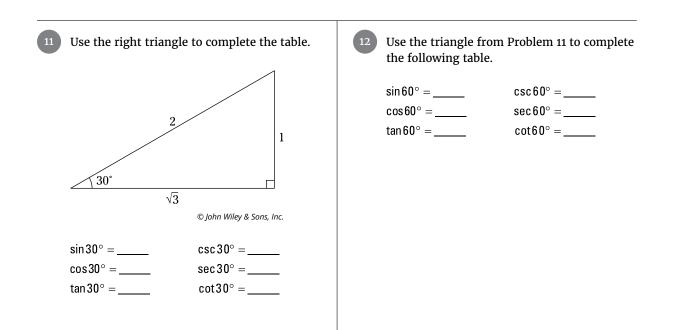
- **a.** What's the slope of a line parallel to *l*?
- **b.** What's the slope of a line perpendicular to *l*?

Sketch a graph of  $f(x) = e^x$ . Sketch a graph of  $g(x) = \ln x$ . 6 The following figure shows the graph of The figure shows the graph of  $p(x) = 2^x$ . f(x). Sketch the inverse of f,  $f^{-1}(x)$ . Sketch the following transformation of *p*:  $q(x) = 2^{x+3} + 5 \cdot$ y f(x)(3,8) 8 7 6 **≻** x 5 4 3  $y = 2^{x}$ 2 (1,2)(0,1)x -8 -7 -6 -5 -4 -3 -2 -1 © John Wiley & Sons, Inc.  $1 \ 2 \ 3 \ 4 \ 5 \ 6 \ 7 \ 8$ © John Wiley & Sons, Inc.

7 <b>a.</b> What's the domain of $g(x) = \sqrt{4-x}$ ? <b>b.</b> What's the range of <i>g</i> ?	8 What's the domain of $f(x) = \frac{1}{x\sqrt{x+5}}$ ?
9 What's the inverse of $f(x) = \sqrt{4x+5}$ ?	10 For the function $f(x) = x^2$ , what's $f(a+b) - f(a-b)$ ?

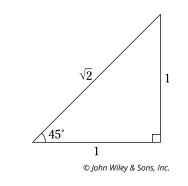
## **Trigonometric Calisthenics**

Believe it or not, trigonometry is a very practical, real-world branch of mathematics, because it involves the measurement of lengths and angles. Surveyors use it when surveying property, making topographical maps, and so on. The ancient Greeks and Alexandrians, among others, knew not only simple SohCahToa stuff, but a lot of sophisticated trig as well. They used it for building, navigation, and astronomy. Trigonometry comes up a lot in the study of calculus, so if you snoozed through high school trig, WAKE UP! and review the following problems. (If you want to delve further into trig and functions, check out *Calculus For Dummies*, 2nd Edition, also written by me and published by Wiley.)



13

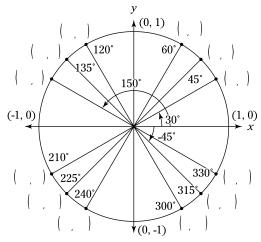
Use the following triangle to complete the following table.



$\sin 45^\circ =$	$\csc 45^\circ =$
$\cos 45^\circ =$	$\sec 45^\circ =$
$\tan 45^\circ =$	$\cot 45^\circ =$

14

Using your results from Problems 11, 12, and 13, fill in the coordinates for the points on the unit circle.



© John Wiley & Sons, Inc.

15 Complete the following table using your results from Problem 14.

tan 120 ° =	$csc180^{\circ} =$
csc150 $^{\circ}$ =	cot 300 $^\circ$ =
cot 270 ° =	sec 225 ° =

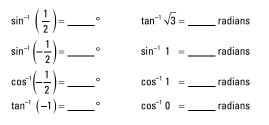
16 Convert the following angle measures from degrees to radians or vice versa.

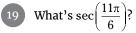
150 ° = \_\_\_\_\_ radians
$$\frac{4\pi}{3} = \____ °$$
225 ° = \_\_\_\_\_ radians $\frac{7\pi}{4} = \____ °$ 300 ° = \_\_\_\_\_ radians $\frac{5\pi}{2} = \___ °$  $-60° = \____ radians$  $-\frac{7\pi}{6} = \___ °$ 



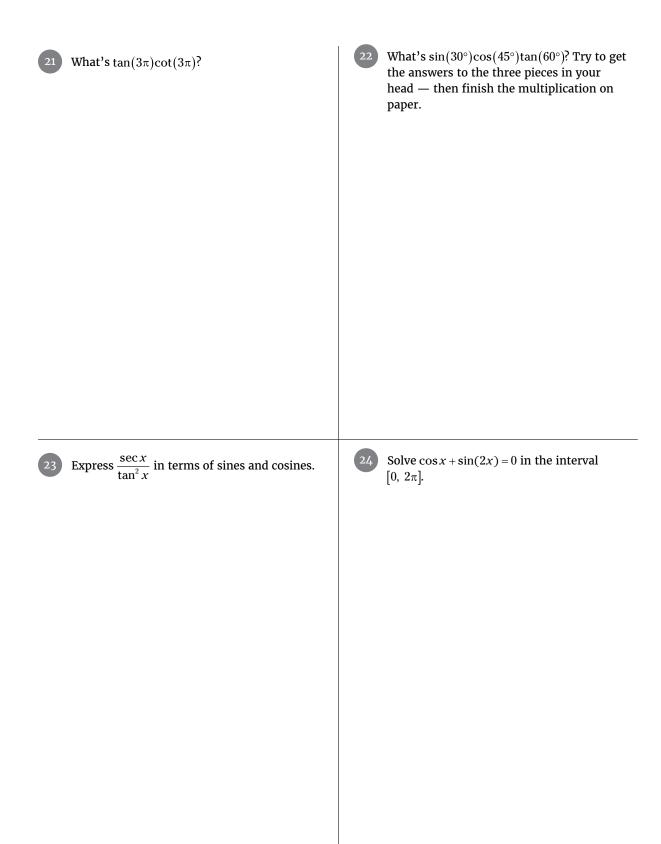
Sketch  $y = \sin x$  and  $y = \cos x$ .

18 Using your answers from Problem 14, complete the following table of inverse trig functions.









### Solutions to Functions and Trigonometry

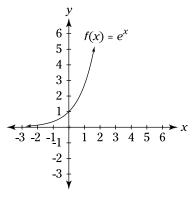
1 ) Which of the four relations in the figure represent functions and why? A and D.

The circle and the *S*-shaped curve are *not* functions because they fail the vertical line test: You *can* draw a vertical line somewhere on their graphs that touches the curve more than once. These two curves also fail the algebraic test: A curve is a function if for each input value (x) there is at most one output value (y). The circle and the *S*-shaped curve have some x's that correspond to more than one y, so they are not functions. Note that the reverse is *not* true: You *can* have a function where there are two or more input values (x's) for a single output value (y).

- 2) If the slope of line *l* is 3,
  - a. What's the slope of a line parallel to *l*? The answer is 3.

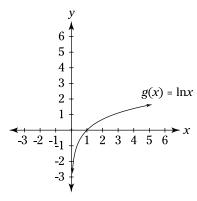
**b.** What's the slope of a line perpendicular to *l*? The answer is  $-\frac{1}{3}$ , the opposite reciprocal of 3.

3 ) Sketch a graph of  $f(x) = e^x$ .



© John Wiley & Sons, Inc.

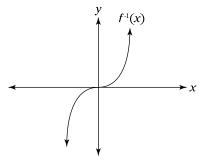
**4** ) Sketch a graph of  $g(x) = \ln x$ .



© John Wiley & Sons, Inc.

5 ) The figure in the question shows the graph of f(x). Sketch the inverse of  $f, f^{-1}(x)$ .

You obtain  $f^{-1}(x)$  by reflecting f(x) over the line y = x. See the following figure.

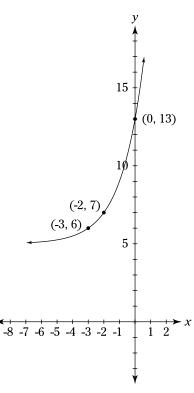


© John Wiley & Sons, Inc.

6 The figure in the question shows the graph of  $p(x) = 2^x$ . Sketch the transformation of p,  $q(x) = 2^{x+3} + 5$ .

You obtain q(x) from p(x) by taking p(x) and sliding it 3 to the *left* and 5 up. See the following figure. Note that q(x) contains "*x* plus 3," but the horizontal transformation is 3 to the *left* — the opposite of what you'd expect. The "+5" in q(x) tells you to go up 5.

Horizontal transformations always work opposite the way you'd expect. Vertical transformations, on the other hand, go the normal way — up for plus and down for minus.



**a.** What's the domain of  $g(x) = \sqrt{4-x}$ ?  $x \le 4$ .

You can't take the square root of a negative (not for calculus, anyway, which deals with real numbers) so. . .

 $4 - x \ge 0$  $4 \ge x$ 

That's all there is to it. Don't forget, there's nothing wrong with the square root of zero, which equals zero. So 4 *is* in the domain of *g*.

**b.** What's the range of g?  $g(x) \ge 0$ .

Range questions are usually a bit harder than domain questions. With domain questions, you just have to figure out what *x* cannot be, and the domain is everything else. With range questions, there's no method quite that straightforward.

To tackle a range question, you can experiment with different input values and see what happens with the output. And, of course, you can graph the function to actually see the range, though that won't always give you the precise answer. Sometimes, like in Problem 8, you can't get the precise answer without doing some calculus.

You can solve the current problem easily by just looking at the graph of the function. But it'll also come in handy to familiarize yourself with the following approach.

You can answer the current range question if you know what the graph of  $y = \sqrt{x}$  looks like. If you don't remember the graph, you should graph it now on your calculator. You'll see the top half of a sideways parabola that begins at (0, 0) and goes up and to the right forever. Because it begins at a height of zero and goes up forever, the range is  $y \ge 0$ .

The current function,  $g(x) = \sqrt{4-x}$ , is a transformation of the parent function,  $y = \sqrt{x}$ . There are two transformations: the 4 and the minus sign, which is the same as multiplying x by -1. Because both transformations occur "inside" the function and change the *input* of the function, they are both *horizontal* transformations. (To transform the parent function,  $y = \sqrt{x}$ , into  $g(x) = \sqrt{4-x}$ , you'd first slide it 4 to the *left* and then flip it over the *y* axis.) Horizontal transformations change the domain but have no impact on the range, so the range of  $g(x) = \sqrt{4-x}$  is the same as the range of  $y = \sqrt{x}$ , namely,  $y \ge 0$ .

8) What's the domain of 
$$f(x) = \frac{1}{x\sqrt{x+5}}$$
?  $(-5, 0) \cup (0, \infty)$  or  $x > -5, x \neq 0$ .

Just ask yourself what x is not allowed to be. x can't equal zero because that would make the denominator zero. And x can't equal -5 because that would give you the square root of zero, which is zero, so, again, the denominator would equal zero. That takes care of the zero denominator issue. Then there's the issue of no negatives under the square root. So x can't be less than -5. That does it. The domain is everything else — everything except what we just excluded.

9 What's the inverse of 
$$f(x) = \sqrt{4x+5}$$
?  $f^{-1}(x) = \frac{x^2-5}{4}$   $(x \ge x)$ 

First, replace f(x) with y and then switch the x and y:

$$y = \sqrt{4x + 5}$$
$$x = \sqrt{4y + 5}$$

0).

Now just solve for *y*:

$$x = \sqrt{4y+5}$$
$$x^{2} = 4y+5$$
$$x^{2}-5 = 4y$$
$$\frac{x^{2}-5}{4} = y$$

That's it for the math, but one issue remains. The domain of a function equals the range of its inverse, and the range of a function equals the domain of its inverse. The range of f is  $[0, \infty)$ , so that must become the domain of its inverse. So you have to restrict the domain of  $f^{-1}$  to  $[0, \infty)$ . That does it.

**10**) For the function 
$$f(x) = x^2$$
, what's  $f(a+b) - f(a-b)$ ? **4ab.**

f(a+b) tells you to plug a + b into the f function,  $x^2$ . Thus,

$$f(a+b) = (a+b)^{2} = (a+b)(a+b) = a^{2}+2ab+b^{2}$$

(If you thought  $(a+b)^2$  was  $a^2 + b^2$ , go directly to jail and do not collect \$200!) And  $f(a-b) = (a-b)^2 = (a-b)(a-b) = a^2 - 2ab + b^2$ . Finally,  $f(a+b) - f(a-b) = (a^2 + 2ab + b^2) - (a^2 - 2ab + b^2)$  $= a^2 + 2ab + b^2 - a^2 + 2ab - b^2$ = 4ab

<sup>11</sup>) Use the right triangle to complete the following table.

$$\sin 30^{\circ} = \frac{1}{2} \qquad \qquad \csc 30^{\circ} = 2$$
$$\cos 30^{\circ} = \frac{\sqrt{3}}{2} \qquad \qquad \sec 30^{\circ} = \frac{2\sqrt{3}}{3}$$
$$\tan 30^{\circ} = \frac{\sqrt{3}}{3} \qquad \qquad \cot 30^{\circ} = \sqrt{3}$$

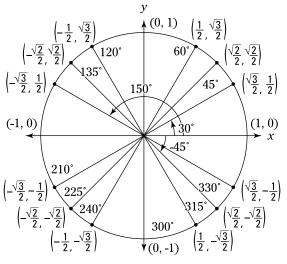
(12) Use the triangle from Problem 11 to complete the following table.

$$\sin 60^{\circ} = \frac{\sqrt{3}}{2} \qquad \qquad \csc 60^{\circ} = \frac{2\sqrt{3}}{3}$$
$$\cos 60^{\circ} = \frac{1}{2} \qquad \qquad \sec 60^{\circ} = 2$$
$$\tan 60^{\circ} = \sqrt{3} \qquad \qquad \cot 60^{\circ} = \frac{\sqrt{3}}{3}$$

(13) Use the triangle to complete the following table.

$$\sin 45^{\circ} = \frac{\sqrt{2}}{2} \qquad \qquad \csc 45^{\circ} = \sqrt{2}$$
$$\cos 45^{\circ} = \frac{\sqrt{2}}{2} \qquad \qquad \sec 45^{\circ} = \sqrt{2}$$
$$\tan 45^{\circ} = 1 \qquad \qquad \cot 45^{\circ} = 1$$

Using your results from Problems 11, 12, and 13, fill in the coordinates for the points on the unit circle.



© John Wiley & Sons, Inc.

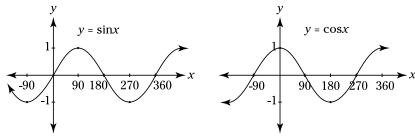
(15) Complete the following table using your results from Problem 14.

$\tan 120^\circ = -\sqrt{3}$	$\csc 180^\circ = undefined$
$\csc 150^\circ = 2$	$\cot 300^\circ = -\frac{\sqrt{3}}{3}$
$\cot 270^\circ = 0$	$\sec 225^\circ = -\sqrt{2}$

<sup>16</sup>) Convert the following angle measures from degrees to radians or vice versa.

$$150^{\circ} = \frac{5\pi}{6}$$
 radians $\frac{4\pi}{3} = 240^{\circ}$  $225^{\circ} = \frac{5\pi}{4}$  radians $\frac{7\pi}{4} = 315^{\circ}$  $300^{\circ} = \frac{5\pi}{3}$  radians $\frac{5\pi}{2} = 450^{\circ}$  (coterminal with 90°) $-60^{\circ} = -\frac{\pi}{3}$  radians $-\frac{7\pi}{6} = -210^{\circ}$  (coterminal with 150°)

**17**) Sketch  $y = \sin x$  and  $y = \cos x$ .



© John Wiley & Sons, Inc.

18

Using your answers from Problem 14, complete the following table of inverse trigonometric functions.

$$\sin^{-1}\left(\frac{1}{2}\right) = 30^{\circ} \qquad \tan^{-1}\sqrt{3} = \frac{\pi}{3} \text{ radians}$$
$$\sin^{-1}\left(-\frac{1}{2}\right) = -30^{\circ} \qquad \sin^{-1}1 = \frac{\pi}{2} \text{ radians}$$
$$\cos^{-1}\left(-\frac{1}{2}\right) = 120^{\circ} \qquad \cos^{-1}1 = 0 \text{ radians}$$
$$\tan^{-1}(-1) = -45^{\circ} \qquad \cos^{-1}0 = \frac{\pi}{2} \text{ radians}$$



Don't forget — inverse sine and inverse tangent answers have to be between  $-90^{\circ}$  and  $90^{\circ}$ (or  $-\frac{\pi}{2}$  and  $\frac{\pi}{2}$  radians) inclusive. And inverse cosine answers must be between 0° and 180° (or 0 and  $\pi$  radians) inclusive.

(19) What's 
$$\sec\left(\frac{11\pi}{6}\right)?\frac{2\sqrt{3}}{3}$$

Of course, you can just look at the unit circle to get your answer. Secant is the reciprocal of cosine. The unit circle tells you that  $\cos\left(\frac{11\pi}{6}\right)$  (or 330 degrees) is  $\frac{\sqrt{3}}{2}$ . Flip that upside down for your answer:  $\frac{2}{\sqrt{2}}$ , or  $\frac{2\sqrt{3}}{2}$ .

But if you're ambitious and want to try this one in your head, you first notice that 330 degrees doesn't end in a 5, so you have a  $30^{\circ}-60^{\circ}-90^{\circ}$  triangle, not a  $45^{\circ}-45^{\circ}-90^{\circ}$  triangle. Then you just picture where 330 degrees is - it's in the 4th quadrant close to 360 degrees (the x axis). So your  $30^{\circ}$ - $60^{\circ}$ - $90^{\circ}$  triangle has to be wide and short, which has a big x coordinate,  $\frac{\sqrt{3}}{2}$ , and a small y coordinate,  $-\frac{1}{2}$ . Because secant is the reciprocal of cosine, you care about the x coordinate,  $\frac{\sqrt{3}}{2}$ . Flip it upside down for your answer.

20 What's  $\csc\left(\frac{4\pi}{3}\right)?-\frac{2\sqrt{3}}{3}$ .

The unit circle gives you your answer. Cosecant is the reciprocal of sine. The unit circle tells you that  $\sin\left(\frac{4\pi}{3}\right)$  (or 240 degrees) is  $-\frac{\sqrt{3}}{2}$ . Flip that upside down for your answer:  $-\frac{2}{\sqrt{3}}$ , or  $-\frac{2\sqrt{3}}{3}$ .

To do this one in your head, you first notice that 240 degrees doesn't end in a 5, so you have a  $30^{\circ}$ - $60^{\circ}$ - $90^{\circ}$  triangle, not a  $45^{\circ}$ - $45^{\circ}$ - $90^{\circ}$  triangle. Then you just picture where 240 degrees is — it's in the 3rd quadrant close to 270 degrees (the y axis). So your  $30^{\circ}$ - $60^{\circ}$ - $90^{\circ}$  triangle has to be narrow and tall, which has a small x coordinate,  $-\frac{1}{2}$ , and a big y coordinate,  $-\frac{\sqrt{3}}{2}$ (note that in this context, when I talk about a big or small coordinate, I'm ignoring the positive/negative issue). Because cosecant is the reciprocal of sine, you care about the y coordinate,  $-\frac{\sqrt{3}}{2}$ . Flip it upside down for your answer.

#### ) What's $tan(3\pi)cot(3\pi)$ ? **Undefined.**

This problem is a bit tricky because there's a catch (actually two catches). But other than that, it's actually short and simple. An angle of  $3\pi$  radians is the same as  $\pi$  radians, so you just use the coordinates from the unit circle at  $\pi$  radians or 180 degrees — namely, (-1, 0).

Tangent equals  $\frac{\sin}{\cos}$ , or  $\frac{y}{x}$ , so  $\tan(3\pi) = \frac{0}{-1} = 0$ . Cotangent is the reciprocal of tangent, so  $\cot(3\pi) = \frac{-1}{0}$ , which is undefined. (Don't forget, you can't divide by zero!) Thus, your answer

for  $tan(3\pi)cot(3\pi)$  is zero times undefined, which is undefined.

Here are the two catches: First, you might think that zero times undefined is zero because zero times anything is zero. But it doesn't work that way. If any piece of a problem is undefined, the answer is undefined. The second catch is that you could mistakenly conclude that since tangent and cotangent are reciprocals, their product would be 1. That is generally true of reciprocals, but not here because, again, one of them is undefined. The two values you get here, zero and undefined, are sort of, but not technically, reciprocals. So you can't multiply them to get 1. No matter how you look at it, the answer is undefined.

22) What's  $\sin(30^\circ)\cos(45^\circ)\tan(60^\circ)?\frac{\sqrt{6}}{4}$ .

You should be able to picture in your head that the coordinates on the unit circle at 30, 45,

and 60 degrees are 
$$\left(\frac{\sqrt{3}}{2}, \frac{1}{2}\right), \left(\frac{\sqrt{2}}{2}, \frac{\sqrt{2}}{2}\right), \text{ and } \left(\frac{1}{2}, \frac{\sqrt{3}}{2}\right), \text{ respectively. So, } \sin(30^\circ) = \frac{1}{2} \text{ and}$$

 $\cos(45^\circ) = \frac{y}{2}$ . For the tangent piece of the problem, here's a tip. Tangent equals  $\frac{y}{x}$ , but when doing tangent problems on the unit circle, you don't have to bother dividing the *y* fraction by the *x* fraction. The denominators of these fractions always cancel, so you only have to put the *y* numerator over the *x* numerator, thus:  $\tan(60^\circ) = \frac{\sqrt{3}}{1}$ .

Multiply these three parts for your final answer:

$$\sin(30^\circ)\cos(45^\circ)\tan(60^\circ) = \frac{1}{2} \cdot \frac{\sqrt{2}}{2} \cdot \frac{\sqrt{3}}{1} = \frac{\sqrt{6}}{4}$$
23) Express  $\frac{\sec x}{\tan^2 x}$  in terms of sines and cosines.  $\frac{\cos x}{\sin^2 x}$ .  
 $\frac{\sec x}{\tan^2 x} = \frac{\frac{1}{\cos x}}{\frac{\sin^2 x}{\cos^2 x}} = \frac{1}{\cos x} \cdot \frac{\cos^2 x}{\sin^2 x} = \frac{\cos^2 x}{\cos x \cdot \sin^2 x}$ 

Now, just cancel one of the cosines, and you're done.

24 Solve  $\cos x + \sin(2x) = 0$  in the interval  $[0, 2\pi]$ .  $\frac{\pi}{2}$ ,  $\frac{\pi}{6}$ ,  $\frac{3\pi}{2}$ , and  $\frac{11\pi}{6}$ .

It's generally difficult to deal with a trig equation with two different arguments (the *x* and the 2*x*), so you should try to do something to get rid of the 2*x*. The trig identity, sin(2x) = 2 sin x cos x, is the ticket. Make the substitution:

 $\cos x + \sin(2x) = 0$  $\cos x + 2\sin x \cos x = 0$ 

Now factor by pulling out the GCF; then use the zero product property:

 $\cos x (1 + \sin x) = 0$   $\cos x = 0 \quad \text{or} \quad 1 + 2\sin x = 0$   $2\sin x = -1$  $\sin x = -\frac{1}{2}$ 

If you know the unit circle well (you should!), you know that cosine equals zero at  $\frac{\pi}{2}$  and  $\frac{3\pi}{2}$  and that sine equals  $-\frac{1}{2}$  at  $\frac{7\pi}{6}$  and  $\frac{11\pi}{6}$ . That's a wrap.

# Limits and Continuity

#### IN THIS PART . . .

Learn the lingo of limits and continuity.

Encounter discontinuity.

Solve limit problems in a variety of ways.

- » The mathematical mumbo jumbo of limits and continuity
- » When limits exist and don't exist
- » Discontinuity . . . or graphus interruptus

## Chapter **3** A Graph Is Worth a Thousand Words: Limits and Continuity

ou can use ordinary algebra and geometry when the things in a math problem *aren't* changing (sort of) and when lines are *straight*. But you need calculus when things *are* changing (these changing things are often represented as *curves*). For example, you need calculus to analyze something like the motion of the space shuttle during the beginning of its flight because its acceleration is changing every split second.

Ordinary algebra and geometry fall short for such things because the algebra or geometry formula that works one moment no longer works a millionth of a second later. Calculus, on the other hand, chops up these constantly changing things — like the motion of the space shuttle — into such tiny bits (actually infinitely small bits) that within each bit, things don't change. Then you *can* use ordinary algebra and geometry.

*Limits* are the "magical" trick or tool that does this chopping up of something into infinitely small bits. It's the mathematics of limits that makes calculus work. Limits are so essential to calculus that the two bedrock ideas of calculus — the formal definitions of the derivative and the definite integral — both involve limits.

If — when your parents asked you, "What do you want to be when you grow up?" — you responded, "Why, a mathematician, of course," then you may want to spend a great deal of time studying the deep and rich subtleties of *continuity*. For the rest of you, the concept of

continuity is a total no-brainer. If you can draw a graph without lifting your pen or pencil from the page, the graph is *continuous*. If you can't — because there's a break in the graph — then the graph is not continuous. That's all there is to it. By the way, there are some subtle and technical connections between limits and continuity (which I don't want to get into), and that's why they're in the same chapter. But, be honest now, did you buy this book because you were dying to learn about mathematical subtleties and technicalities?

## **Digesting the Definitions: Limit and Continuity**

This short section covers a couple formal definitions and a couple other things you need to know about limits and continuity. Here's the formal, three-part definition of a limit:

For a function f(x) and a real number a,  $\lim f(x)$  exists if and only if

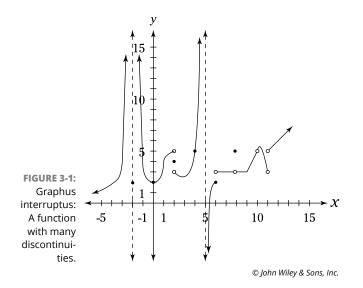
- 1.  $\lim f(x)$  exists. In other words, there must be a limit from the left.
- 2.  $\lim f(x)$  exists. There must be a limit from the right.
- 3.  $\lim_{x \to \infty} f(x) = \lim_{x \to \infty} f(x)$  The limit from the left must equal the limit from the right.

(Note that this definition does not apply to limits as x approaches infinity or negative infinity.)

And here's the definition of continuity: A function f(x) is continuous at a point *a* if three conditions are satisfied:

- 1. f(a) is defined.
- 2.  $\lim f(x)$  exists.
- 3.  $f(a) = \lim_{x \to a} f(x).$

Using these definitions and Figure 3-1, answer Problems 1 through 4.

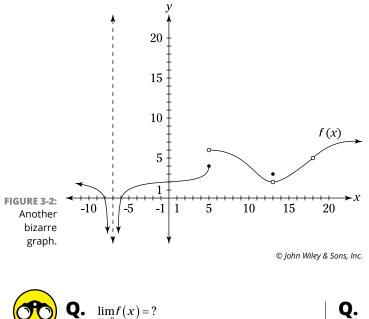


1	At which of the following x values are all three requirements for the existence of a limit satisfied, and what is the limit at those x values? $x = -2$ , 0, 2, 4, 5, 6, 8, 10, and 11.	2	For the x values at which all three limit requirements are not met, state which of the three requirements are not satisfied. If one or both one-sided limits exist at any of these x values, give the value of the one-sided limit.
3	At which of the x values are all three require- ments for continuity satisfied?	4	For the rest of the x values, state which of the three continuity requirements are not satisfied.

## Taking a Closer Look: Limit and Continuity Graphs


In this section, you get more practice at solving limit and continuity problems visually. Then in Chapter 4, you solve limit problems numerically (with your calculator) and symbolically (with algebra).

Use Figure 3-2 to answer Problems 5 through 10.

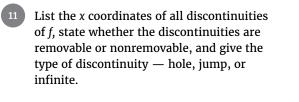


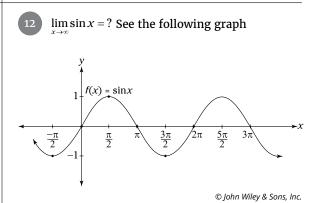


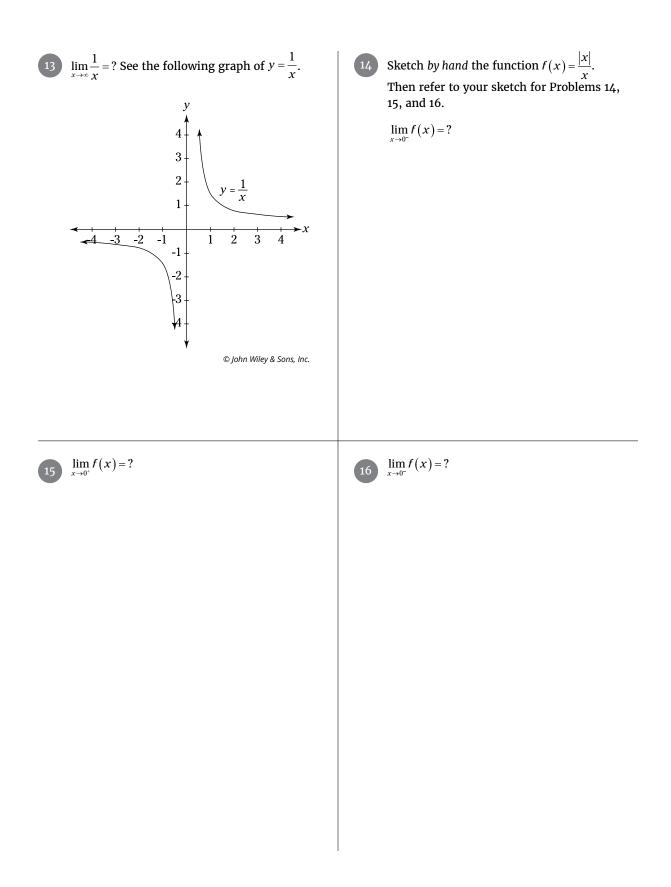
- $\lim_{x\to 0} f(x) = 2.$  Because f(0) = 2 and because f is continuous there, the limit must equal the function value. Whenever a function passes through a point and there's no discontinuity at that point, the limit equals the function value.
- $\lim_{x\to 13} f(x) = ?$
- **A.**  $\lim_{x \to 13} f(x) = 2$  because there's a hole at (13, 2). The limit at a hole is the height of the hole.











## **Solutions for Limits and Continuity**

1 At which of the following x values are all three requirements for the existence of a limit satisfied, and what is the limit at those x values? x = -2, 0, 2, 4, 5, 6, 8, 10, and 11.

At 0, the limit is 2.

At 4, the limit is 5.

At 8, the limit is 3.

At 10, the limit is 5.



To make a long story short, a limit exists at a particular x value of a curve when the curve is *heading toward* some particular y value and keeps *heading toward* that y value as you continue to zoom in on the curve at the x value. The curve must head toward that y value (that height) as you move along the curve both from the right and from the left (unless the limit is one where x approaches infinity). I emphasize *heading toward* because what happens precisely at the given x value isn't relevant to this limit inquiry. That's why there is a limit at a hole like the ones at x = 8 and x = 10.

For the rest of the *x* values, state which of the three limit requirements are not satisfied. If one or both one-sided limits exist at any of these *x* values, give the value of the one-sided limit.

At -2 and 5, all three conditions fail.

At 2, 6, and 11, only the third requirement is not satisfied.

At 2, the limit from the left equals 5 and the limit from the right equals 3.

At 6, the limit from the left is 2 and the limit from the right is 3.

Finally, at 11, the limit from the left equals 3 and the limit from the right equals 5.

B) At which of the x values are all three requirements for continuity satisfied?

**The function in Figure 3-1 is continuous at 0 and 4.** The common-sense way of thinking about continuity is that a curve is continuous wherever you can draw the curve without taking your pen off the paper. It should be obvious that that's true at 0 and 4, but not at any of the other listed x values.

4 ) For the rest of the x values, state which of the three continuity requirements are not satisfied.

**All listed** *x* **values other than 0 and 4 are points of discontinuity.** *A discontinuity* is just a highfalutin calculus way of saying a gap. If you'd have to take your pen off the paper at some point when drawing a curve, then the curve has a discontinuity there.

At 5 and 11, all three conditions fail.

At -2, 2, and 6, continuity requirements 2 and 3 are not satisfied.

At 10, requirements 1 and 3 are not satisfied.

At 8, requirement 3 is not satisfied.

 $\lim_{x \to -7} f(x)$  does not exist (DNE) because there's a vertical asymptote at -7. Or, because f(x) approaches  $-\infty$  both from the left and from the right, you could say the limit equals  $-\infty$ .

) a. f(5) = 4, the height of the solid dot at x = 5.

b. f(18) is undefined because f has no y value corresponding to the x value of 18.

After reviewing the following solutions to Problems 7 through 10, reflect on how the answers to those problems compare to the answers to Problem 6.

- 7)  $\lim_{x\to 5} f(x)$  does not exist because the limit from the left does not equal the limit from the right. Or you could say that the limit DNE because there's a jump discontinuity at x = 5.
- 8  $\lim_{x\to 18} f(x) = 5$  because, like the second example problem, the limit at a hole is the height of the hole. The fact that f(18) is undefined is irrelevant to this limit question.
- 9 )  $\lim_{x \to \infty} f(x) = 4$  because f(5) = 4 and f is continuous from the left at (5, 4).
- 10 lim f(x) = 6. This question is just like Problem 9 except that there's a hollow dot instead of a solid one when you arrive at the gap. But the hollow dot at (5, 6) is irrelevant to the limit question just as in Problem 8 where the hole was irrelevant.
- 11) List the x coordinates of all discontinuities of f, state whether the discontinuities are removable or nonremovable, and give the type of discontinuity hole, jump, or infinite.

#### At x = -7, the vertical asymptote, there is a nonremovable, infinite discontinuity.

#### At x = 5, there's a nonremovable, jump discontinuity.

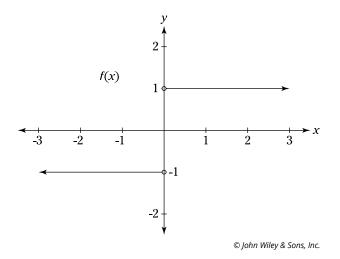
At x = 13 and x = 18, there are holes which are removable discontinuities. Though infinitely small, these are nevertheless discontinuities. They're "removable" discontinuities because you can "fix" the function by plugging the holes.

12  $\lim_{x\to\infty} \sin x$  does not exist. There's no limit as x approaches infinity because the curve oscillates — it never settles down to one precise y value. (The three-part definition of a limit does not apply to limits at infinity.)

 $\lim_{x \to \infty} \frac{\mathbf{1}}{x} = \mathbf{0}.$  In contrast to sin *x*, this function does home in on a single value; as you go out farther and farther to the right, the function gets closer and closer to zero, so that's the limit.

### $\underbrace{\mathbf{14}}_{\mathbf{x}\to\mathbf{0}^{-}}\mathbf{f}(\mathbf{x})=-\mathbf{1}\cdot$

Of course, you can graph f with your graphing calculator, but it's a good idea to graph functions by hand now and then. It helps you understand *why* the function looks the way it does. All you need to do to sketch this one by hand is to plug a few negative and positive numbers into x. You'll soon see that whenever the input is negative, the output is -1, and whenever the input is positive, the output is 1. And you need the hollow dots on the y axis at -1 and 1 because f(0) is undefined. Your sketch should look something like the following figure.



For the one-sided limit,  $\lim_{x\to 0} f(x)$ , nothing to the right of 0 is relevant. And, as with all limit problems, what actually happens to the function (namely, whether it exists and, if it exists, what it equals) when x gets to the limit number doesn't affect the limit answer. All that matters is what's happening to the function as x gets closer and closer to the limit number. As x gets closer and closer to zero from the left, y is staying precisely at -1, so that's the limit.

- 15)  $\lim_{x\to 0^+} f(x) = 1$ . See the solution to Problem 14. The limit in this problem works exactly the same way.
- (16)  $\lim_{x\to 0^+} f(x)$  does not exist. As you see in the solutions to Problems 14 and 15,  $\lim_{x\to 0^+} f(x) \neq \lim_{x\to 0^+} f(x)$ , and, therefore, the ordinary, two-sided limit does not exist.

- » Algebra, schmalgebra
- » Calculators taking the easy way out
- » Making limit sandwiches
- » Infinity "Are we there yet?"
- » Conjugate multiplication sounds R rated, but it's strictly PG

## Chapter **4** Nitty-Gritty Limit Problems

n this chapter, you practice two very different methods for solving limit problems: using algebra and using your calculator. Learning the algebraic techniques are valuable for two reasons. The first, *incredibly* important reason is that the mathematics involved in the algebraic methods is beautiful, pure, and rigorous; and, second — something so trivial that perhaps I shouldn't mention it — you'll be tested on it. Do I have my priorities straight or what? The calculator techniques are useful for several reasons: 1) You can solve some limit problems on your calculator that are either impossible or just very difficult to do with algebra, 2) You can check your algebraic answers with your calculator, and 3) Limit problems can be solved with a calculator when you're not required to show your work — like maybe on a multiple-choice test.

But before you get to these two major techniques, a little rote learning is in order. A few limits are a bit tricky to justify or prove, so to make your life easier, simply commit them to memory. Here they are:



 $\Rightarrow$  lim c = c

(y = c is a horizontal line, so the limit equals *c* regardless of the *arrow-number* — the constant after the arrow.)

 $\lim_{x \to 0^+} \frac{1}{x} = \infty$  $\lim_{x \to 0^-} \frac{1}{x} = -\infty$ 

$$\lim_{x \to \infty} \frac{1}{x} = 0$$

$$\lim_{x \to \infty} \frac{1}{x} = 0$$

$$\lim_{x \to 0} \frac{\sin x}{x} = \lim_{x \to 0} \frac{x}{\sin x} = 1$$

$$\lim_{x \to 0} \frac{\cos x - 1}{x} = 0$$

$$\lim_{x \to \infty} \left(1 + \frac{1}{x}\right)^{x} = e$$

## **Solving Limits with Algebra**

You can solve limit problems with several algebraic techniques (discussed later). But before you try any algebra, your first step should always be to plug the arrow-number into the limit expression. If the function is continuous at the arrow-number (which it usually will be) and if plugging in results in an ordinary number, then that's the answer. You're done. For example, to evaluate  $\lim_{x\to 5} \frac{x^2 - 10}{x}$ , just plug in the arrow-number. You get  $\frac{5^2 - 10}{5} = 3$ . That's all there is to it. Don't forget to plug in!

You're also done if plugging in the arrow-number gives you a number or infinity or negative infinity over zero, like  $\frac{3}{0}$ , or  $\frac{\pm\infty}{0}$ ; in these cases the limit does not exist (DNE).

When plugging in fails because it gives you  $\frac{0}{0}$ , you've got a nontrivial limit problem and a bit of work to do. You have to convert the fraction into some expression where plugging in *does* work. Here are some algebraic methods you can try:

- >> FOILing
- >> Factoring
- >> Finding the least common denominator
- >> Canceling
- >> Simplification
- >> Conjugate multiplication

A few of these methods are illustrated in the following examples. You'll practice all the methods in the practice problems.



Evaluate 
$$\lim_{x\to 16} \frac{16-x}{4-\sqrt{x}}$$
.

The limit is 8.

- 1. Try plugging 16 into  $x no \text{ good (because you get } \frac{0}{0}$ ).
- 2. Multiply numerator and denominator by the conjugate of  $4 \sqrt{x}$ , namely  $4 + \sqrt{x}$ .

The conjugate of a two-term expression has a plus sign instead of a minus sign — or vice versa.

$$\lim_{x \to 16} \frac{\left(16 - x\right)}{\left(4 - \sqrt{x}\right)} \cdot \frac{\left(4 + \sqrt{x}\right)}{\left(4 + \sqrt{x}\right)}$$



## **Q.** What's $\lim_{x \to -2} \frac{x^2 - x - 6}{x^2 + x - 2}$ ?

- EXAMPLE **A.** The limit is  $\frac{5}{3}$ .
  - 1. Try plugging -2 into x — that gives you  $\frac{0}{0}$ , so on to Plan B.
  - 2. Factor and cancel.

$$= \lim_{x \to -2} \frac{(x+2)(x-3)}{(x+2)(x-1)}$$
$$= \lim_{x \to -2} \frac{(x-3)}{(x-1)}$$

#### 3. FOIL the conjugates and simplify.

$$= \lim_{x \to 16} \frac{(16-x)(4+\sqrt{x})}{(4^2-\sqrt{x}^2)} \quad \begin{array}{l} \text{Because,} \\ \text{of course,} \\ (a-b)(a+b) = \\ = \lim_{x \to 16} \frac{(16-x)(4+\sqrt{x})}{(16-x)} \quad a^2 - b^2. \end{array}$$

#### 4. Now you can cancel and then plug in.

$$= \lim_{x \to 16} \left( 4 + \sqrt{x} \right)$$
$$= 4 + \sqrt{16}$$
$$= 8$$

Note that while plugging in did not work in Step 1, it did work in the final step. That's your goal: to change the original expression — usually by canceling — so that plugging in works.


#### 3. Now plugging in works.

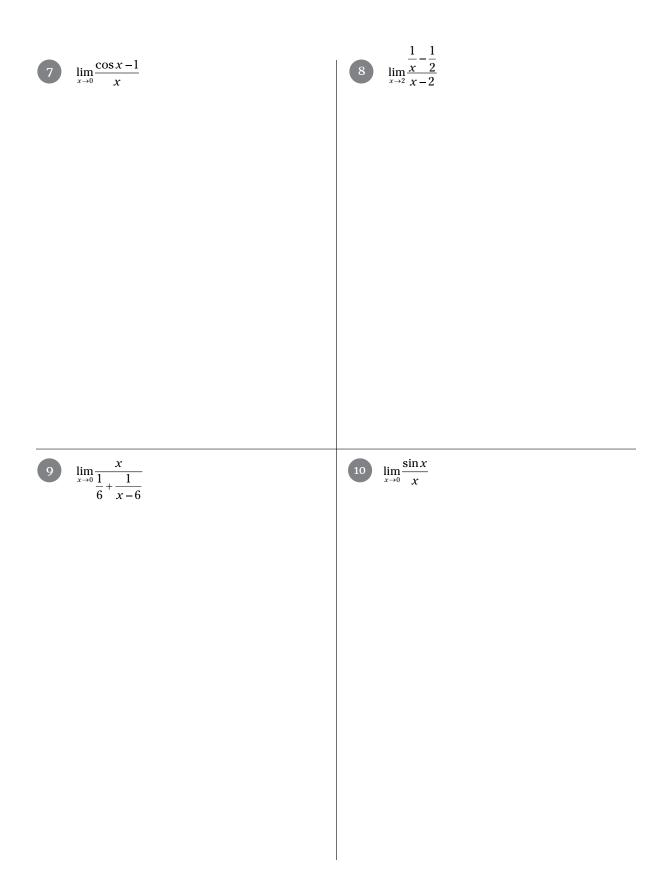
 $\lim_{x \to 1} \frac{x-1}{x^2 + x - 2}$ 






 $\lim_{x\to 3}\frac{x^2-9}{x-3}$ 











## Pulling Out Your Calculator: Useful "Cheating"

Your calculator is a great tool for understanding limits. It can often give you a better feel for how a limit works than the algebraic techniques can. A limit problem asks you to determine what the *y* value of a function is zeroing in on as the *x* value approaches a particular number. With your calculator, you can actually witness the process and the result. You can solve a limit problem with your calculator in three different ways:

Method I: First, store a number into x that's extremely close to the arrow-number, enter the limit expression in the home screen, and hit *enter*. If you get a result really close to a round number, that's your answer — you're done. If you have any doubt about the answer, just store another number into x that's even closer to the arrow-number, get back to the limit expression, and hit *enter* again. This will likely give you a result even closer to the same round number — that's it; you've got it. This method can be the quickest, but it often doesn't give you a good feel for how the y values zero in on the result. To get a better picture of this process, you can store three or four numbers into x (one after another), each a bit closer to the arrow-number, and look at the sequence of results.

- **>> Method II:** Enter the limit expression in graphing or "y =" mode, go to *Table Setup*, set *Tblstart* to the arrow-number, and set  $\Delta Tbl$  to something small like 0.01 or 0.001. When you look at the table, you'll often see the *y* values getting closer and closer to the limit answer as *x* homes in on the arrow-number. If it's not clear what the *y* values are approaching, try a smaller increment for the  $\Delta Tbl$  number. This method often gives you a good feel for what's happening in a limit problem.
- >> Method III: This method gives you the best *visual* understanding of how a limit works. Enter the limit expression in graphing or "*y* =" mode. (If you're using the second method, you may want to try this third method at the same time.) Next, graph the function, and then go into the *window* and tweak the *xmin*, *xmax*, *ymin*, and *ymax* settings, if necessary, so that the part of the function corresponding to the arrow-number is within the viewing window. Use the *trace* feature to trace along the function until you get *close* to the arrow-number. You can't trace exactly *onto* the arrow-number because there's a little hole in the function there, the height of which, by the way, is your answer. When you trace close to the arrow-number, the *y* value will get close to the limit answer. Use the *ZoomBox* feature to draw a little box around the part of the graph containing the arrow-number and zoom in until you see that the *y* values are getting very close to a round number — that's your answer.



Evaluate 
$$\lim_{x\to 6} \frac{x^2 - 5x - 5x}{\sin(x - 6)}$$

#### The answer is 7.

Method I:

- 1. Use the STO button to store 6.01 into x.
- 2. Enter  $\frac{x^2-5x-6}{\sin(x-6)}$  on the home screen and hit *enter*. (Note: You

#### must be in radian mode.)

This gives you a result of ~7.01, suggesting that the answer is 7.

3. Repeat Steps 1 and 2 with 6.001 stored into *x*.

This gives you a result of ~7.001.

4. Repeat Steps 1 and 2 with 6.0001 stored into *x*.

This gives you a result of ~7.0001.

Because the results are obviously homing in on the round number of 7, that's your answer.

Method II:

- 1. Enter  $\frac{x^2 5x 6}{\sin(x 6)}$  in graphing or "y =" mode.
- Go to Table Setup and set tblStart to the arrow-number, 6, and ∆Tbl to 0.01.
- Go to the *Table* and you'll see the *y* values getting closer and closer to 7 as you scroll toward *x* = 6 from above and below 6.

So 7 is your answer.

Method III:

- 1. Enter  $\frac{x^2-5x-6}{\sin(x-6)}$  in graphing mode again.
- 2. Graph the function. For expressions containing trig functions, ZoomStd, ZoomFit, and ZoomTrig are good windows to try for your first viewing.

For this funny function, none of these three window options works very well, but *ZoomStd* is the best.

 Trace close to x = 6 and you'll see that y is near 7. Use ZoomBox to draw a little box around the point (6, 7); then hit enter.

- Trace near x = 6 on this zoomedin graph until you get very near to x = 6.
- 5. Repeat the *Zoombox* process maybe two more times and you should be able to trace extremely close to x = 6.

(When I did this, I could trace to x = 6.0000022, y = 7.0000023.)

The answer is 7.

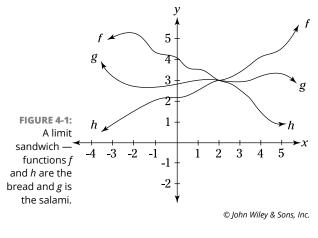
Use your calculator to evaluate  $\lim_{x \to -3} \frac{x^2 - 5x - 24}{x + 3}$ . Try all three methods.

17

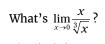
18 Use your calculator to determine  $\lim_{x\to 0} \frac{\sin x}{\tan^{-1} x}$ . Use all three methods.

## **Making Yourself a Limit Sandwich**

The *sandwich* or *squeeze* method is something you can try when you can't solve a limit problem with algebra. The basic idea is to find one function that's always greater than the limit function (at least near the arrow-number) and another function that's always less than the limit function. Both of your new functions must have the same limit as x approaches the arrow-number. Then, because the limit function is "sandwiched" between the other two, like salami between slices of bread, it must have that same limit as well. See Figure 4–1.







The limit is 0.

1. Try plugging in 0. No good; you get 0 over 0.

> You should be able to solve this limit problem with some simple algebra. Do you see how? But say you tried and failed, so now you're going to try the sandwich method.

#### 2. Graph the function.

Looks like the limit as x approaches 0 is 0.

3. To prove it, try to find two bread functions that both have a limit of 0 as x approaches 0. It's easy to show that the function is always positive (except perhaps at x = 0), so you can use the simple function y = 0 as the bottom slice of bread. Of course, it's obvious that  $\lim_{x\to 0} 0 = 0$ . Finding a function for the top slice is harder. But say that for some mysterious reason, you know that  $y = \sqrt{|x|}$  is greater than  $\frac{x}{\sqrt[3]{x}}$ near the arrow-number (the only place that matters for the sandwich method). Because  $\lim_{x\to 0} \sqrt{|x|} = 0$ ,

 $y = \sqrt{|x|}$  makes a good top slice.

You're done. Because  $\frac{x}{\sqrt[3]{x}}$  is

squeezed between y = 0 and

 $y = \sqrt{|x|}$ , both of which have limits of 0 as x approaches 0,  $\frac{x}{\sqrt[3]{x}}$  must also have a limit of 0.

19 Evaluate  $\lim_{x\to 0} \left(x\sin\frac{1}{x^2}\right)$ .

## 20 Evaluate $\lim_{x\to 0} \left( x^2 \cos \frac{1}{x} \right)$ .

## Into the Great Beyond: Limits at Infinity

To find a limit at infinity (lim or lim), you can use the same techniques from the bulleted list in the "Solving Limits with Algebra" section of this chapter in order to change the limit expression so that you can plug in and solve.

If you're taking the limit at infinity of a rational function (which is one polynomial divided by another, such as  $\frac{3x^2 - 8x + 12}{5x^3 + 4x^2 - x - 2}$  ), the limit will be the same as the *y* value of the function's horizontal asymptote, which is an imaginary line that a curve gets closer and closer to as it goes right or left toward infinity or negative infinity. Here are the two cases where this works:

- >> Case 1: If the degree of the polynomial in the numerator is less than the degree of the polynomial in the denominator, there's a horizontal asymptote at y = 0, and the limit as x approaches  $\infty$  or  $-\infty$  is 0 as well.
- >> Case 2: If the degrees of the two polynomials are equal, there's a horizontal asymptote at the number you get when you divide the coefficient of the highest power term in the numerator by the coefficient of the highest power term in the denominator. This number is the answer to the limit as x approaches infinity or negative infinity. By the way, if the degree of the numerator is greater than the degree of the denominator, there's no horizontal asymptote and no limit.



Consider the following four types of expressions:  $x^{10}$ ,  $5^x$ , x!, and  $x^x$ . If a limit at infinity involves a fraction with one of them over another, you can apply a handy little tip. These four expressions are listed from "smallest" to "largest." (This isn't a true ordering; it's only for problems of this type; and note that the actual numbers don't matter; they could just as easily be  $x^8$ ,  $30^x$ , x!, and  $x^x$ .) The limit will equal 0 if you have a "smaller" expression over a "larger" one, and the limit will equal infinity if you have a "larger" expression over a "smaller" one. And this rule is not affected by coefficients.

For example,  $\lim_{x \to \infty} \frac{1,000 \cdot x^{100}}{3x!} = 0$  and  $\lim_{x \to \infty} \frac{x^x}{500 \cdot 100^x} = \infty$ . Note, however, that something like (6x)! can change the ordering.



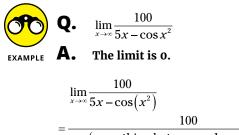


EXAMPLE **A.** The limit is 0.

This is an example of a "smaller" expression over a "larger" one, so the answer is 0. Perhaps this result surprises you. You may think that this fraction will keep getting bigger and bigger because it seems that no matter what power 1.01 is raised to, it will never grow very large. And, in fact, if

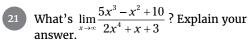
you plug 1,000 into x, the quotient is big — over 47,000. But if you enter  $\frac{x^3}{1.01^x}$  in graphing mode and then set

both *tblStart* and  $\Delta tbl$  to 1,000, the table values show quite convincingly that the limit is 0. By the time x = 3,000, the answer is about 0.00293, and when x = 10,000, the answer is roughly  $6 \times 10^{-32}$ .



$$\overline{\begin{array}{c} \infty - (\text{something between } -1 \text{ and } 1 \text{ inclusive})} \\
\underline{100} \\
\infty \\
0
\end{array}$$


The values of  $\cos x^2$  that oscillate indefinitely between -1 and 1 are insignificant compared with 5x as x approaches infinity. Or consider the fact that  $\lim_{x\to\infty}\frac{100}{5x-10}=0$  and that  $\frac{100}{5x - \cos x^2} < \frac{100}{5x - 10}$  for large values of x. Because  $\frac{100}{5x - \cos x^2}$  is always positive for large values of x and less than something whose limit is 0, it must also have a limit of 0.




=



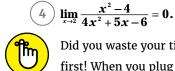
22 What's  $\lim_{x\to\infty} \frac{3x^4 + 100x^3 + 4}{8x^4 + 1}$ ? Explain your





### **Solutions for Problems with Limits**

 $1 \lim_{x\to 3} = \frac{x^2 - 9}{x - 3} = 6.$ Factor, cancel, and plug in.  $= \lim_{x \to 3} \frac{(x-3)(x+3)}{(x-3)}$  $= \lim_{x \to 3} (x+3)$ = 3+3=6 $2 \lim_{x\to 1}\frac{x-1}{x^2+x-2}=\frac{1}{3}.$ Factor, cancel, and plug in.  $=\lim_{x\to 1} \frac{(x-1)}{(x-1)(x+2)}$  $=\lim_{x\to 1}\frac{1}{x+2}$  $=\frac{1}{1+2}=\frac{1}{3}$  $3 \lim_{x \to -2} \frac{x+2}{x^3+8} = \frac{1}{12}.$ Factor, cancel, and plug in.  $= \lim_{x \to -2} \frac{(x+2)}{(x+2)(x^2 - 2x + 4)}$  $=\lim_{x \to -2} \frac{1}{x^2 - 2x + 4}$  $=\frac{1}{(-2)^2-2(-2)+4}$  $=\frac{1}{12}$ 



Did you waste your time factoring the numerator and denominator? Gotcha! Always plug in first! When you plug 2 into the limit expression, you get  $\frac{0}{20}$ , or 0 — that's your answer.

REMEMBER

$$5 \lim_{x\to 9} \frac{x-9}{3-\sqrt{x}} = -6.$$

1. Multiply numerator and denominator by the conjugate of the denominator,  $3 + \sqrt{x}$ .

$$= \lim_{x \to 9} \frac{(x-9)}{(3-\sqrt{x})} \cdot \frac{(3+\sqrt{x})}{(3+\sqrt{x})}$$

2. Multiply out the part of the fraction containing the conjugate pair (the denominator in this problem).

$$= \lim_{x \to 9} \frac{(x-9)(3+\sqrt{x})}{(9-x)}$$

3. Cancel.

$$=\lim_{x\to 9}\left(-1\left(3+\sqrt{x}\right)\right)$$



Don't forget that any fraction of the form  $\frac{a-b}{b-a}$  always equals -1. **4.** Plug in.

$$= -1\left(3 + \sqrt{9}\right)$$
$$= -6$$

$$6 \lim_{x \to 10} \frac{\sqrt{x-5} - \sqrt{5}}{x-10} = \frac{\sqrt{5}}{10}$$

Multiply the numerator and denominator by the conjugate, FOIL, cancel, and plug in.

$$= \lim_{x \to 10} \frac{\left(\sqrt{x-5} - \sqrt{5}\right)}{(x-10)} \cdot \frac{\left(\sqrt{x-5} + \sqrt{5}\right)}{\left(\sqrt{x-5} + \sqrt{5}\right)}$$
$$= \lim_{x \to 10} \frac{(x-5) - 5}{(x-10)\left(\sqrt{x-5} + \sqrt{5}\right)}$$
$$= \lim_{x \to 10} \frac{(x-10)}{(x-10)\left(\sqrt{x-5} + \sqrt{5}\right)}$$
$$= \lim_{x \to 10} \frac{1}{\sqrt{x-5} + \sqrt{5}}$$
$$= \frac{1}{\sqrt{10-5} + \sqrt{5}}$$
$$= \frac{1}{2\sqrt{5}} = \frac{\sqrt{5}}{10}$$

 $7 \lim_{x\to 0}\frac{\cos x-1}{x}=0.$ 

Did you try multiplying the numerator and denominator by the conjugate of  $\cos x - 1$ ? Gotcha again! That method doesn't work here. The answer to this limit is 0, something you just have to memorize.

$$(8) \lim_{x \to 2} \frac{\frac{1}{x} - \frac{1}{2}}{x - 2} = -\frac{1}{4}.$$

1. Multiply numerator and denominator by the least common denominator of the little fractions inside the big fraction — namely 2x.

$$= \lim_{x \to 2} \frac{\frac{1}{x} - \frac{1}{2}}{x - 2} \cdot \frac{2x}{2x}$$

2. Multiply out the numerator.

$$=\lim_{x\to 2}\frac{(2-x)}{(x-2)(2x)}$$

#### 3. Cancel.

$$=\lim_{x\to 2}\frac{-1}{2x}$$

4. Plug in.

$$=\frac{-1}{2\cdot 2}=-\frac{1}{4}$$

9 
$$\lim_{x\to 0} \frac{x}{\frac{1}{6} + \frac{1}{x-6}} = -36.$$

Multiply by the least common denominator, multiply out, cancel, and plug in.

$$= \lim_{x \to 0} \frac{x}{\frac{1}{6} + \frac{1}{x - 6}} \cdot \frac{6(x - 6)}{6(x - 6)}$$
$$= \lim_{x \to 0} \frac{6x(x - 6)}{(x - 6) + 6}$$
$$= \lim_{x \to 0} \frac{6x(x - 6)}{x}$$
$$= \lim_{x \to 0} 6(x - 6)$$
$$= 6(0 - 6) = -36$$

 $10 \lim_{x\to 0}\frac{\sin x}{x}=1.$ 

No work required — except for the memorization, that is.

11) 
$$\lim_{x\to 0}\frac{x}{\sin 3x}=\frac{1}{3}.$$

Did you get it? If not, try the following hint before you read the solution: This fraction sort of resembles the one in Problem 10. Still stuck? Okay, here you go:

#### 1. Multiply numerator and denominator by 3.

You have a 3x in the denominator, so you need 3x in the numerator as well (to make the fraction look more like the one in Problem 10).

$$= \lim_{x \to 0} \frac{x}{\sin(3x)} \cdot \frac{3}{3}$$
$$= \lim_{x \to 0} \frac{3x}{3\sin(3x)}$$

#### 2. Pull the $\frac{1}{3}$ through the *lim* symbol (the 3 in the denominator is really a $\frac{1}{3}$ , right?).

$$=\frac{1}{3}\lim_{x\to 0}\frac{3x}{\sin(3x)}$$

Now, if your calc teacher lets you, you can just stop here (since it's "obvious" that  $\lim_{x\to 0} \frac{3x}{\sin(3x)} = 1$ ) and put down your final answer of  $\frac{1}{3} \cdot 1$ , or  $\frac{1}{3}$ . But if your teacher's a stickler for showing work, you'll have to do a couple more steps.

3. Set 
$$u = 3x$$
.

4. Substitute *u* for 3*x*. And, because *u* approaches 0 as *x* approaches 0, you can substitute *u* for *x* under the *lim* symbol.

$$= \frac{1}{3} \lim_{u \to 0} \frac{u}{\sin u}$$
$$= \frac{1}{3} \cdot 1 = \frac{1}{3}$$

 $\bigcirc$ 

Because  $\lim_{x\to 0} \frac{\sin x}{x} = 1$ , the limit of the reciprocal of  $\frac{\sin x}{x}$ , namely  $\frac{x}{\sin x}$ , must equal the reciprocal of  $1 - \frac{x}{\sin x}$ , must equal the reciprocal of  $1 - \frac{x}{\sin x}$ .

(\*12) 
$$\lim_{x \to 0} \frac{x}{\tan x} = 1.$$

**1.** Use the fact that  $\lim_{x \to 0} \frac{\sin x}{x} = 1$  and replace  $\tan x$  with  $\frac{\sin x}{\cos x}$ .

$$=\lim_{x\to 0}\frac{x}{\frac{\sin x}{\cos x}}$$

2. Multiply numerator and denominator by  $\cos x$ .

$$= \lim_{x \to 0} \frac{x}{\frac{\sin x}{\cos x}} \cdot \frac{\cos x}{\cos x}$$
$$= \lim_{x \to 0} \frac{x \cos x}{\sin x}$$

3. Rewrite the expression as the product of two functions.

$$=\lim_{x\to 0}\left(\frac{x}{\sin x}\cdot\frac{\cos x}{1}\right)$$

4. Break this into two limits, using the fact that lim<sub>x→c</sub> (f(x) ⋅ g(x)) = lim<sub>x→c</sub> f(x) ⋅ lim<sub>x→c</sub> g(x) (provided that both limits on the right exist).

$$= \lim_{x \to 0} \frac{x}{\sin x} \cdot \lim_{x \to 0} \cos x$$
$$= 1 \cdot 1 = 1$$

13  $\lim_{x\to 6} \frac{x-6}{\sqrt{6}-\sqrt{x}} = -2\sqrt{6}.$ 

Plugging in 6 produces 0/0. Check. Your work begins.

Multiply the numerator and denominator by the conjugate of the denominator, simplify, and cancel:

$$\lim_{x \to 6} \frac{x - 6}{\sqrt{6} - \sqrt{x}} = \lim_{x \to 6} \frac{x - 6}{\sqrt{6} - \sqrt{x}} \cdot \frac{\sqrt{6} + \sqrt{x}}{\sqrt{6} + \sqrt{x}}$$
$$= \lim_{x \to 6} \frac{(x - 6)(\sqrt{6} + \sqrt{x})}{\sqrt{6}^2 - \sqrt{x}^2}$$
$$= \lim_{x \to 6} \frac{(x - 6)(\sqrt{6} + \sqrt{x})}{6 - x}$$
$$= \lim_{x \to 6} \left(-1(\sqrt{6} + \sqrt{x}))\right)$$
$$= \lim_{x \to 6} \left(-\sqrt{6} - \sqrt{x}\right)$$

Plug in to finish:

$$=-\sqrt{6}-\sqrt{6}$$

$$= -2\sqrt{0}$$

 $14) \lim_{x\to 5} 8 = 8.$ 

This probably seems like an odd problem, because there's no x in the limit expression for you to plug the 5 into. Think of it this way. The 8 represents the function y = 8, which is a horizontal line at a height of 8. The limit problem asks you to determine what y is getting closer and closer to along the function as x gets closer and closer to 5. But, since the function is a horizontal line, y is always equal to 8 regardless of the value of x. Thus,  $\lim_{x\to 5} 8 = \lim_{x\to -3} 8 = \lim_{x\to -2} 8 = \lim_{x\to -\infty} 8 = 8$ .

#### 15) $\lim_{k \to 0} k = k$ (k is a constant).

Don't forget that for all calculus problems, constants behave like ordinary numbers. In Problem 14, the 8 represented the horizontal line y = 8, so in this problem, the *k* represents the horizontal line y = k. So, *y* is always at a height of *k* regardless of the value of *x*. Thus, the limit equals *k*.

$$(*16) \lim_{x\to -4} \frac{x+4}{\sqrt[3]{x+4}} = 0.$$

Plug in the arrow-number: You get 0/0, so keep going and try some basic algebra.

$$\lim_{x \to -4} \frac{x+4}{\sqrt[3]{x+4}} = \lim_{x \to -4} \frac{(x+4)^{1}}{(x+4)^{1/3}} = \lim_{x \to -4} (x+4)^{2/3}$$

Now you can plug in:

$$= (-4+4)^{2/3}$$
$$= 0^{2/3} = 0$$

Note that zero raised to any positive power equals zero.

17) 
$$\lim_{x\to -3}\frac{x^2-5x-24}{x+3}=-11.$$

You want the limit as x approaches -3, so pick a number really close to -3, like -3.0001, plug that into x in your function  $\frac{x^2 - 5x - 24}{x + 3}$  and enter that into your calculator. (If you've got a calculator like a Texas Instruments TI-84, a good way to do this is to use the *STO* button to store -3.0001 into x, then enter  $\frac{x^2 - 5x - 24}{x + 3}$  into the home screen and punch *enter*.)

The calculator's answer is -11.0001. Because this is near the round number -11, your answer is -11. By the way, you can do this problem easily with algebra as well.

$$18 \lim_{x\to 0} \frac{\sin x}{\tan^{-1} x} = 1.$$

Enter the function in graphing mode like this:  $\frac{\sin x}{\tan^{-1}x}$ . Then go to *table setup* and enter a small increment into  $\Delta tbl$  (try 0.01 for this problem), and enter the arrow-number, 0, into *tblStart*. When you scroll through the table near x = 0, you'll see the *y* values getting closer and closer to the round number 1. That's your answer. This problem, unlike Problem 17, is *not* easy to do with algebra.

 $\lim_{x\to 0} \left(x\sin\frac{1}{x^2}\right) = 0.$ 

Here are three ways to do this. First, common sense should tell you that this limit equals 0.  $\lim_{x\to 0} x \text{ is 0, of course, and } \lim_{x\to 0} \left( \sin \frac{1}{x^2} \right) \text{ never gets bigger than 1 or smaller than -1. You could say that } \lim_{x\to 0} \left( \sin \frac{1}{x^2} \right) \text{, therefore, is "bounded" (it's bounded by -1 and 1). Then, because}$  $zero \times bounded = zero$ , the limit is 0. Don't try this logic with you calc teacher — he won't like it.

Second, you can use your calculator: Store something small like 0.1 into x and then input  $x \sin \frac{1}{x^2}$  into your home screen and hit *enter*. You should get a result of ~ -0.05. Now store 0.01 into x and use the *entry* button to get back to  $x \sin \frac{1}{x^2}$  and hit *enter* again. The result is ~ 0.003. Now try 0.001, then 0.0001 (giving you  $\sim -0.00035$  and  $\sim 0.00009$ ), and so on. It's pretty clear — though probably not to the satisfaction of your professor — that the limit is 0. The third way will definitely satisfy those typically persnickety professors. You've got to sandwich (or squeeze) your salami function,  $x \sin \frac{1}{x^2}$ , between two bread functions that have identical limits as x approaches the same arrow-number it approaches in the salami function.

Because  $\sin \frac{1}{x^2}$  never gets greater than 1 or less than -1,  $x \sin \frac{1}{x^2}$  will never get greater than |x| or less than -|x|. (You need the absolute value bars, by the way, to take care of negative values of x.) This suggests that you can use b(x) = -|x| for the bottom piece of bread and t(x) = |x| as the top piece of bread. Graph b(x) = -|x|,  $f(x) = x \sin \frac{1}{x^2}$ , and t(x) = |x| at the same time on your graphing calculator and you can see that  $x \sin \frac{1}{x^2}$  is always greater than or equal to |x| and always less than or equal to |x|. Because  $\lim_{x\to 0} (-|x|) = 0$  and  $\lim_{x\to 0} |x| = 0$ , and because  $x \sin \frac{1}{x^2}$  is sandwiched between them,  $\lim_{x\to 0} \left( \sin \frac{1}{x^2} \right)$  must also be 0.

 $(20) \lim_{x \to 0} \left( x^2 \cos \frac{1}{x} \right) = 0.$ 

For  $\lim_{x\to 0} \left(x^2 \cos \frac{1}{x}\right)$ , use  $b(x) = -x^2$  and  $t(x) = x^2$  for the bread functions. The cosine of anything is always between -1 and 1, so  $x^2 \cos \frac{1}{x}$  is sandwiched between those two bread functions. (You should confirm this by looking  $a^{X}$  their graphs; use the following window on your graphing calculator — Radian mode, xMin = -0.15625, xMax = 0.15625, xScl = 0.05, yMin = -0.0125, yMax = 0.0125, yScl = 0.005.) Because  $\lim_{x\to 0} (-x^2) = 0$  and  $\lim_{x\to 0} x^2 = 0$ ,  $\lim_{x\to 0} (x^2 \cos \frac{1}{x})$  is also 0.

21) 
$$\lim_{x\to\infty}\frac{5x^3-x^2+10}{2x^4+x+3}=0.$$

Because the degree of the numerator is less than the degree of the denominator, this is a Case 1 problem. So the limit as x approaches infinity is 0.

$$22 \lim_{x \to \infty} \frac{3x^4 + 100x^3 + 4}{8x^4 + 1} = \frac{3}{8}$$

 $\lim_{x \to -\infty} \frac{3x^4 + 100x^3 + 4}{8x^4 + 1}$  is a Case 2 example because the degrees of the numerator and denominator are both 4. The limit is thus the quotient of the coefficients of the leading terms in the nui

merator and denominator, namely, 
$$\frac{3}{8}$$
.

### $\lim_{x\to\infty}\frac{x^x}{x!}=\infty.$

According to the "larger" over "smaller" tip, this answer must be infinity. Or you can get this result with your calculator. If you set the table (don't forget: fork on the left, spoon on the right) with something like tblStart = 100 and  $\Delta tbl = 100$ , and then look at the table, you may see "undef" for some or all of the *y* values, depending on your calculator model. You have to be careful when trying to interpret what "undef" (for "undefined") means on your calculator. It often means infinity, but not always, so don't just jump to that conclusion. Instead, make tblStart and  $\Delta tbl$  smaller, say, 10. Sure enough, the *y* values grow huge very fast, and you can safely conclude that the limit is infinity.

$$\lim_{x\to\infty}\frac{5x+2}{\sqrt{4x^2-1}}=\frac{5}{2}.$$

1. Divide numerator and denominator by *x*.

$$=\lim_{x\to\infty}\frac{\frac{5x+2}{x}}{\frac{\sqrt{4x^2-1}}{x}}$$

2. Put the x into the square root (it becomes x<sup>2</sup>).

$$=\lim_{x\to\infty}\frac{\frac{5x+2}{x}}{\sqrt{\frac{4x^2-1}{x^2}}}$$

#### 3. Distribute the division.

$$=\lim_{x\to\infty}\frac{5+\frac{2}{x}}{\sqrt{4-\frac{1}{x^2}}}$$

4. Plug in and simplify.

$$=\frac{5+\frac{2}{\infty}}{\sqrt{4-\frac{1}{\infty^{2}}}} \\ =\frac{5+0}{\sqrt{4-0}}=\frac{5}{2}$$

\*25  $\lim_{x\to\infty} \left(4x + \sqrt{16x^2 - 3x}\right) = \frac{3}{8}.$ 

1. Put the entire expression over 1 so you can use the conjugate trick.

$$= \lim_{x \to -\infty} \frac{\left(4x + \sqrt{16x^2 - 3x}\right)}{1} \cdot \frac{\left(4x - \sqrt{16x^2 - 3x}\right)}{\left(4x - \sqrt{16x^2 - 3x}\right)}$$

2. FOIL the numerator.

$$= \lim_{x \to \infty} \frac{16x^2 - (16x^2 - 3x)}{4x - \sqrt{16x^2 - 3x}}$$

3. Simplify the numerator and factor out  $16x^2$  inside the radicand.

$$=\lim_{x\to\infty}\frac{3x}{4x-\sqrt{16x^2\left(1-\frac{3}{16x}\right)}}$$

#### 4. Pull the $16x^2$ out of the square root; it becomes -4x.

You have to pull a *positive* out of the radicand (as always), so you pull out *negative* 4x because when x is negative (which it is as it approaches negative infinity), -4x is positive. Got it?

$$= \lim_{x \to \infty} \frac{3x}{4x - (-4x)\sqrt{1 - \frac{3}{16x}}}$$
$$= \lim_{x \to \infty} \frac{3x}{4x\left(1 + \sqrt{1 - \frac{3}{16x}}\right)}$$

5. Cancel and plug in.

$$= \lim_{x \to \infty} \frac{3}{4\left(1 + \sqrt{1 - \frac{3}{16x}}\right)}$$
$$= \frac{3}{4\left(1 + \sqrt{1 - \frac{3}{16(-\infty)}}\right)}$$
$$= \frac{3}{4\left(1 + \sqrt{1 - 0}\right)}$$
$$= \frac{3}{8}$$
Piece o' cake.

\*26 
$$\lim_{x \to \infty} \left( \frac{3x^2}{x-1} - \frac{3x^2}{x+1} \right) = 6.$$
  
1. Subtract the fractions

1. Subtract the fractions using the LCD of  $(x-1)(x+1) = x^2 - 1$ .

$$=\lim_{x\to\infty}\frac{3x^{2}(x+1)-3x^{2}(x-1)}{x^{2}-1}$$

2. Simplify.

$$= \lim_{x \to \infty} \frac{3x^3 + 3x^2 - 3x^3 + 3x^2}{x^2 - 1}$$
$$= \lim_{x \to \infty} \frac{6x^2}{x^2 - 1}$$

3. Your answer is the quotient of the coefficients of x<sup>2</sup> in the numerator and the denominator (see Case 2 in the "Into the Great Beyond: Limits at Infinity" section).

=6

Note that had you plugged in  $\infty$  in the original problem, you would have

$$\frac{3\infty^2}{\infty - 1} - \frac{3\infty^2}{\infty + 1} = \infty - \infty$$
$$= 0?$$



#### $\frac{1}{2}$ lim cos ( $x^2$ ) does not exist (DNE).

The best approach to this limit problem is to simply sketch or picture the graph of the cosine function (or graph it on your graphing calculator). As *x* moves left toward negative infinity, the cosine curve oscillates between heights of -1 and 1. The curve never approaches a single height; the oscillation goes on forever. This tells you that  $\lim_{x\to\infty} \cos x$  does not exist (and, by the same reasoning,  $\lim_{x\to\infty} \cos x$  DNE). The function in this problem,  $\lim_{x\to\infty} \cos(x^2)$ , has a different shape than  $\cos x$ , but it oscillates forever in the same way between heights of -1 and 1 (it oscillates faster and faster the further out you go toward infinity or negative infinity). Thus,  $\cos(x^2)$  does not exist (DNE).

#### $28) \lim_{x\to\infty}\frac{\sin x}{x}=0.$

Like  $\lim_{x\to\infty} \cos x$ ,  $\lim_{x\to\infty} \sin x$  DNE because the sine function oscillates forever between heights of -1 and 1 as x gets larger and larger. But it doesn't follow that the answer to the current problem is also DNE. The function,  $\frac{\sin x}{x}$ , does oscillate forever as x gets larger and larger, but the amplitude of the oscillation gets damped more and more as x gets larger. Near x = 100, for example, the amplitude of the oscillation gets divided by about 100, so  $\frac{\sin x}{x}$  oscillates between heights of about -0.01 and 0.01. Near x = 1000,  $\frac{\sin x}{x}$  oscillates between about -0.001 and 0.001, and so on. The crests and troughs of the oscillating wave get smaller and smaller and closer to a height of zero. That's the limit: zero.

$$(29) \lim_{x\to\infty} \left(1+\frac{1}{x}\right)^x = e \approx 2.718$$

No work required here. This is one of the handful of limits you should just memorize.

Since the number *e* came up here, I can't resist mentioning what some say is the most elegant equation in mathematics — one short, simple equation that contains the five most important numbers in mathematics: 0, 1,  $\pi$ , *e*, and *i* (the square root of -1). Here it is:

$$e^{i\pi} + 1 = 0$$

$$\lim_{x\to\infty}\left(1+\frac{1}{3x}\right)^x=\sqrt[3]{e}.$$

For this problem, keep in mind the solution to Problem 29:  $\lim_{x\to\infty} \left(1 + \frac{1}{x}\right)^x = e$ . The idea for the current problem is to manipulate the limit with the 3x in it until you get something that resembles the solution from Problem 29. Here's what you do:

First, set the limit in question equal to y; then cube both sides:

$$\lim_{x \to \infty} \left( 1 + \frac{1}{3x} \right)^x = y$$
$$\left( \lim_{x \to \infty} \left( 1 + \frac{1}{3x} \right)^x \right)^3 = y^3$$

On the left, you can pull the lim symbol to the outside of the parentheses (just take my word for it):

$$\lim_{x\to\infty}\left(\left(1+\frac{1}{3x}\right)^x\right)^3=y^3$$

Now, use the power-to-a-power rule:

$$\lim_{x\to\infty} \left(1+\frac{1}{3x}\right)^{3x} = y^3$$

See how this limit resembles the limit from Problem 29? You're almost there. The next step is to set *u* equal to 3x so you can replace each 3x with a *u*. And, because u = 3x, as *x* approaches infinity, so does *u*; thus, you can replace the *x* below the lim symbol with a *u*:

$$\lim_{u\to\infty} \left(1+\frac{1}{u}\right)^u = y^3$$

Finally, this limit is mathematically identical to the one from Problem 29, which equals e. Therefore

$$e = y^3$$

But you need y, not  $y^3$ , because you set the limit you wanted equal to y. Cube root both sides, and you're done:

$$\sqrt[3]{e} = y$$
, so  $\lim_{x \to \infty} \left(1 + \frac{1}{3x}\right)^x = \sqrt[3]{e}$ .

# Differentiation

#### IN THIS PART . . .

Find slope and rate.

Learn basic derivative rules.

Use derivatives to analyze the shapes of curves.

Solve practical problems with derivatives.

- » The ups and downs of finding slope and rate
- » The difference quotient: the other DQ

## Chapter **5**

## **Getting the Big Picture: Differentiation Basics**

ifferentiation is the process of finding *derivatives*. The derivative is one of the most important inventions in the history of mathematics and one of mathematics' most powerful tools. I'm sure you will feel a deep privilege as you do the practice problems below — and also a keen sense of indebtedness to the great mathematicians of the past. Yeah, yeah, yeah.

## The Derivative: A Fancy Calculus Word for Slope and Rate

The derivative of a function tells you how fast the output variable (like *y*) is changing compared to the input variable (like *x*). For example, if *y* is increasing 3 times as fast as x — like with the line y = 3x + 5 — then you say that the derivative of *y* with respect to *x* equals 3, and you write  $\frac{dy}{dx} = 3$ . This, of course, is the same as  $\frac{dy}{dx} = \frac{3}{1}$ , and that means nothing more than saying that the rate of change of *y* compared to *x* is in a 3-to-1 ratio, or that the line has a slope  $\left(\frac{rise}{run}\right)$  of  $\frac{3}{1}$ .

The following problems emphasize the fact that a derivative is basically just a rate or a slope. So to solve these problems, all you have to do is answer the questions as if they had asked you to determine a rate or a slope instead of a derivative.

<b>Q.</b> What's the derivative of $y = 4x - 5$ ?	<b>A.</b> The answer is 4. You know, of course, that the slope of $y = 4x - 5$ is 4, right? No? Egad! Any line of the form $y = mx + b$ has a slope equal to <i>m</i> . I hope that rings a bell. The deriv- ative of a line or curve is the same thing as its slope, so the derivative of this line is 4. You can think of the derivative $\frac{dy}{dx}$ as basically $\frac{rise}{run}$ .
If you leave your home at time = 0, and speed away in your car at 60 $\frac{\text{miles}}{\text{hour}}$ , what's $\frac{dp}{dt}$ , the derivative of your position with respect to time?	2 Using the information from Problem 1, write a function that gives your position as a function of time.
What's the slope of the parabola $y = \frac{1}{3}x^2 + \frac{23}{3}x - \frac{85}{3}$ at the point (7, 9)? se the following figure. $y = \frac{1}{3}x^2 + \frac{23}{3}x - \frac{85}{3}x - \frac{85}{3}x$	What's the derivative of the parabola $y = -x^2 + 5$ at the point $(0, 5)$ ? <i>Hint:</i> Look at its graph.



With your graphing calculator, graph both the line y = -4x + 9 and the parabola  $y = 5 - x^2$ . You'll see that they're tangent at the point (2, 1).

- **a.** What is the derivative of  $y = 5 x^2$  when x = 2?
- **b.** On the parabola, how fast is *y* changing compared to *x* when x = 2?

Draw a function containing three points where — for three different reasons — you would not be able to determine the slope and, thus, where you would not be able to find a derivative.

## **The Handy-Dandy Difference Quotient**

The *difference quotient* is the almost-magical tool that gives us the slope of a curve at a single point. To make a long story short, here's what happens when you use the difference quotient. (If you want an excellent version of the long story, check out *Calculus For Dummies*, 2nd Edition.) Look again at the figure in Problem 3. You can see that the slope of the parabola at (7, 9) equals 3, the slope of the tangent line. But you can't calculate that slope with the algebra slope formula  $\begin{pmatrix} y_2 - y_1 \\ y_2 - y_1 \end{pmatrix}$  because no matter what other point on the parabola you use with (7, 0) to plug

 $\left(m = \frac{y_2 - y_1}{x_2 - x_1}\right)$ , because no matter what other point on the parabola you use with (7, 0) to plug into the formula, you'll get a slope that's steeper or less steep than the precise slope of 3 at (7, 9).

But if your second point on the parabola were *extremely* close to (7, 9) — like  $(7.001, 9.002999\overline{6})$  — your line would be almost exactly as steep as the tangent line. The difference quotient gives the precise slope of the tangent line by sliding the second point closer and closer to (7, 9) until its distance from (7, 9) is infinitely small.

Enough of this mumbo jumbo; now for the math. Here's the definition of the derivative based on the difference quotient:

$$f'(x) = \lim_{h \to 0} \frac{f(x+h) - f(x)}{h}$$



As with most limit problems, plugging the arrow-number in at the beginning of a difference quotient problem won't help because that gives you  $\frac{0}{0}$ . You have to do a little algebraic mojo so that you can cancel the *h* and then plug in. (The techniques from Chapter 4 also work here.)

Now for a difference quotient problem.



What's the slope of the parabola  $f(x) = 10 - x^2$  at x = 3?

#### **A.** The slope is -6.

1. Because  $f(x) = 10 - x^2$ ,  $f(x+h) = 10 - (x+h)^2$ , so the derivative is

$$f'(x) = \lim_{h \to 0} \frac{10 - (x + h)^2 - (10 - x^2)}{h}$$

2. Simplify.

$$= \lim_{h \to 0} \frac{10 - (x^2 + 2xh + h^2) - 10 + x^2}{h}$$
$$= \lim_{h \to 0} \frac{10 - x^2 - 2xh - h^2 - 10 + x^2}{h}$$
$$= \lim_{h \to 0} \frac{-2xh - h^2}{h}$$

#### 3. Factor out h.

$$=\lim_{h\to 0}\frac{h(-2x-h)}{h}$$

#### 4. Cancel.

 $=\lim_{h\to 0} \left(-2x-h\right)$ 

#### 5. Plug in the arrow-number.

$$= -2x - 0$$
$$f'(x) = -2x$$

6. You want the slope or derivative at x = 3, so plug in 3.

$$f'(3) = -2 \cdot 3$$
$$= -6$$

Use the difference quotient to determine the derivative of the line y = 4x - 3.

8 Use the difference quotient to find the derivative of the parabola  $f(x) = 3x^2$ .

9	Use the difference quotient to find the derivative of the parabola from Problem 4, $y = -x^2 + 5$ .	<ul> <li>a. Figure the derivative of g(x) = √4x + 5 using the difference quotient.</li> <li>b. What's the slope or derivative of g at x = 5?</li> </ul>
11	Use the parabola from Problem 8, but make it a position function, $s(t) = 3t^2$ , where t is in hours and $s(t)$ is in miles.	12 For the position function in Problem 11, what's the <i>instantaneous</i> velocity at $t = 4$ ? <i>Hint:</i> Use the derivative.
	<b>a.</b> What's the average velocity from $t = 4$ to $t = 5$ ?	
	<b>b.</b> What's the average velocity from $t = 4$ to $t = 4.1$ ?	
	c. What's the average velocity from <i>t</i> = 4 to <i>t</i> = 4.01?	

## **Solutions for Differentiation Basics**

1 If you leave your home at time = 0, and speed away in your car at 60  $\frac{\text{miles}}{\text{hour}}$ , what's  $\frac{dp}{dt}$ , the derivative of your position with respect to time? **The answer is**  $\frac{dp}{dt}$  = 60.

A derivative is always a rate, and (assuming we're talking about instantaneous rates, not average rates) a rate is always a derivative. So, if your speed, or rate, is  $60 \frac{\text{miles}}{\text{hour}}$ , the derivative,  $\frac{dp}{dt}$ , is also 60.

Using the information from Problem 1, write a function that gives your position as a function of time. p(t) = 60t or p = 60t, where t is in hours and p is in miles.

If you plug 1 into *t*, your position is 60 miles; plug 2 into *t* and your position is 120 miles. p = 60t is a line, of course, in the form y = mx + b (where b = 0 because you started your trip at your home where your position is zero). So the slope is 60 and the derivative is thus 60. And, again, you see that a derivative is a slope and a rate.

3 What's the slope of the parabola  $y = -\frac{1}{3}x^2 + \frac{23}{3}x - \frac{85}{3}$  at the point (7, 9)? **The slope is 3.** You can see that the line, y = 3x - 12, is tangent to the parabola,  $y = -\frac{1}{3}x^2 + \frac{23}{3}x - \frac{85}{3}$ , at the point (7, 9). You know from y = mx + b that the slope of y = 3x - 12 is 3. At the point (7, 9), the parabola is exactly as steep as the line, so the derivative (that's the slope) of the parabola at (7, 9) is also 3.

Although the slope of the line stays constant, the slope of the parabola changes as you climb up from (7, 9), getting less and less steep. Even if you go to the right just 0.001 to x = 7.001, the slope will no longer be exactly 3.

What's the derivative of the parabola  $y = -x^2 + 5$  at the point (0, 5)? **The answer is 0.** 

The point (0, 5) is the very top of the parabola,  $y = -x^2 + 5$ . At the top, the parabola is neither going up nor down — just like you're neither going up nor down the moment when you walk across the crest of a hill. The top of the parabola is flat or level in this sense, and thus the slope and derivative both equal zero.



5

ĥm

REMEMBER

The fact that the derivative is zero at the top of a hill (and at the bottom of a valley) is a critically important point which you'll return to time and time again.

With your graphing calculator, graph both the line y = -4x + 9 and the parabola  $y = 5 - x^2$ . You'll see that they're tangent at the point (2, 1).

**a.** What is the derivative of  $y = 5 - x^2$  when x = 2? **The answer is -4.** 

The derivative of a curve tells you its slope or steepness. Because the line and the parabola are equally steep at (2, 1), and because you know the slope of the line is -4, the slope of the parabola at (2, 1) is also -4 and so is its derivative.

**b.** On the parabola, how fast is *y* changing compared to *x* when *x* = 2? **It's decreasing 4 times as fast as x increases.** 

A derivative is a rate as well as a slope. Because the derivative of the parabola is -4 at (2, 1), that tells you that y is changing 4 times as fast as x, but because the 4 is *negative*, y decreases 4 times as fast as x increases. This is the rate of y compared to x only for the one instant at (2, 1) — and thus it's called an *instantaneous* rate. A split second later — say at x = 2.000001 - y will be decreasing a bit faster.

) Draw a function containing three points where — for three different reasons — you would not be able to determine the slope and thus where you would not be able to find a derivative.

Your sketch of a function should contain

- **1. Any type of gap or discontinuity.** There's no slope and thus no derivative at a gap in a function because you can't draw a tangent line at a gap (try it).
- **2. A sharp, pointy turn in the function** (like the one in the second graph of Figure 7-1 in Chapter 7 where the absolute minimum is; that type of pointy turn is called a *corner* by the way; a super pointy turn kind of like the tip of a needle is called a *cusp*). It's impossible to draw a tangent line at a corner or a cusp because a line touching the function at such a sharp point could rock back and forth like a teeter-totter. So there's no slope and no derivative at a cusp.
- **3. A vertical inflection point.** Although you *can* draw a tangent line at a vertical inflection point, the derivative there is undefined because the slope of a vertical line is undefined.

7 ) Use the difference quotient to determine the derivative of the line y = 4x - 3. y' = 4.

$$y' = \lim_{h \to 0} \frac{\left(4(x+h)-3\right)-\left(4x-3\right)}{h}$$
$$= \lim_{h \to 0} \frac{4x+4h-3-4x+3}{h}$$
$$= \lim_{h \to 0} \frac{4h}{h}$$
$$= \lim_{h \to 0} 4$$
$$y' = 4$$

You can also figure this out because the slope of y = 4x - 3 is 4.

8 ) Use the difference quotient to find the derivative of the parabola  $f(x) = 3x^2$ . f'(x) = 6x.

$$f'(x) = \lim_{h \to 0} \frac{3(x+h)^2 - 3x^2}{h}$$
  
=  $\lim_{h \to 0} \frac{3(x^2 + 2xh + h^2) - 3x^2}{h}$   
=  $\lim_{h \to 0} \frac{3x^2 + 6xh + 3h^2 - 3x^2}{h}$   
=  $\lim_{h \to 0} \frac{6xh + 3h^2}{h}$  (Now, factor out the *h*)  
=  $\lim_{h \to 0} \frac{h(6x+3h)}{h}$  (Cancel the *h*)  
=  $\lim_{h \to 0} (6x + 3h)$  (Now plug in 0)  
=  $6x + 3 \cdot 0$   
 $f'(x) = 6x$ 

9) Use the difference quotient to find the derivative of the parabola from Problem 4,  $y = -x^2 + 5$ . y' = -2x.

$$y' = \lim_{h \to 0} \frac{\left(-\left(x+h\right)^2 + 5\right) - \left(-x^2 + 5\right)}{h}$$
  
= 
$$\lim_{h \to 0} \frac{\left(-\left(x^2 + 2xh + h^2\right) + 5\right) - \left(x^2 + 5\right)}{h}$$
  
= 
$$\lim_{h \to 0} \frac{-x^2 - 2xh - h^2 + 5 + x^2 - 5}{h}$$
  
= 
$$\lim_{h \to 0} \frac{-2xh - h^2}{h}$$
 (Now factor)  
= 
$$\lim_{h \to 0} \frac{h(-2x-h)}{h}$$
 (And cancel)  
= 
$$\lim_{h \to 0} (-2x-h)$$
  
 $y' = -2x$ 

In Problem 4, you see that the top of this parabola  $(y = -x^2 + 5)$  is at the point (0, 5) and that the derivative is zero there because the parabola is neither going up nor down at its peak. That explanation was based on common sense. But now, with the result given by the difference quotient, namely y' = -2x, you have a rigorous confirmation of the derivative's value at (0, 5). Just plug 0 in for x in y' = -2x, and you get y' = 0.

**a.** Figure the derivative of  $g(x) = \sqrt{4x+5}$  using the difference quotient.  $g'(x) = \frac{2}{\sqrt{4x+5}}$ . If you got this one, give yourself a pat on the back. It's a bit tricky.

$$g(x) = \sqrt{4x+5}$$

$$g'(x) = \lim_{h \to 0} \frac{\sqrt{4(x+h)+5} - \sqrt{4x+5}}{h}$$

$$= \lim_{h \to 0} \frac{\sqrt{4x+4h+5} - \sqrt{4x+5}}{h}$$

$$= \lim_{h \to 0} \frac{(\sqrt{4x+4h+5} - \sqrt{4x+5})}{h} \cdot \frac{(\sqrt{4x+4h+5} + \sqrt{4x+5})}{(\sqrt{4x+4h+5} + \sqrt{4x+5})} \quad (\text{Conjugate multiplication})$$

$$= \lim_{h \to 0} \frac{(4x+4h+5) - (4x+5)}{h(\sqrt{4x+4h+5} + \sqrt{4x+5})} \quad (\text{Because } (a-b)(a+b) = a^2 - b^2)$$

$$= \lim_{h \to 0} \frac{4h}{h(\sqrt{4x+4h+5} + \sqrt{4x+5})}$$

$$= \lim_{h \to 0} \frac{4}{\sqrt{4x+4h+5} + \sqrt{4x+5}} \quad (\text{Now you can plug in})$$

$$= \frac{4}{\sqrt{4x+4} \cdot 0 + 5} + \sqrt{4x+5}$$

$$= \frac{4}{2\sqrt{4x+5}}$$

$$g'(x) = \frac{2}{\sqrt{4x+5}}$$

**b.** What's the slope or derivative of *g* at x = 5?  $g'(5) = \frac{2}{5}$ .

$$g'(5) = \frac{2}{\sqrt{4 \cdot 5 + 5}} = \frac{2}{5}.$$

Use the parabola from Problem 8, but make it a position function,  $s(t) = 3t^2$ , where t is in hours and s(t) is in miles.

Average velocity equals  $\frac{total \ distance}{total \ time}$ .

**a.** What's the average velocity from t = 4 to t = 5? **The answer is 27 miles/hour.** 

Average velocity<sub>4 to 5</sub> = 
$$\frac{s(5) - s(4)}{5 - 4}$$
  
=  $\frac{3 \cdot 5^2 - 3 \cdot 4^2}{1}$   
= 27  $\frac{\text{miles}}{\text{hour}}$ 

**b.** What's the average velocity from t = 4 to t = 4.1? **The answer is 24.3 miles/hour.** 

Average velocity<sub>4 to 4.1</sub> = 
$$\frac{s(4.1) - s(4)}{4.1 - 4}$$
  
=  $\frac{3 \cdot 4.1^2 - 3 \cdot 4^2}{0.1}$   
= 24.3  $\frac{\text{miles}}{\text{hour}}$ 

**c.** What's the average velocity from t = 4 to t = 4.01? **The answer is 24.03 miles/hour.** 

Average velocity<sub>4 to 4.01</sub> = 
$$\frac{s(4.01) - s(4)}{4.01 - 4}$$
  
=  $\frac{3 \cdot 4.01^2 - 3 \cdot 4^2}{0.01}$   
= 24.03  $\frac{\text{miles}}{\text{hour}}$ 

For the position function in Problem 11, what's the instantaneous velocity at t = 4? The answer is 24 miles/hour.

Problem 8 gives you the derivative of this parabola, f'(x) = 6x. The position function in this problem is the same except for different variables, so its derivative is s'(t) = 6t.

Plug in 4 for *t*, and you get  $s'(4) = 24 \frac{\text{miles}}{\text{hour}}$ . Notice how the average velocities in Problem 11 get closer and closer to  $24 \frac{\text{miles}}{\text{hour}}$  as the total travel time gets less and less and the ending time homes in on t = 4. That's precisely how the difference quotient works as *h* shrinks to zero.

- » Boning up on basic derivative rules
- » Producing your quota of product and quotient problems
- » Joining the chain rule gang
- » Achieving higher order differentiation

## Chapter 6 Rules, Rules, Rules: The Differentiation Handbook

hapter 5 gives you the meaning of the derivative. In this chapter, you practice rules for finding derivatives. But before you practice the following rules, you may want to go to the online Cheat Sheet for Calculus For Dummies, 2nd Edition (www.dummies.com/cheat sheet/calculus), or to your calc text to review and memorize basic derivatives. For example, you need to know that the derivative of sine is cosine.

## **Rules for Beginners**

Okay, now that you've got the memorization stuff taken care, you can begin working with some rules that involve more than just memorizing the answer.



First, there's the rule for the derivative of a constant: The derivative of a constant is zero. All right — this one's also just memorization.



And then there's the power rule: To find the derivative of a variable raised to a power, bring the power in front — multiplying it by the coefficient, if there is one — and then reduce the power by one.



What's the derivative of  $5x^3$ ?

•  $15x^2$ .

#### 1. Bring the power in front, multiplying it by the coefficient.

That first step gives you  $15x^3$ . Note that this does not equal  $5x^3$  so you should not put an equal sign in front of it. In fact, there's no reason to write this interim step down at all. I do it simply to make the process clear.

#### 2. Reduce the power by one.

This gives you the final answer of  $15x^2$ .

1	What's the derivative of $f(x) = 8$ ?	2	What's the derivative of $g(x) = \pi^3$ ?
3	What's the derivative of $g(x) = k \sin \frac{\pi}{2} \cos(2\pi)$	4	For $f(x) = 5x^4$ , $f'(x) = ?$
	What's the derivative of $g(x) = k \sin \frac{\pi}{2} \cos(2\pi)$ , where <i>k</i> is a constant?	4	ror r(x) = 5x, $r(x) = :$

5 For 
$$g(x) = \frac{-x^2}{10}$$
, what's  $g'(x)$ ?  
6 Find y' if  $y = \sqrt{x^{-5}}$   $(x > 0)$ .  
7 What's the derivative of  $s(t) = 7t^6 + t + 10$ ?  
8 Find the derivative for  $y = (x^3 - 6)^{\frac{3}{2}}$ .

## Giving It Up for the Product and Quotient Rules

Now that you've got the easy stuff down, I'm sure you're dying to get some practice with advanced differentiation rules. The product rule and the quotient rule give you the derivatives for the product of two functions and the quotient of two functions, respectively and obviously.



The product rule is a snap. The derivative of a product of two functions, (*first*)(second), equals (first)'(second) + (first)(second)'.

The quotient rule is also a piece of cake. The derivative of a quotient of two functions,  $\frac{(first)}{(second)}$ , equals  $\frac{(first)'(second)-(first)(second)'}{(second)^2}$ .




Here's a good way to remember the quotient rule. When you read a product, you read from left to right, and when you read a quotient, you read from top to bottom. So just remember that the quotient rule, like the product rule, works in the natural order in which you read, beginning with the derivative of the first thing you read. For some mysterious reason, many textbooks give the quotient rule in a different form that's harder to remember. Learn it the way I've written it above, beginning with (*first*)'. That's the easiest way to remember it. Also note that when the two rules are written as they are above, the numerator of the quotient rule looks exactly like the product rule, except that there's a minus sign instead of a plus sign.

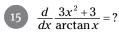
EXAMPLE  
Q. 
$$\frac{d}{dx}(x^2 \sin x) = ?$$
  
A.  $\frac{d}{dx}(x^2 \sin x) = (x^2)'(\sin x) + (x^2)(\sin x)'$   
 $= 2x \sin x + x^2 \cos x$   
Q.  $\frac{d}{dx}\frac{x^2}{(\sin x)} = ?$   
A.  $\frac{d}{dx}\frac{x^2}{(\sin x)} = \frac{(x^2)'(\sin x) - (x^2)(\sin x)'}{(\sin x)^2}$   
 $= \frac{2x \sin x - x^2 \cos x}{\sin^2 x}$ 

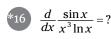
One more thing: I've purposely designed this example to resemble the product rule example, so you can see the similarity between the quotient rule numerator and the product rule.

9  $\frac{d}{dx}(x^3\cos x) = ?$ 

10  $\frac{d}{dx}(\sin x \tan x) = ?$ 







## Linking Up with the Chain Rule

The chain rule is probably the trickiest among the advanced rules, but it's really not that bad at all if you focus clearly on what's going on. Most of the basic derivative rules have a plain old x as the argument (or input variable) of the function. For example,  $f(x) = \sqrt{x}$ ,  $\sin x$ , and  $y = e^x$  all have just x as the argument.



REMEMBER

When the argument of a function is anything other than a plain old x, such as  $y = \sin(x^2)$  or  $\ln 10^x$  (as opposed to  $\ln x$ ), you've got a chain rule problem.

Here's what you do. You simply apply the derivative rule that's appropriate to the outer function, temporarily ignoring the not-a-plain-old-x argument. Then multiply that result by the derivative of the argument. That's all there is to it.



**Q.** What's the derivative of  $y = \sin(x^3)$ ?

- EXAMPLE **A.**  $y' = 3x^2 \cos(x^3)$ .
  - 1. Temporarily think of the argument,  $x^3$ , as a *glob*.

So, you've got  $y = \sin(glob)$ .

2. Use the regular derivative rule.

```
y = \sin(glob), so
```

$$y' = \cos(glob)$$

(This is only a provisional answer, so the "=" sign is false — egad! The math police are going to pull me over.)

## 3. Multiply this by the derivative of the argument.

 $y' = \cos(glob) \cdot glob'$ 

#### 4. Get rid of the glob.

The glob equals  $x^3$  so glob' equals  $3x^2$ .

 $y' = \cos(x^3) \cdot 3x^2$  $= 3x^2 \cos(x^3)$ 

- **Q.** What's the derivative of  $y = \sin^4(x^3)$ ? You have to use the chain rule twice for this one.
- **A.** The answer is  $12x^2 \sin^3(x^3) \cos(x^3)$ .
  - Rewrite sin<sup>4</sup> (x<sup>3</sup>) to show what it really means: (sin(x<sup>3</sup>))<sup>4</sup>.
  - 2. The outermost function is the 4th power function, so use the derivative rule for  $stuff^4$  that's  $4stuff^3$  then multiply that by the derivative of the inside stuff,  $\sin(x^3)$ .

$$y' = 4\left(\sin\left(x^3\right)\right)^3 \cdot \left(\sin\left(x^3\right)\right)'$$

With chain rule problems, always work *from the outside, in.* 

To get the derivative of sin (x<sup>3</sup>), use the derivative rule for sin (glob), and then multiply that by glob'.

$$=4\left(\sin\left(x^{3}\right)\right)^{3}\cdot\cos\left(x^{3}\right)\cdot\left(x^{3}\right)'$$

4. The derivative of x<sup>3</sup> is 3x<sup>2</sup>, so you have

$$=4\left(\sin\left(x^3\right)\right)^3\cdot\cos\left(x^3\right)\cdot 3x^2$$

5. To simplify, rewrite the *sine* power and move the  $3x^2$  to the front.

$$=12x^2\sin^3(x^3)\cdot\cos(x^3)$$


That's a wrap.

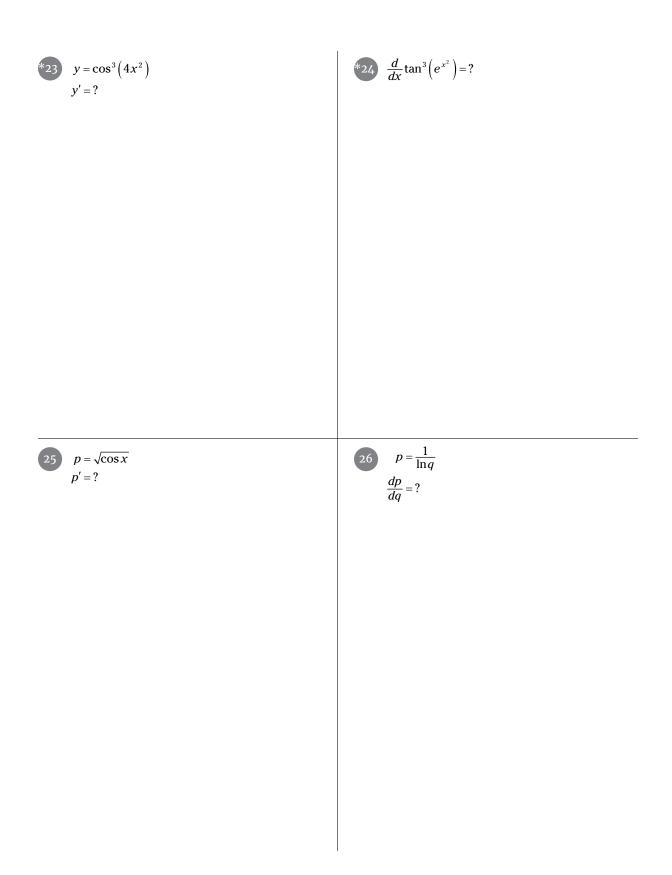
With chain rule problems, never use more than one derivative rule per step. In other words, when you do the derivative rule for the outermost function, don't touch the inside stuff! Only in the next step do you multiply the outside derivative by the derivative of the inside stuff.

 $17 \quad f(x) = \sin(x^2)$ 

f'(x) = ?

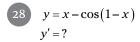
18 
$$g(x) = \sin^3 x$$
  
 $g'(x) = ?$ 







27  $f(x) = \ln \frac{1}{x}$ . What's f'(x) at the point  $(5, -\ln 5)$ ?



## What to Do with Y's: Implicit Differentiation

You use implicit differentiation when your equation isn't in "y =" form, such as  $\sin(y^2) = x^3 + 5y^3$ , and it's impossible to solve for y. If you can solve for y, implicit differentiation will still work, but it's not necessary.

Implicit differentiation problems are chain rule problems in disguise. Here's what I mean. You know that the derivative of  $\sin x$  is  $\cos x$ , and that according to the chain rule, the derivative of  $\sin(x^3)$  is  $\cos(x^3) \cdot (x^3)$ . You would finish that problem by doing the derivative of  $x^3$ , but I have a reason for leaving the problem unfinished here.

To do implicit differentiation, all you do (sort of) is every time you see a "y" in a problem, you treat it like the  $x^3$  is treated above. Thus, because the derivative of  $\sin(x^3)$  is  $\cos(x^3) \cdot (x^3)'$ , the derivative of  $\sin y$  is  $\cos y \cdot y'$ . Then, after doing the differentiation, you just solve for y' so that you get y' = something.

By the way, I used "y" in the preceding explanation, but that's not the whole story. Consider that  $y' = 20x^3$  is the same as  $\frac{dy}{dx} = 20x^3$ . It's the variable on the top that you apply implicit differentiation to. This is typically y, but it could be any other variable. And it's the variable on the bottom that you treat the ordinary way. This is typically x, but it could also be any other variable.



**Q.** If  $y^3 + x^3 = \sin y + \sin x$ , find  $\frac{dy}{dx}$ .

$$A. \quad y' = \frac{\cos x - 3x^2}{3y^2 - \cos y}$$

1. Take the derivative of all four terms, using the chain rule for terms containing *y* and using the ordinary method for terms containing *x*.

 $3y^2 \cdot y' + 3x^2 = \cos y \cdot y' + \cos x$ 

 Move all terms containing y' to the left side and all other terms to the right side.

 $3y^2 \cdot y' - \cos y \cdot y' = \cos x - 3x^2$ 

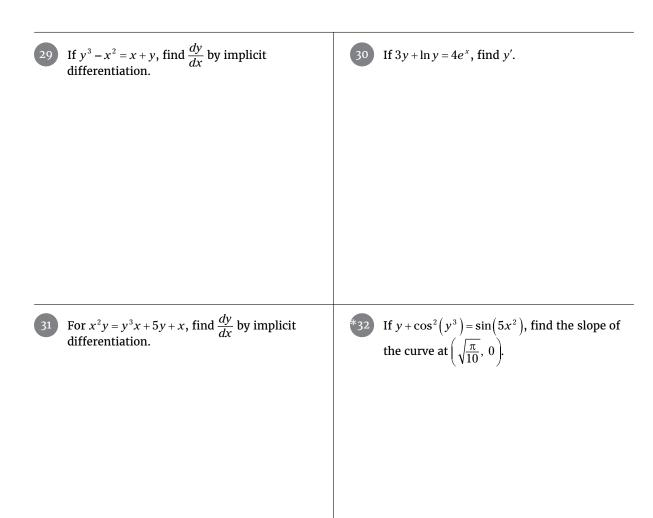
3. Factor out y'.

$$y'(3y^2 - \cos y) = \cos x - 3x^2$$

4. Divide.

$$y' = \frac{\cos x - 3x^2}{3y^2 - \cos y}$$

That's your answer. Note that this derivative — unlike ordinary derivatives — contains y's as well as x's.





### 33 If $8y + 5x^2 = \tan y$ , find $\frac{dy}{dx}$ .



Find the slope of the line tangent to the circle  $x^2 + y^2 = 5$  at the point (2, 1).

35 If  $3y^4 + 5x = x^3 + y^{-3}$ , find  $\frac{dy}{dx}$ .



Find the slope of the normal line to the ellipse  $3x^2 + y^2 = 19$  at the point (1, -4).

# **Getting High on Calculus: Higher Order Derivatives**

You often need to take the derivative of a derivative, or the derivative of a derivative of a derivative, and so on. In the next two chapters, you see a few applications. For example, a second derivative tells you the acceleration of a moving body. To find a higher order derivative, you just treat the first derivative as a new function and take its derivative in the ordinary way. You can keep doing this indefinitely.



37 For  $y = x^4$ , find the 1st through 6th derivatives. Extra credit: What's the 2,015th derivative?



38 For  $y = x^5 + 10x^3$ , find the 1st, 2nd, 3rd, and 4th derivatives.

1		~	
e	3	9	
٧			2

For  $y = \sin x + \cos x$ , find the 1st through 6th derivatives.

40 For  $y = \cos(x^2)$ , find the 1st, 2nd, and 3rd derivatives.

41 For  $y = \frac{8^x}{(\ln 8)^3}$ , find the 6th derivative.



\*42 For  $y = \tan x$ , find the 4th derivative.

### **Solutions for Differentiation Problems**

1) f(x) = 8; f'(x) = 0.

The derivative of any constant is zero.

$$\left( \right) g(x) = \pi^{3}; g'(x) = 0.$$



Don't forget that even though  $\pi$  sort of looks like a variable (and even though other Greek letters like  $\theta$ ,  $\alpha$ , and  $\omega$  are variables),  $\pi$  is a number (roughly 3.14) and behaves like any other number. The same is true of  $e \approx 2.718$ . And when doing derivatives, constants like *c* and *k* also behave like ordinary numbers.

Because  $\pi$  is just a number,  $\pi^3$  is also just a number.  $g(x) = \pi^3$  is, therefore, a horizontal line with a slope and a derivative of zero.

 $(3) g(x) = k \sin \frac{\pi}{2} \cos 2\pi$  (where k is a constant); g'(x) = 0.

If you feel bored because the first few problems were so easy, just enjoy it; it won't last.

$$(4) f(x) = 5x^4; f'(x) = 20x^3.$$

Bring the 4 in front and multiply it by the 5, and at the same time reduce the power by 1, from 4 to 3:  $f'(x) = 20x^3$ . Notice that the coefficient 5 has no effect on how you do the derivative in the following sense: You could ignore the 5 temporarily, do the derivative of  $x^4$  (which is  $4x^3$ ), and then put the 5 back where it was and multiply it by 4.

(5) 
$$g(x) = \frac{-x^3}{10}; g'(x) = -\frac{3}{10}x^2$$
 or  $-\frac{3x^2}{10}$ .

You can just write down the derivative without showing any work (bring the 3 in front of the *x*, reduce the power 3 to a 2, and the 10 sits there doing nothing):

$$g'(x) = \frac{-3x^2}{10}$$

But if you want to do it more methodically, it works like this:

- 1. Rewrite  $\frac{-x^3}{10}$  so you can see an ordinary coefficient:  $-\frac{1}{10}x^3$ .
- 2. Bring the 3 in front, multiply, and reduce the power by 1.

$$g'(x) = -\frac{3}{10}x^2$$

This is the same, of course, as  $-\frac{3x^2}{10}$ . **6**  $y = \sqrt{x^{-5}}$   $(x > 0); y' = -\frac{5}{2}x^{-7/2}$ .

Rewrite with an exponent  $\left(\sqrt{x^{-5}} = x^{-5/2}\right)$  and finish like Problem 5: Bring the power in front and reduce the power by one:  $-\frac{5}{2}x^{-7/2}$ .

To write your answer without a negative power, you write  $y' = -\frac{5}{2x^{7/2}}$  or  $y' = \frac{-5}{2x^{7/2}}$ . Or you can write your answer without a fraction power, to wit:  $y' = -\frac{5}{2\sqrt{x^7}}$  or  $\frac{-5}{2\sqrt{x^7}}$  or  $-\frac{5}{2(\sqrt{x})^7}$  or  $\frac{-5}{2(\sqrt{x})^7}$ . You say "po-*tay*-to"; I say "po-*tah*-to." **7**  $s(t) = 7t^6 + t + 10$ ;  $s'(t) = 42t^5 + 1$ .



Note that the derivative of plain old t or plain old x (or any other variable) is simply 1. In a sense, this is the simplest of all derivative rules, not counting the derivative of a constant. Yet for some reason, many people get it wrong. This is simply an example of the power rule: x is the same as  $x^1$ , so you bring the 1 in front and reduce the power by 1, from 1 to 0. That gives you  $1x^0$ . But because anything to the 0 power equals 1, you have 1 times 1, which of course is 1.

8 
$$y = (x^3 - 6)^2$$
;  $y' = 6x^5 - 36x^2$ 

FOIL and then take the derivative.

$$y = (x^{3} - 6)(x^{3} - 6)$$
  
=  $x^{6} - 12x^{3} + 36$   
 $y' = 6x^{5} - 36x^{2}$ 

$$\int \frac{d}{dx} \left( x^3 \cos x \right) = 3x^2 \cos x - x^3 \sin x.$$

Remember that  $\frac{d}{dx}\cos x = -\sin x$ . For a great mnemonic to help you remember the derivatives of the other four trig functions, check out Chapter 17.

$$\frac{d}{dx}(x^3\cos x) = (x^3)'(\cos x) + (x^3)(\cos x)$$
$$= 3x^2\cos x + x^3(-\sin x)$$
$$= 3x^2\cos x - x^3\sin x$$

 $\frac{d}{dx}(\sin x \tan x) = \sin x + \sec x \tan x.$ 

A helpful rule: 
$$\frac{d}{dx} \tan x = \sec^2 x$$
.  
 $\frac{d}{dx} (\sin x \tan x) = (\sin x)' (\tan x) + (\sin x) (\tan x)'$   
 $= \cos x \tan x + \sin x \sec^2 x$   
 $= \sin x + \sec x \tan x$ 

$$\frac{d}{dx}(5x^3\ln x) = 5x^2(3\ln x+1).$$

Another helpful rule:  $\frac{d}{dx} \ln x = \frac{1}{x}$ .

REMEMBER

When doing this derivative, you can deal with the "5" in two ways. First, you can ignore it temporarily, do the differentiating, then multiply your answer by 5. (If you do it this way, don't forget that the "5" multiplies the entire derivative, not just the first term.) The second way is probably easier and better: Just make the "5" part of the first function. To wit:

$$\frac{d}{dx}(5x^{3}\ln x) = (5x^{3})'(\ln x) + (5x^{3})(\ln x)'$$
$$= 15x^{2}\ln x + 5x^{3} \cdot \frac{1}{x}$$
$$= 15x^{2}\ln x + 5x^{2} \text{ or}$$
$$= 5x^{2}(3\ln x + 1)$$

 $\overset{(*12)}{=} \frac{d}{dx} \left( x^2 e^x \ln x \right) = e^x \ln x \left( x^2 + 2x \right) + x e^x.$ 

This is a challenge problem because, as you've probably noticed, there are three functions in this product instead of two. But it's a piece o' cake. Just make it two functions: either  $(x^2e^x)(\ln x) \operatorname{or} (x^2)(e^x \ln x)$ . Take your pick.



A handy rule: (Note that  $e^x$  and its multiples [like  $4e^x$ ] are the only functions that are their own derivatives.)

**REMEMBER** 1. Rewrite this "triple function" as the product of two functions.

$$=\frac{d}{dx}\left(x^2e^x\right)\left(\ln x\right)$$

2. Apply the product rule.

$$\frac{d}{dx}\left(x^{2}e^{x}\right)\left(\ln x\right) = \left(x^{2}e^{x}\right)'\left(\ln x\right) + \left(x^{2}e^{x}\right)\left(\ln x\right)'$$

3. Apply the product rule separately to  $(x^2 e^x)'$ , then substitute the answer back where it belongs.

$$(x^2e^x)' = (x^2)'(e^x) + (x^2)(e^x)'$$
$$= 2xe^x + x^2e^x$$

4. Complete the problem as shown in Step 2.

$$(x^{2}e^{x})'(\ln x) + (x^{2}e^{x})(\ln x)' = (2xe^{x} + x^{2}e^{x})(\ln x) + (x^{2}e^{x}) \cdot \frac{1}{x}$$
  
=  $2xe^{x}\ln x + x^{2}e^{x}\ln x + xe^{x}$  or  
=  $x^{2}e^{x}\ln x + 2xe^{x}\ln x + xe^{x}$  or  
=  $xe^{x}(x\ln x + 2\ln x + 1)$  or  
=  $e^{x}\ln x(x^{2} + 2x) + xe^{x}$ 

You say "pa-*ja*-mas"; I say "pa-*jah*-mas."

$$\begin{array}{r} \begin{array}{c} \begin{array}{c} 13 \end{array} \quad \frac{d}{dx} \frac{x^{3}}{\cos x} = \frac{3x^{2}\cos x + x^{3}\sin x}{\cos^{2}x} \\ \\ \\ \frac{d}{dx} \frac{x^{3}}{\cos x} = \frac{\left(x^{3}\right)^{\prime} (\cos x) - \left(x^{3}\right) (\cos x)^{\prime}}{(\cos x)^{2}} \\ \\ \\ = \frac{3x^{2}\cos x - x^{3} (-\sin x)}{\cos^{2}x} \\ \\ \\ = \frac{3x^{2}\cos x + x^{3}\sin x}{\cos^{2}x} \end{array}$$

$$\frac{d}{dx} \frac{\cos x}{e^x} = \frac{(\cos x)'(e^x) - (\cos x)(e^x)'}{(e^x)^2}$$
$$= \frac{-e^x \sin x - e^x \cos x}{e^{2x}}$$
$$= \frac{-\sin x - \cos x}{e^x}$$
  
15)  $\frac{d}{dx} \frac{3x^2 + 3}{\arctan x} = \frac{6x \arctan x - 3}{\arctan^2 x}$ .  
A handy-dandy rule:  $\frac{d}{dx} \arctan x = \frac{1}{1 + x^2}$ .  
REMEMBER  $\frac{d}{dx} \frac{3x^2 + 3}{\arctan x} = \frac{(3x^2 + 3)'(\arctan x) - (3x^2 + 3)(\arctan x)'}{(\arctan x)^2}$ 
$$= \frac{6x \arctan x - (3x^2 + 3)(\frac{1}{x^2 + 1})}{\arctan^2 x}$$
$$= \frac{6x \arctan x - 3}{\arctan^2 x}$$



To remember the derivatives of the inverse trig functions, notice that the derivative of each co-function (*arccosine*, *arccotangent*, and *arccosecant*) is the negative of its corresponding function. So, you really only need to memorize the derivatives of *arcsin*, *arctan*, and *arcsec*. These three have a 1 in the numerator. The two that contain the letter "s," *arcsin* and *arcsec*, contain a square root in the denominator and also a subtraction sign:  $\frac{d}{dx} \arcsin x = \frac{1}{\sqrt{1-x^2}}$ ,  $\frac{d}{dx} \arccos x = \frac{1}{|x|\sqrt{x^2-1}}$ . Arctan has no "s," so no square root and no subtraction sign (it has

an addition sign instead).

$$\frac{d}{dx}\frac{\sin x}{x^{3}\ln x} = \frac{x\cos x\ln x - 3\sin x\ln x - \sin x}{x^{4}(\ln x)^{2}}.$$

$$\frac{d}{dx}\frac{\sin x}{x^{3}\ln x} = \frac{(\sin x)'(x^{3}\ln x) - (\sin x)(x^{3}\ln x)'}{(x^{3}\ln x)^{2}}$$

$$= \frac{(\cos x)(x^{3}\ln x) - (\sin x)\overline{((x^{3})'(\ln x) + (x^{3})(\ln x)')}}{x^{6}(\ln x)^{2}}$$

$$= \frac{x^{3}\cos x\ln x - (\sin x)(3x^{2}\ln x + (x^{3})(\frac{1}{x}))}{x^{6}(\ln x)^{2}}$$

$$= \frac{x^{3}\cos x\ln x - 3x^{2}\sin x\ln x - x^{2}\sin x}{x^{6}(\ln x)^{2}}$$

$$= \frac{x\cos x\ln x - 3\sin x\ln x - \sin x}{x^{4}(\ln x)^{2}}$$

**17**  $f(x) = \sin(x^2); f'(x) = 2x\cos(x^2).$ 

Because the argument of the sine function is something other than a plain old x, this is a chain rule problem. Just use the rule for the derivative of sine, not touching the inside stuff, and then multiply your result by the derivative of  $x^2$ .

$$f'(x) = \cos(x^2) \cdot 2x$$
$$= 2x\cos(x^2)$$

(18)  $g(x) = \sin^3 x; g'(x) = 3 \sin^2 x \cos x.$ 

Rewrite  $\sin^3 x$  as  $(\sin x)^3$  so that it's clear that the outermost function is the cubing function. By the chain rule, the derivative of *stuff*<sup>3</sup> is  $3stuff^2 \cdot stuff'$ . The *stuff* here is  $\sin x$  and thus *stuff'* is  $\cos x$ . So your final answer is  $3(\sin x)^2 \cdot \cos x$ , or  $3\sin^2 x \cos x$ .

(19) 
$$s(t) = \tan(\ln t); s'(t) = \sec^2(\ln t) \cdot \frac{1}{t} \text{ or } \frac{\ln t}{t \cos^2 t}$$

The derivative of  $\tan x$  is  $\sec^2 x$ , so the derivative of  $\tan(lump)$  is  $\sec^2(lump) \cdot lump'$ . You better know by now that the derivative of  $\ln t$  is  $\frac{1}{t}$ , so your final result is  $\sec^2(\ln t) \cdot \frac{1}{t}$ .

**20**) 
$$y = e^{4x^3}$$
;  $y' = 12x^2e^{4x^3}$ .

The derivative of  $e^x$  is  $e^x$ , so by the chain rule, the derivative of  $e^{glob}$  is  $e^{glob} \cdot glob'$ . So  $y' = e^{4x^3} \cdot 12x^2$ , or  $12x^2e^{4x^3}$ .

\*21) 
$$f(x) = x^4 \sin^3 x$$
;  $f'(x) = 4x^3 \sin^3 x + 3x^4 \sin^2 x \cos x$ .

This problem involves both the product rule and the chain rule. Which do you do first? Note that the chain rule part of this problem,  $\sin^3 x$ , is one of the two things being multiplied, so it is part of — or sort of *inside* — the product. And, like with pure chain rule problems, with problems involving more than one rule, you work from outside, in. So here you begin with the product rule. The following tip gives you another way to look at it.



If you're not sure about the order of the rules in a complicated derivative problem, imagine that you plugged a number into x in the original function and had to compute the answer. Your *last* computation tells you where to start. If, for example, you plugged 2 into  $x^4 \sin^3 x$ , you would compute  $2^4$  then sin2, then you'd cube that to get  $\sin^3 2$ , and, finally, you'd multiply  $2^4$  by  $\sin^3 2$ . Because your final step was *multiplication*, you begin with the *product* rule.

$$f(x) = x^{4} \sin^{3} x$$
  
=  $(x^{4})(\sin^{3} x)$   
$$f'(x) = (x^{4})'(\sin^{3} x) + (x^{4})(\sin^{3} x)'$$
 (product rule)

Use the chain rule to solve  $(\sin^3 x)'$ , then go back and finish the problem.  $\sin^3 x$  means  $(\sin x)^3$  and that's *stuff*<sup>3</sup>. The derivative of *stuff*<sup>3</sup> is 3*stuff*<sup>2</sup> · *stuff*', so the derivative of  $(\sin x)^3$  is  $3(\sin x)^2 \cdot \cos x$ . Now continue the solution.

$$f'(x) = (x^4)'(\sin^3 x) + (x^4) \cdot 3(\sin x)^2 \cos x$$
  
= 4x<sup>3</sup> sin<sup>3</sup> x + 3x<sup>4</sup> sin<sup>2</sup> x cos x

$$\overset{\text{(*22)}}{=} g(x) = \frac{(\ln x)^2}{5x - 4}; g'(x) = \frac{2\ln x}{x(5x - 4)} - \frac{5(\ln x)^2}{(5x - 4)^2}.$$

Here you have the chain rule inside the quotient rule. Start with the quotient rule:

$$g'(x) = \frac{\left(\left(\ln x\right)^2\right)' \left(5x - 4\right) - \left(\ln x\right)^2 \left(5x - 4\right)'}{\left(5x - 4\right)^2}$$

Next, take care of the chain rule solution for  $((\ln x)^2)'$ . You want the derivative of  $glob^2$  — that's  $2glob \cdot glob'$ . So the derivative of  $(\ln x)^2$  is  $2(\ln x)(\frac{1}{x})$ . Now you can finish:

$$g'(x) = \frac{2(\ln x)\left(\frac{1}{x}\right)(5x-4) - (\ln x)^2(5x-4)'}{(5x-4)^2}$$
$$= \frac{(10x-8)(\ln x)\left(\frac{1}{x}\right) - 5(\ln x)^2}{(5x-4)^2}$$
$$= \frac{(10x-8)\ln x - 5x(\ln x)^2}{x(5x-4)^2}$$
$$= \frac{2\ln x}{x(5x-4)} - \frac{5(\ln x)^2}{(5x-4)^2}$$

\*23  $y = \cos^{3}(4x^{2}); y' = -24x\cos^{2}(4x^{2})\sin(4x^{2}).$ Triply nested!

$$y = \left(\cos\left(4x^2\right)\right)^3$$

The derivative of  $stuff^3$  is  $3stuff^2 \cdot stuff'$ , so you have

$$y' = 3\left(\cos\left(4x^2\right)\right)^2 \cdot \left(\cos\left(4x^2\right)\right)'$$

Now you do the derivative of  $\cos(glob)$ , which is  $-\sin(glob) \cdot glob'$ . Two down, one to go:

$$y' = 3(\cos(4x^{2}))^{2}(-\sin(4x^{2})) \cdot (4x^{2})'$$
  
=  $3\cos^{2}(4x^{2})(-\sin(4x^{2})) \cdot 8x$   
=  $-24x\cos^{2}(4x^{2})\sin(4x^{2})$ 

**\*24** 
$$\frac{d}{dx} \tan^3 e^{x^2} = 6xe^{x^2} \tan^2(e^{x^2}) \sec^2(e^{x^2}).$$

Holy quadrupely nested quadruple nestedness, Batman! This is one for the Riddler.

$$= \frac{d}{dx} \left( \tan\left(e^{x^{2}}\right) \right)^{3}$$


$$= 3 \left( \tan\left(e^{x^{2}}\right) \right)^{2} \cdot \left( \tan\left(e^{x^{2}}\right) \right)^{\prime} \qquad \left( \text{because } \frac{d}{dx} \operatorname{stuff}^{3} = 3 \operatorname{stuff}^{2} \cdot \operatorname{stuff}^{\prime} \right)$$

$$= 3 \tan^{2} \left(e^{x^{2}}\right) \sec^{2} \left(e^{x^{2}}\right) \cdot \left(e^{x^{2}}\right)^{\prime} \qquad \left( \text{because } \frac{d}{dx} \tan\left(g \log b\right) = \sec^{2} \left(g \log b\right) \cdot g \log b^{\prime} \right)$$

$$= 3 \tan^{2} \left(e^{x^{2}}\right) \sec^{2} \left(e^{x^{2}}\right) \cdot e^{x^{2}} \cdot \left(x^{2}\right)^{\prime} \qquad \left( \text{because } \frac{d}{dx} e^{\operatorname{lump}} = e^{\operatorname{lump}} \cdot \operatorname{lump}^{\prime} \right)$$

$$= 3 \tan^{2} \left(e^{x^{2}}\right) \sec^{2} \left(e^{x^{2}}\right) \cdot e^{x^{2}} \cdot 2x$$

$$= 6 x e^{x^{2}} \tan^{2} \left(e^{x^{2}}\right) \sec^{2} \left(e^{x^{2}}\right)$$



© John Wiley & Sons, Inc.

### $25 \quad p' = -\frac{\sin x}{2\sqrt{\cos x}}.$

First, rewrite the original function with a power:  $p = \sqrt{\cos x} = (\cos x)^{1/2}$ .

This works like  $stuff^{1/2}$ , so you use the power rule and then finish, as with all chain rule problems, by multiplying by stuff'.

$$p = stuff^{1/2}$$
$$p' = \frac{1}{2}stuff^{-1/2} \cdot stuff'$$

The *stuff* is  $\cos x$ , and the derivative of the *stuff* is thus  $-\sin x$ . Just plug those in for your final answer:

$$p'=\frac{1}{2}(\cos x)^{-1/2}\cdot(-\sin x)$$

$$\frac{dp}{dq} = -\frac{1}{q \ln q}$$

 $dq = -\frac{1}{q \ln^2 q}$ . You could use the quotient rule for this problem, but you were asked to use the chain rule. To do that, rewrite the original function as a power:  $p = (\ln q)^{-1}$ .

This works like *stuff*<sup>-1</sup>, so you use the power rule then finish by multiplying by *stuff*':

$$p = stuff^{-1}$$
$$\frac{dp}{dq} = -1stuff^{-2} \cdot stuff'$$

The *stuff* is  $\ln q$ , and, thus, *stuff*  $= \frac{1}{q}$ . Plug those in and you're done:

$$\frac{dp}{dq} = -1\big(\ln q\big)^{-2} \cdot \frac{1}{q}$$

27) At  $(5, -\ln 5), f'(x) = -\frac{1}{5}.$ 

This can be modeled by  $\ln(blob)$ , so you use the natural log rule and then finish by multiplying by blob'.

$$f(x) = \ln(blob)$$
$$f'(x) = \frac{1}{blob} \cdot blob$$

The blob is  $\frac{1}{x}$ , or  $x^{-1}$ , so  $blob' = -x^{-2}$ . Now just plug — in and simplify:

$$f'(x) = \frac{1}{\frac{1}{x}} \cdot (-x^{-2}) = -\frac{1}{x}$$

Thus, 
$$f'(5) = -\frac{1}{5}$$
.

$$(28) y' = 1 - \sin(1 - x)$$

The derivative of  $\cos(stuff)$  is  $-\sin(stuff) \cdot stuff'$  so you have

$$y = x - \cos(1-x)$$
  
y' = 1 - (-sin(1-x)(-1))  
= 1 - sin(1-x)

This equals  $1 + \sin(x-1)$ , by the way, which is just slightly easier on the eyes. Do you see why they're equivalent?

- 29 If  $y^3 x^2 = x + y$ , find  $\frac{dy}{dx}$  by implicit differentiation.  $y' = \frac{2x+1}{3y^2-1}$ .
  - 1. Take the derivative of all four terms, using the chain rule (sort of) for all terms containing a *y*.

 $3y^2y' - 2x = 1 + y'$ 

2. Move all terms containing y' to the left, move all other terms to the right, and factor out y'.

$$3y^2y' - y' = 1 + 2x$$
  
 $y'(3y^2 - 1) = 1 + 2x$ 

3. Divide and voilà!

$$y' = \frac{2x+1}{3y^2 - 1}$$

30) If 
$$3y + \ln y = 4e^x$$
, find  $y'$ .  $y' = \frac{4ye^x}{3y+1}$ .  
Follow the steps for Problem 29.  
 $3y' + \frac{1}{y}y' = 4e^x$   
 $y'\left(3 + \frac{1}{y}\right) = 4e^x$   
 $y' = \frac{4e^x}{3 + \frac{1}{y}}$   
 $= \frac{4ye^x}{3y+1}$   
31) For  $x^2y = y^3x + 5y + x$ , find  $\frac{dy}{dx}$  by implicit differentiation.  $y' = \frac{y^3 - 2xy + 1}{-3y^2x + x^2 - 5}$ .  
This time you have two *products* to deal with, so use the product rule for the two products and the regular rules for the other two terms.

$$(x^{2})' y + x^{2}y' = (y^{3})' x + y^{3}x' + 5y' + 1$$
$$2xy + x^{2}y' = 3y^{2}y'x + y^{3} + 5y' + 1$$
$$x^{2}y' - 3y^{2}y'x - 5y' = y^{3} + 1 - 2xy$$
$$y'(x^{2} - 3y^{2}x - 5) = y^{3} + 1 - 2xy$$
$$y' = \frac{y^{3} - 2xy + 1}{-3y^{2}x + x^{2} - 5}$$

**\*32** If  $y + \cos^2(y^3) = \sin(5x^2)$ , find the slope of the curve at  $\left(\sqrt{\frac{\pi}{10}}, 0\right)$ . The slope is zero. You need a slope, so you need the derivative.

$$\underbrace{\frac{y'}{\text{Implicit}}}_{\substack{\text{Implicit}\\ \text{Differentiation}}} + \underbrace{2\cos\left(y^3\right) \cdot \left(-\sin\left(y^3\right)\right) \left(y^3\right)'}_{\substack{\text{Chain Rule}\\ (\text{twice nested})}} = \underbrace{\cos\left(5x^2\right) (10x)}_{\substack{\text{Chain Rule}}}$$
$$y' + 2\cos\left(y^3\right) \cdot \left(-\sin\left(y^3\right)\right) (3y^2y') = 10x\cos\left(5x^2\right)$$
$$y' \left(1 - 6y^2\cos\left(y^3\right)\sin\left(y^3\right)\right) = 10x\cos\left(5x^2\right)$$
$$y' = \frac{10x\cos\left(5x^2\right)}{1 - 6y^2\cos\left(y^3\right)\sin\left(y^3\right)}$$

You need the slope at  $\left(\sqrt{\frac{\pi}{10}}, 0\right)$ , y = 0, so plug those numbers in to the derivative. Actually, you can save yourself some work if you notice that the numerator will equal zero (because  $\cos\left(5\sqrt{\frac{\pi}{10}}^2\right) = 0$ ) and the denominator will equal 1 (because y = 0). Thus, the slope of the curve at this point is zero. (A tangent line with a zero slope is horizontal, and because this tangent line touches the curve where y = 0, the tangent line is the *x* axis.)

$$\begin{array}{l} \textbf{33} \quad \text{If } 8y + 5x^2 = \tan y, \text{ find } \frac{dy}{dx} \cdot \frac{dy}{dx} = \frac{10x}{\sec^2 y - 8} \cdot \\ & 8y + 5x^2 = \tan y \\ & 8y' + 10x = \sec^2 y \cdot y' \\ & 8y' - \sec^2 y \cdot y' = -10x \\ & y' \left(8 - \sec^2 y\right) = -10x \\ & y' \left(8 - \sec^2 y\right) = -10x \\ & y' = \frac{-10x}{8 - \sec^2 y} \\ & = \frac{10x}{\sec^2 y - 8} \end{array}$$

(34) Find the slope of the line tangent to the circle  $x^2 + y^2 = 5$  at the point (2, 1). The slope is -2.

For the slope of the tangent line, you need the derivative, of course, so take the derivative with implicit differentiation:

$$x^{2} + y^{2} = 5$$
  

$$2x + 2yy' = 0$$
  

$$2yy' = -2x$$
  

$$y' = \frac{-2x}{2y} = -\frac{x}{y}$$

To finish, just plug the *x* and *y* coordinates of the point into this derivative:

$$y'_{(2,1)} = -\frac{2}{1} = -2.$$

That's a wrap.

(35) If 
$$3y^4 + 5x = x^3 + y^{-3}$$
, find  $\frac{dy}{dx}$ . The answer is  $\frac{dy}{dx} = \frac{3x^2 - 5}{12y^3 + 3y^{-4}}$ .  
 $3y^4 + 5x = x^3 + y^{-3}$   
 $12y^3y' + 5 = 3x^2 - 3y^{-4}y'$   
 $12y^3y' + 3y^{-4}y' = 3x^2 - 5$   
 $y'(12y^3 + 3y^{-4}) = 3x^2 - 5$   
 $y' = \frac{3x^2 - 5}{12y^3 + 3y^{-4}}$ 

(36) Find the slope of the normal line to the ellipse  $3x^2 + y^2 = 19$  at the point (1, -4). The slope is  $-\frac{4}{3}$ .

When you see "normal line," think "tangent line," and when you see "tangent line" and/or "slope," think "derivative"!

So, get the derivative with implicit differentiation:

$$3x2 + y2 = 19$$
  

$$6x + 2yy' = 0$$
  

$$2yy' = -6x$$
  

$$y' = \frac{-6x}{2y} = -\frac{3x}{y}$$

Plug in the point to get the slope of the tangent line:

$$y'_{(1,-4)} = -\frac{3 \cdot 1}{-4} = \frac{3}{4}$$

Finally, the slope of the normal line is the opposite reciprocal of that, namely,  $-\frac{4}{3}$ . (37) For  $y = x^4$ , find the 1st through 6th derivatives.

$$y' = 4x^{3}$$
  
 $y'' = 12x^{2}$   
 $y''' = 24x$   
 $y^{(4)} = 24$   
 $y^{(5)} = 0$   
 $v^{(6)} = 0$ 

Extra credit:  $y^{(2015)} = 0$ .

**38**) For 
$$y = x^5 + 10x^3$$
 find the 1st, 2nd, 3rd, and 4th derivatives.

$$y' = 5x^4 + 30x^2$$
  
 $y'' = 20x^3 + 60x$   
 $y''' = 60x^2 + 60$   
 $y^{(4)} = 120x$ 

(39) For  $y = \sin x + \cos x$ , find the 1st through 6th derivatives.

$$y' = \cos x - \sin x$$
$$y'' = -\sin x - \cos x$$
$$y''' = -\cos x + \sin x$$
$$y^{(4)} = \sin x + \cos x$$
$$y^{(5)} = \cos x - \sin x$$
$$y^{(6)} = -\sin x - \cos x$$

Notice that the 4th derivative equals the original function, the 5th derivative equals the 1st, and so on. This cycle of four functions repeats ad infinitum.

(40) For  $y = \cos(x^2)$ , find the 1st, 2nd, and 3rd derivatives.

$$y = \cos(x^{2})$$
  

$$y' = -2x \sin(x^{2}) \quad (\text{chain rule})$$
  

$$y'' = (-2x)' (\sin(x^{2})) + (-2x) (\sin(x^{2}))' \quad (\text{product rule})$$
  

$$= -2\sin(x^{2}) - 2x \cos(x^{2}) 2x \quad (\text{chain rule})$$
  

$$= -2\sin(x^{2}) - 4x^{2}\cos(x^{2})$$
  

$$y''' = -2\cos(x^{2}) 2x - \left( (4x^{2})' (\cos(x^{2})) + (4x^{2}) (\cos(x^{2}))' \right) \right)$$
  

$$= -4x \cos(x^{2}) - (8x \cos(x^{2}) + 4x^{2} (-\sin(x^{2}) 2x))$$
  

$$= -4x \cos(x^{2}) - 8x \cos(x^{2}) + 8x^{3} \sin(x^{2})$$
  

$$= -4x \cos(x^{2}) - 8x \cos(x^{2}) + 8x^{3} \sin(x^{2})$$
  

$$= 8x^{3} \sin(x^{2}) - 12x \cos(x^{2})$$
  
(41) For  $y = \frac{8^{x}}{(\ln 8)^{3}}$ , find the 6th derivative.  $(\ln 8)^{3} 8^{x}$ .  

$$y = \frac{8^{x}}{(\ln 8)^{3}} = \frac{1}{(\ln 8)^{3}} 8^{x}$$

I've rewritten the function this way simply to emphasize that while the  $\frac{1}{(\ln 8)^3}$  may look a bit advanced, it's just a number and just a coefficient. As such, it just sits there and has no effect on how you differentiate. The derivative of  $8^x$  is  $8^x \ln 8$ , so . . .

$$y = \frac{1}{(\ln 8)^3} 8^x$$
$$y' = \frac{1}{(\ln 8)^3} 8^x \ln 8 = \frac{1}{(\ln 8)^2} 8^x$$
$$y'' = \frac{1}{(\ln 8)^2} 8^x \ln 8 = \frac{1}{\ln 8} 8^x$$
$$y''' = \frac{1}{\ln 8} 8^x \ln 8 = 8^x$$
$$y^{(4)} = 8^x \ln 8 = (\ln 8) 8^x$$
$$y^{(5)} = (\ln 8) 8^x \ln 8 = (\ln 8)^2 8^x$$
$$y^{(6)} = (\ln 8)^2 8^x \ln 8 = (\ln 8)^3 8^x$$

Is that a thing of beauty or what? (To best see the pattern of this series of derivatives, look at the far right of each line above.)

(\*42) For  $y = \tan x$ , find the 4th derivative. 8 sec<sup>2</sup> x tan<sup>3</sup> x + 16 sec<sup>4</sup> x tan x.

 $y = \tan x$ 

The first derivative is a memorized rule:

 $y' = \sec^2 x$ 

For the second derivative, you use the chain rule:

 $y'' = 2\sec x \cdot \sec x \tan x = 2\sec^2 x \tan x$ 

The third derivative is a product rule problem where you use the chain rule for one of the product rule derivatives:

 $y'' = 2 \sec^2 x \tan x$  $y''' = 2 \left( 2 \sec x \cdot \sec x \tan x \cdot \tan x + \sec^2 x \cdot \sec^2 x \right)$  $= 4 \sec^2 x \tan^2 x + 2 \sec^4 x$ 

Finally, for the fourth derivative, you have a product rule piece with two chain rules inside of it plus another chain rule piece!

$$y''' = 4\sec^{2} x \tan^{2} x + 2\sec^{4} x$$
  

$$y^{(4)} = 4(2\sec x \cdot \sec x \tan x \cdot \tan^{2} x + \sec^{2} x \cdot 2\tan x \cdot \sec^{2} x) + 8\sec^{3} x \cdot \sec x \tan x$$
  

$$= 8\sec^{2} x \tan^{3} x + 8\sec^{4} x \tan x + 8\sec^{4} x \tan x$$
  

$$= 8\sec^{2} x \tan^{3} x + 16\sec^{4} x \tan x$$

Wasn't that fun?

- » Mum's the word: Minimum, maximum, extremum
- » Concavity and inflection points
- » The nasty Mean Value Theorem

# Chapter **7 Analyzing Those Shapely Curves with the Derivative**

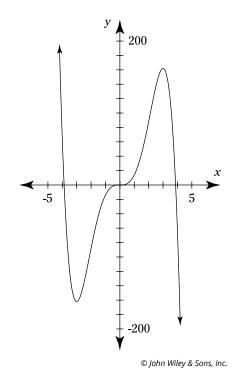
his chapter gives you lots of practice using the derivative to analyze the shape of curves and their significant features and points. *Don't forget:* The derivative tells you the slope of a curve, so any problem involving anything about the slope or steepness of a curve is a derivative problem.

### The First Derivative Test and Local Extrema

One of the most common applications of the derivative employs the simple idea that at the top of a hill or at the bottom of a valley, you're neither going up nor down — at a peak or a valley, the terrain is horizontal. Thus, there's zero steepness there, and the slope — and thus the derivative — equal zero. You can therefore use the derivative to locate the top of a "hill" and the bottom of a "valley," called *local extrema*, on just about any function by setting the derivative of the function equal to zero and solving for x.



Use the first derivative test to determine the location of the local extrema of  $g(x) = 15x^3 - x^5$ . See the following figure.



- **A.** The local min is at (-3, -162), and the local max is at (3, 162).
  - 1. Find the first derivative of g using the power rule.

 $g(x) = 15x^3 - x^5$  $g'(x) = 45x^2 - 5x^4$ 

2. Set the derivative equal to zero and solve for x to get the critical numbers of g.

 $45x^{2} - 5x^{4} = 0$   $5x^{2}(9 - x^{2}) = 0$   $5x^{2}(3 - x)(3 + x) = 0$   $5x^{2} = 0$  or 3 - x = 0 or 3 + x = 0x = 0 or x = 3 or x = -3

If the first derivative was undefined for some *x* values in the domain of *g*, there could be more critical numbers, but because  $g'(x) = 45x^2 - 5x^4$  is defined for all real numbers, 0, 3, -3 is the complete list of critical numbers of *g*.

If *f* is defined at a number *c* and the derivative at x = c is either zero or undefined, then *c* is a critical number of *f*.



- 3. Plot the three critical numbers on a number line, noting that they create four regions (see the figure in Step 5).
- 4. Plug a number from each of the four regions into the derivative, noting whether the results are positive or negative.

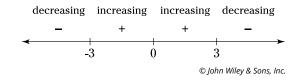
If you've already factored the derivative (see Step 2), it's usually best to use the factored form of the derivative in this step. And all you need to do is note whether the results are positive or negative. There's no need to compute the exact results. To wit . . .

$$g'(x) = 5x^{2}(3-x)(3+x)$$

 $\begin{array}{l} g'(-4) = (Pos.)(Pos.)(Neg.) = Neg.\\ g'(-1) = (Pos.)(Pos.)(Pos.) = Pos.\\ g'(1) = (Pos.)(Pos.)(Pos.) = Pos.\\ g'(4) = (Pos.)(Neg.)(Pos.) = Neg. \end{array}$ 

By the way, a very slight shortcut here is to notice that since g'(x) is an even function, g'(1) must equal g'(-1) and g'(4) must equal g'(-4).

5. Draw a "sign graph." Take your number line and label each region — based on your results from Step 4 — positive (increasing) or negative (decreasing). See the following figure.



This sign graph tells you where the function is increasing (rising as you go from left to right) and where it is decreasing (falling as you go from left to right).

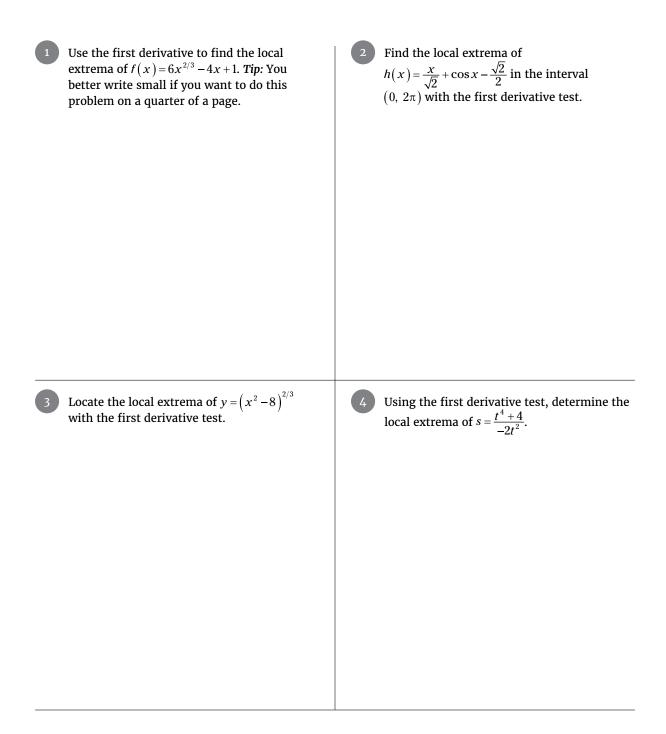
6. Use the sign graph to determine whether there's a local minimum, local maximum, or neither at each critical number.

Because *g* goes down on its way to x = -3 and up after x = -3, it must bottom out at x = -3, so there's a local min there. Conversely, *g* peaks at x = 3 because it rises until x = 3, and then falls. There is thus a local max at x = 3. And because *g* climbs on its way to x = 0 and then climbs further, there is neither a min nor a max at x = 0.

### 7. Determine the *y* values of the local extrema by plugging the *x* values into the original function.

$$g(-3) = 15(-3)^{3} - (-3)^{5}$$
  
= -162  
$$g(3) = 15(3)^{3} - (3)^{5}$$
  
= 162

So the local min is at (-3, -162), and the local max is at (3, 162).



### The Second Derivative Test and Local Extrema

With the second derivative test, you use — can you guess? — the *second* derivative to test for local extrema. The second derivative test is based on the absolutely brilliant idea that the crest of a hill has a hump shape  $(\cap)$  and the bottom of a valley has a trough shape  $(\cup)$ .

After you find a function's critical numbers, you have to decide whether to use the first or the second derivative test to find the extrema. For some functions, the second derivative test is the easier of the two because 1) the second derivative is usually easy to get, 2) you can often plug the critical numbers into the second derivative and do a quick computation, and 3) you will often get non-zero results and thus get your answers without having to do a sign graph and test regions. On the other hand, testing regions on a sign graph (the first derivative test) is also fairly quick and easy, and if the second derivative test fails (see the warning), you'll have to do that anyway. As you do practice problems, you'll get a feel for when to use each test.



If the second derivative equals zero at a particular critical number, the second derivative test fails and you learn nothing about whether there's a local extremum there. When this happens, you have to use the first derivative test to determine whether or not you have a local extremum.



Take the function from the example in the previous section,  $g(x) = 15x^3 - x^5$ , but this time find its local extrema using the second derivative test.

### • The local min is at x = -3 and the local max is at x = 3.

First, you need the second derivative:

$$g(x) = 15x^{3} - x^{5}$$
  

$$g'(x) = 45x^{2} - 5x^{4}$$
  

$$g''(x) = 90x - 20x^{3}$$

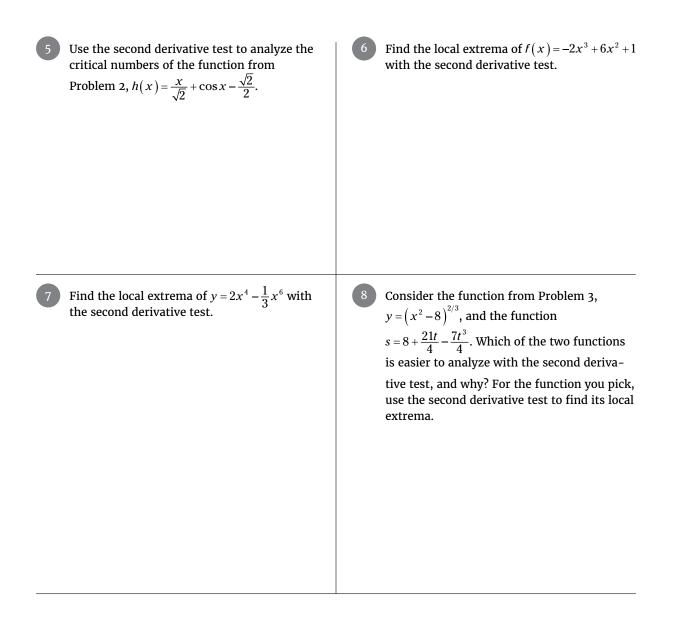
Now all you do is plug in the critical numbers of g from Step 2 of the example in the preceding section:

$$g''(-3) = 270$$
  
 $g''(0) = 0$   
 $g''(3) = -270$ 

The fact that g''(-3) is *positive* tells you that g is concave  $up(\cup)$  at x = -3, and thus that there's a local *min* there. And the fact that g''(3) is *negative* tells you that g is concave  $down(\cap)$  at x = 3, and, therefore, that there's a local *max* there. And, while it may seem that g''(0) = 0 confirms what you figured out previously (that there's neither a min nor a max at x = 0), you actually learn nothing when the second derivative is zero; you have to use the first derivative test instead.



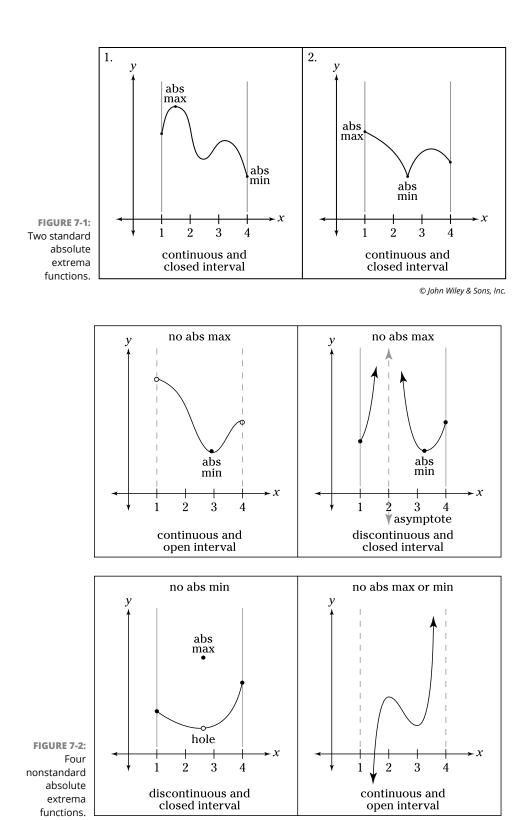
If, like here, you only have one critical point between a local min and a local max (and no discontinuities), it has to be an inflection point. And if you have a single critical number between two known maxes (see Problem 7), the only possibility for the middle critical number is a local min (and vice versa). So in these cases, it really doesn't matter if the second derivative test fails with the middle critical number. If this not-by-the-book reasoning doesn't work for your calc teacher, you might say (with just a touch of sarcasm in your voice), "Oh, so in other words, you've got something against logic and common sense."



# **Finding Mount Everest: Absolute Extrema**

The basic idea in this section is quite simple. Instead of finding all local extrema as in the previous sections (all the peaks and all the valleys), you just want to determine the single highest point and single lowest point along a *continuous* function in some *closed* interval. These *absolute extrema* can occur at a peak or valley or at an edge(s) of the interval. (*Note:* You could have, say, two peaks at the same height so there'd be a tie for the absolute max; but there would still be exactly one y value that's the absolute maximum value on the interval.)

Before you practice with some problems, look at Figure 7-1 to see two standard absolute extrema problems (*continuous* functions on a *closed* interval) and at Figure 7-2 for four strange functions that don't have the standard single absolute max and single absolute min.



© John Wiley & Sons, Inc.



Determine the absolute min and absolute max of  $f(x) = \sqrt{|x|} - x$  in the interval  $\begin{bmatrix} -1, \frac{1}{2} \end{bmatrix}$ .

**A.** The absolute max is 2 and the absolute min is 0.

1. Get all the critical numbers.

The first step is to determine the derivative, set it equal to zero, and solve, but before you can get the derivative, you have to split the function in two to get rid of the absolute value bars:

I. When  $x \ge 0$ ,  $\sqrt{|x|} = \sqrt{x}$  and, thus,

$$f(x) = \sqrt{x} - x$$
$$f'(x) = \frac{1}{2\sqrt{x}} - 1$$
$$0 = \frac{1}{2\sqrt{x}} - 1$$
$$2\sqrt{x} = 1$$
$$x = \frac{1}{4}$$

II. When x < 0,  $\sqrt{|x|} = \sqrt{-x}$  and, thus,

$$f(x) = \sqrt{-x} - x$$
$$f'(x) = \frac{-1}{2\sqrt{-x}} - 1$$
$$0 = \frac{-1}{2\sqrt{-x}} - 1$$
$$2\sqrt{-x} = -1$$

No solution

Now, determine whether the derivative is undefined any-where.

The derivative is undefined at x = 0 because the denominator of the derivative can't equal zero. (If you graph this function [always a good idea], you'll also see the sharp corner at x = 0 and thus know immediately that the derivative is undefined there.) The critical numbers are therefore 0 and  $\frac{1}{4}$ .

2. Compute the function values (the heights) at all the critical numbers.

$$f\left(\frac{1}{4}\right) = \frac{1}{4} \qquad f\left(0\right) = 0$$

It's just a coincidence, by the way, that in both cases the input equals the output.

3. Compute the function values at the two edges of the interval.

$$f(-1) = 2$$
  $f\left(\frac{1}{2}\right) = \left(\frac{\sqrt{2}-1}{2}\right) \approx 0.207$ 

4. The highest of all the function values from Steps 2 and 3 is the absolute max; the lowest of all the values from Steps 2 and 3 is the absolute min.

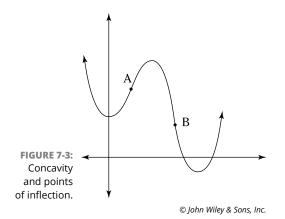
Thus, 2 is the absolute max and 0 is the absolute min.

Note that finding absolute extrema involves less work than finding local extrema because you don't have to use the first or second derivative tests — do you see why? (This particular problem was more involved than usual because of that extra twist in Step 1 involving the absolute value bars.)

9	Find the absolute extrema of $f(x) = \sin x + \cos x$ on the interval $[0, 2\pi]$ .	10	Find the absolute extrema of $g(x) = 2x^3 - 3x^2 - 5$ on the interval [-0.5, 0.5].
11	Find the absolute extrema of $p(x) = (x+1)^{4/5} - 0.5x$ on the interval [-2, 31].	12	Find the absolute extrema of $q(x) = 2\cos(2x) + 4\sin x$ on the interval $\left[-\frac{\pi}{2}, \frac{5\pi}{4}\right]$ .

# Smiles and Frowns: Concavity and Inflection Points

Another purpose of the second derivative is to analyze concavity and points of inflection. (For a refresher, look at Figure 7–3: The section of curve between A and B is concave down — like an upside-down spoon or a frown; the sections on the outsides of A and B are concave up — like a right-side up spoon or a smile; and A and B are inflection points.) A positive second derivative means concave up; a negative second derivative means concave down. And where the concavity switches from up to down or down to up (like at A and B), you have an inflection point, and the second derivative there will (usually) be zero.





All inflection points have a second derivative of zero (if the second derivative exists), but not all points with a second derivative of zero are inflection points. This is no different from "all ships are boats but not all boats are ships." (For example,  $y = x^4$ , which resembles a parabola, has a second derivative equal to zero at the point (0, 0), but that point is *not* an inflection point — it's a local minimum.)

Finally, note that you can have an inflection point where the second derivative is undefined. This occurs when the inflection point has a vertical tangent and in some bizarre curves that you shouldn't worry about that have a weird discontinuity in the second derivative.



Find the intervals of concavity and the inflection points of  $f(x) = 3x^5 - 5x^3 + 10$ . Note that the following solution method is analogous to the method for finding local extrema with the first derivative.

- **A.** *f* is concave down from  $-\infty$  to the inflection point at  $\left(-\frac{\sqrt{2}}{2}, -11.24\right)$ ; concave up from there to the inflection point at (0, 10); concave down from there to the third inflection point at  $\left(\frac{\sqrt{2}}{2}, -8.76\right)$ ; and concave up from there to  $\infty$ .
  - 1. Find the second derivative of f.

$$f(x) = 3x^{5} - 5x^{3} + 10$$
  
$$f'(x) = 15x^{4} - 15x^{2}$$
  
$$f''(x) = 60x^{3} - 30x$$

2. Set the second derivative equal to zero and solve.

$$60x^3 - 30x = 0$$
$$30x(2x^2 - 1) = 0$$

30x = 0 or  $2x^2 - 1 = 0$  x = 0  $2x^2 = 1$   $x^2 = \frac{1}{2}$  $x = \pm \frac{\sqrt{2}}{2}$ 

 Check whether there are any x values where the second derivative is undefined.

There are none, so  $-\frac{\sqrt{2}}{2}$ , 0, and  $\frac{\sqrt{2}}{2}$  are the three second


derivative "critical numbers." (Technically these aren't called critical numbers, but they could be because they work just like first derivative critical numbers.)

# 4. Plot these "critical numbers" on a number line and test the regions.

You can use -1,  $-\frac{1}{2}$ ,  $\frac{1}{2}$ , and 1 as test numbers. Plug these numbers into the factored form of the second derivative (from Step 2). The following figure shows the second derivative sign graph.

$$f''(x) = 30x(2x^2-1)$$

$$f''(-1) = (Neg.)(Pos.) = Neg.$$
  
$$f''(-\frac{1}{2}) = (Neg.)(Neg.) = Pos.$$
  
$$f''(\frac{1}{2}) = (Pos.)(Neg.) = Neg.$$
  
$$f''(1) = (Pos.)(Pos.) = Pos.$$



Because the concavity switches (from down to up or up to down) at all three "critical numbers" and because the second derivative exists at those numbers (from Steps 2 and 3), there are inflection points at those three x values. (If the concavity switches at a point where the second derivative is undefined, you have to check one more thing before concluding that you have an inflection point: whether you can draw a tangent line there. This is the case when the first derivative is defined or there's a vertical tangent.) All cases are covered by a simple rule: If the concavity switches at a point where the curve is smooth, you have an inflection point there.

## 5. Determine the location of the three inflection points.

$$f(x) = 3x^{5} - 5x^{3} + 10$$
$$f\left(-\frac{\sqrt{2}}{2}\right) \approx 11.24$$
$$f(0) = 10$$
$$f\left(\frac{\sqrt{2}}{2}\right) \approx 8.76$$

So *f* is concave down from  $-\infty$  to the inflection point at  $\left(-\frac{\sqrt{2}}{2}, -11.24\right)$ ;

concave up from there to the inflection point at (0, 10); concave down from there to the third inflection point at  $\left(\frac{\sqrt{2}}{2}, \sim 8.76\right)$ ; and, finally, concave up from

Find the intervals of concavity and the inflection points of  $f(x) = -2x^3 + 6x^2 - 10x + 5$ .

14

Find the intervals of concavity and the inflection points of  $g(x) = x^4 - 12x^2$ .

there to  $\infty$ .



Find the intervals of concavity and the inflection points of  $p(x) = \frac{x}{x^2 + 9}$ .

Find the intervals of concavity and the inflection points of  $q(x) = \sqrt[5]{x} - \sqrt[3]{x}$ . You'll want to use your calculator for this one.

# The Mean Value Theorem: Go Ahead, Make My Day

The *Mean Value Theorem* is based on an incredibly simple idea. Say you go for a one-hour drive and travel 50 miles. Your average speed, of course, would be 50 mph. The Mean Value Theorem says that there must be at least one point during your trip when your speed was exactly 50 mph. But you don't need a fancy-pants calculus theorem to tell you that. It's just common sense. If you went slower than 50 mph the whole way, you couldn't average 50. And if you went faster than 50 the whole way (this assumes you're going faster than 50 at your starting point), your average speed would be greater than 50. The only way to average 50 is to go exactly 50 the whole way or to go slower than 50 sometimes and faster than 50 at other times. In the former case, the theorem is obviously satisfied because you're driving at exactly 50 at every point in time. And in the latter case, the theorem is also satisfied because when you speed up or slow down from going slower than 50 to going faster than 50 (or vice versa), you have to hit exactly 50 mph at some point — you can't jump, say, from 49 mph one moment to 51 mph the next moment — your speed has to slide up (or down) and hit precisely 50 mph at some point in time.

With the Mean Value Theorem, you figure an average rate or slope over an interval and then use the first derivative to find one or more points in the interval where the instantaneous rate or slope equals the average rate or slope. Here's an example:



- Given  $f(x) = x^3 4x^2 5x$ , find all numbers *c* in the open interval (2, 4) where the instantaneous rate equals the average rate over the interval.
- **A.** The only answer is  $\frac{4+2\sqrt{7}}{3}$ .

Basically, you're finding the points along the curve in the interval where the slope is the same as the slope from (2, f(2)) to (4, f(4)). Mathematically speaking, you find all numbers cwhere  $f'(c) = \frac{f(4) - f(2)}{4 - 2}$ . **1. Get the first derivative.** 

$$f(x) = x^{3} - 4x^{2} - 5x$$
$$f'(x) = 3x^{2} - 8x - 5$$

2. Using the slope formula,  $m = \frac{y_2 - y_1}{x_2 - x_1}$ , figure the slope from (2, f(2)) to (4, f(4)).

$$f(4) = 4^{3} - 4 \cdot 4^{2} - 5 \cdot 4$$
  
= -20  
$$f(2) = 2^{3} - 4 \cdot 2^{2} - 5 \cdot 2$$
  
= -18  
$$m = \frac{f(4) - f(2)}{4 - 2}$$
  
=  $\frac{-20 - (-18)}{2}$   
= -1

3. Set the derivative equal to this slope and solve.

$$3x^{2} - 8x - 5 = -1$$
  

$$3x^{2} - 8x - 4 = 0$$
  

$$x = \frac{-8 \pm \sqrt{(-8)^{2} - 4(3)(-4)}}{6}$$
  

$$= \frac{-8 \pm 4\sqrt{7}}{6}$$
  

$$= \frac{-4 \pm 2\sqrt{7}}{3} \text{ or } \frac{-4 - 2\sqrt{7}}{3}$$
  

$$\approx 3.10 \text{ or } \approx -0.43$$

Because -0.43 is outside the interval (2, 4), your only answer is

$$\frac{-4+2\sqrt{7}}{3}$$

By the way, the Mean Value Theorem only works for functions that are differentiable over the open interval in question and continuous over the open interval and its endpoints.

For  $g(x) = x^3 + x^2 - x$ , find all the values *c* in the interval (-2, 1) that satisfy the Mean Value Theorem.



18 For  $s(t) = t^{4/3} - 3t^{1/3}$ , find all the values *c* in the interval (0, 3) that satisfy the Mean Value Theorem.

### **Solutions for Derivatives and Shapes of Curves**



Use the first derivative to find the local extrema of  $f(x) = 6x^{2/3} - 4x + 1$ . Local min at (0, 1); local max at (1, 3).

1. Find the first derivative using the power rule.

$$f(x) = 6x^{2/3} - 4x + 1$$
$$f'(x) = 4x^{-1/3} - 4$$

### 2. Find the critical numbers of *f*.

**a.** Set the derivative equal to zero and solve.

$$4x^{-1/3} - 4 = 0$$
  
 $x^{-1/3} = 1$   
 $x = 1$ 

**b.** Determine the *x* values where the derivative is undefined.

$$f'(x) = 4x^{-1/3} - 4 = \frac{4}{\sqrt[3]{x}} - 4$$

Because the denominator is not allowed to equal zero, f'(x) is undefined at x = 0. Thus the critical numbers of f are 0 and 1.

#### 3. Plot the critical numbers on a number line.

I'm skipping the figure this time because I assume you can imagine a number line with dots at 0 and 1. Don't disappoint me!

### 4. Plug a number from each of the three regions into the derivative.

$$f'(-1) = 4(-1)^{-1/3} - 4 = -4 - 4 = -8$$
  
$$f'\left(\frac{1}{2}\right) = 4\left(\frac{1}{2}\right)^{-1/3} - 4 = 4(2)^{1/3} - 4 = positive$$
  
$$f'(8) = 4(8)^{-1/3} - 4 = 2 - 4 = -2$$



Note how the numbers I picked for the first and third computations made the math easy. With the second computation, you can save a little time and skip the final calculation because all you care about is whether the result is positive or negative (this assumes that you know that the cube root of 2 is more than 1 — you'd better!).

#### 5. Draw your sign graph.



#### 6. Determine whether there's a local min or max or neither at each critical number.

*f* goes down to where x = 0 and then up, so there's a local min at x = 0, and *f* goes up to where x = 1 and then down, so there's a local max at x = 1.

#### 7. Figure the y value of the two local extrema.

$$f(0) = 6(0)^{2/3} - 4(0) + 1 = 1$$
  
$$f(1) = 6(1)^{2/3} - 4(1) + 1 = 3$$

Thus, there's a local min at (0, 1) and a local max at (1, 3). Check this answer by looking at a graph of *f* on your graphing calculator.

Find the local extrema of  $h(x) = \frac{x}{\sqrt{2}} + \cos x - \frac{\sqrt{2}}{2}$  in the interval  $(0, 2\pi)$  with the first derivative test. Local max at  $\left(\frac{\pi}{4}, \frac{\pi\sqrt{2}}{8}\right)$ ; local min at  $\left(\frac{3\pi}{4}, \frac{3\pi\sqrt{2}}{8} - \sqrt{2}\right)$ .

1. Find the first derivative.

2)

$$h(x) = \frac{x}{\sqrt{2}} + \cos x - \frac{\sqrt{2}}{2}$$
$$h'(x) = \frac{1}{\sqrt{2}} - \sin x$$

#### 2. Find the critical numbers of h.

**a.** Set the derivative equal to zero and solve:

$$\frac{1}{\sqrt{2}} - \sin x = 0$$
  

$$\sin x = \frac{\sqrt{2}}{2}$$
  

$$x = \frac{\pi}{4} \text{ or } \frac{3\pi}{4}$$
 (These are the solutions in the given interval.)

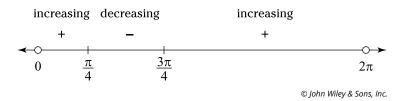
**b.** Determine the x values where the derivative is undefined.

The derivative isn't undefined anywhere, so the critical numbers of *h* are  $\frac{\pi}{4}$  and  $\frac{3\pi}{4}$ .

3. Test numbers from each region on your number line.

$h'\left(\frac{\pi}{6}\right) = \frac{1}{\sqrt{2}} - \sin\frac{\pi}{6}$	$h'\left(\frac{\pi}{2}\right) = \frac{1}{\sqrt{2}} - \sin\frac{\pi}{2}$	$h'(\pi) = \frac{1}{\sqrt{2}} - \sin \pi$
$=\frac{\sqrt{2}}{2}-\frac{1}{2}$	$=\frac{\sqrt{2}}{2}-1$	$=\frac{\sqrt{2}}{2}-0$
= positive	= negative	= positive

4. Draw a sign graph.



#### 5. Decide whether there's a local min, max, or neither at each of the two critical numbers.

Going from left to right along the function, you go up until  $x = \frac{\pi}{4}$  and then down, so there's a local max at  $x = \frac{\pi}{4}$ . It's vice versa for  $x = \frac{3\pi}{4}$ , so there's a local min there.

6. Compute the y values of these two extrema.

$$h\left(\frac{\pi}{4}\right) = \frac{\frac{\pi}{4}}{\sqrt{2}} + \cos\frac{\pi}{4} - \frac{\sqrt{2}}{2} \qquad h\left(\frac{3\pi}{4}\right) = \frac{\frac{3\pi}{4}}{\sqrt{2}} + \cos\frac{3\pi}{4} - \frac{\sqrt{2}}{2}$$
$$= \frac{\pi}{4\sqrt{2}} + \frac{\sqrt{2}}{2} - \frac{\sqrt{2}}{2} \qquad = \frac{3\pi\sqrt{2}}{8} - \frac{\sqrt{2}}{2} - \frac{\sqrt{2}}{2}$$
$$= \frac{\pi\sqrt{2}}{8} \qquad = \frac{3\pi\sqrt{2}}{8} - \sqrt{2}$$

So you have a max at  $\left(\frac{\pi}{4}, \frac{\pi\sqrt{2}}{8}\right)$  and a min at  $\left(\frac{3\pi}{4}, \frac{3\pi\sqrt{2}}{8} - \sqrt{2}\right)$ .

3 Locate the local extrema of  $y = (x^2 - 8)^{2/3}$  with the first derivative test. Local mins at  $(-2\sqrt{2}, 0)$  and  $(2\sqrt{2}, 0)$ ; a local max at (0, 4).

Same basic steps as Problems 1 and 2, but abbreviated a bit.

1. Find the derivative.

$$y = (x^{2} - 8)^{2/3}$$
  
$$y' = \frac{2}{3}(x^{2} - 8)^{-1/3}(2x) = \frac{4x}{3\sqrt[3]{x^{2} - 8}}$$

2. Find the critical numbers.

**a.** 
$$\frac{4x}{3\sqrt[3]{x^2-8}} = 0$$
  
 $x = 0$ 

**b.** The first derivative will be undefined when the denominator is zero, so

$$3\sqrt[3]{x^2 - 8} = 0$$
  
$$\sqrt[3]{x^2 - 8} = 0$$
  
$$x^2 - 8 = 0$$
  
$$x^2 = 8$$
  
$$x = \pm 2\sqrt{2}$$


Thus, the critical numbers are  $-2\sqrt{2}$ , 0, and  $2\sqrt{2}$ .

3. Test a number from each of the four regions.

$$y'(-10) = \frac{2}{3} \left( \left( -10 \right)^2 - 8 \right)^{-1/3} \left( 2 \cdot \left( -10 \right) \right) \qquad y'(-1) = \frac{2}{3} \left( \left( -1 \right)^2 - 8 \right)^{-1/3} \left( 2 \cdot \left( -1 \right) \right)$$
$$= \frac{2}{3} \left( \text{positive} \right)^{-1/3} \cdot \text{negative} \qquad = \frac{2}{3} \left( \text{negative} \right)^{-1/3} \cdot \text{negative}$$
$$= \frac{2}{3} \cdot \text{positive} \cdot \text{negative} \qquad = \frac{2}{3} \cdot \text{negative} \cdot \text{negative}$$
$$= \text{negative} \qquad = \text{positive}$$

y'(1) = negative and y'(10) = positive

4. Make a sign graph.



### 5. Find the *y* values at the critical numbers.

 $y = \left(\left(-2\sqrt{2}\right)^{2} - 8\right)^{2/3} = 0. \text{ There's a local min at } \left(-2\sqrt{2}, 0\right).$   $y = \left(0^{2} - 8\right)^{2/3} = \left(-8\right)^{2/3} = 4. \text{ There's a local max at } (0, 4).$  $y = \left(\left(2\sqrt{2}\right)^{2} - 8\right)^{2/3} = 0. \text{ There's another local min at } \left(2\sqrt{2}, 0\right).$ 

Check out this interesting curve on your graphing calculator.

Using the first derivative test, determine the local extrema of  $s = \frac{t^4 + 4}{-2t^2}$ . Local maxes at  $(-\sqrt{2}, -2)$  and  $(\sqrt{2}, -2)$ ; no local minima.

1. Do the differentiation thing.

$$s = \frac{t^4 + 4}{-2t^2}$$

$$s' = \frac{(t^4 + 4)'(-2t^2) - (t^4 + 4)(-2t^2)'}{(-2t^2)^2} = \frac{(4t^3)(-2t^2) - (t^4 + 4)(-4t)}{4t^4} = \frac{-t^4 + 4}{t^3}$$

2. Find the critical numbers.

$$\frac{-t^4 + 4}{t^3} = 0$$
  

$$4 - t^4 = 0$$
  

$$(2 - t^2)(2 + t^2) = 0$$
  

$$(\sqrt{2} - t)(\sqrt{2} + t)(2 + t^2) = 0$$
  

$$t = \sqrt{2} \text{ or } -\sqrt{2}$$


So  $-\sqrt{2}$  and  $\sqrt{2}$  are two critical numbers of *s*.



t = 0 is a third important number because t = 0 makes the derivative's denominator equal zero, so you need to include zero on your sign graph in order to define test regions. Note, however, that t = 0 is *not* a critical number of *s* because *s* is undefined at t = 0. And because there is no point on *s* at t = 0, there can't be a local extremum at t = 0.

### 3. Test a number from each of the four regions: You're on your own.

#### 4. Make a sign graph.



She loves me; she loves me not; she loves me; she loves me not.

#### 5. Find the *v* values.

 $s\left(-\sqrt{2}\right) = \frac{\left(-\sqrt{2}\right)^4 + 4}{-2\left(-\sqrt{2}\right)^2} = \frac{4+4}{-4} = -2.$  You climb up the hill to  $\left(-\sqrt{2}, -2\right)$ , then down, so there's a local may

a local max.

 $s(0) = \frac{0^4 + 4}{-2(0)^2}$  = undefined (which you already knew). Therefore, there's no local extremum

at t = 0. Remember that if a problem asks you to identify only the x values and not the y values of the local extrema, and you only consider the sign graph, you would incorrectly conclude — using the current problem as an example — that there's a local min at t = 0. So you should always check where your function is undefined.

$$s(\sqrt{2}) = \frac{\sqrt{2}^4 + 4}{-2\sqrt{2}^2} = -2$$
. Up, then down again, so there's another local max at  $(\sqrt{2}, -2)$ .

As always, you should check out this function on your graphing calculator.

Use the second derivative test to analyze the critical numbers of the function from Problem 2, 5

$$h(x) = \frac{x}{\sqrt{2}} + \cos x - \frac{\sqrt{2}}{2}.$$
 Local max at  $x = \frac{\pi}{4}$ ; local min at  $x = \frac{3\pi}{4}.$ 

1. Find the second derivative.

$$h(x) = \frac{x}{\sqrt{2}} + \cos x - \frac{\sqrt{2}}{2}$$
$$h'(x) = \frac{1}{\sqrt{2}} - \sin x$$
$$h''(x) = -\cos x$$

2. Plug in the critical numbers (from Problem 2).

You're done. *h* is concave down at  $x = \frac{\pi}{4}$ , so there's a local max there, and *h* is concave up at  $x = \frac{3\pi}{4}$ , so there's a local min at that x value. (In Problem 2, you already determined the *y* values for these extrema.)

*h* is an example of a function where the second derivative test is quick and easy.

Find the local extrema of  $f(x) = -2x^3 + 6x^2 + 1$  with the second derivative test. Local min at (0, 1); local max at (2, 9).

1. Find the critical numbers.

$$f(x) = -2x^{3} + 6x^{2} + 1$$
  

$$f'(x) = -6x^{2} + 12x$$
  

$$0 = -6x^{2} + 12x$$
  

$$0 = -6x(x-2)$$
  

$$x = 0, 2$$

#### 2. Find the second derivative.

$$f'(x) = -6x^{2} + 12x$$
$$f''(x) = -12x + 12$$

#### 3. Plug in the critical numbers.

 $f''(0) = -12(0) + 12 \qquad f''(2) = -12(2) + 12$ = 12 (concave up: min) = -12 (concave down: max)

#### 4. Determine the *y* coordinates for the extrema.

$$f(0) = -2(0)^{3} + 6(0)^{2} + 1 \qquad f(2) = -2(2)^{3} + 6(2)^{2} + 1$$
  
= 1 = 9

So there's a min at (0, 1) and a max at (2, 9).

*f* is another function where the second derivative test works like a charm.

Find the local extrema of  $y = 2x^4 - \frac{1}{3}x^6$  with the second derivative test. You find local maxes at x = -2 and x = 2 with the second derivative test; you find a local min at x = 0 with street smarts.

1. Find the critical numbers.

$$y = 2x^{4} - \frac{1}{3}x^{6}$$
$$y' = 8x^{3} - 2x^{5}$$
$$8x^{3} - 2x^{5} = 0$$
$$2x^{3}(4 - x^{2}) = 0$$
$$2x^{3}(2 - x)(2 + x) = 0$$

Thus, x = 0, 2, -2.

#### 2. Get the second derivative.

$$y' = 8x^3 - 2x^5$$
  
 $y'' = 24x^2 - 10x^4$ 

7

#### 3. Plug in.

$$y''(-2) = 24(-2)^{2} - 10(-2)^{4} \qquad y''(0) = 24(0)^{2} - 10(0)^{4} \qquad y''(2) = 24(2)^{2} - 10(2)^{4}$$
  
= 96 - 160 = 0, thus inconclusive. = same as y''(-2)  
= negative, thus a max. = negative, thus a max

The second derivative test fails at x = 0, so you have to use the first derivative test for that critical number. And this means, basically, that the second derivative test was a waste of time for this function.



If — as in the function for this problem — one of the critical numbers is x = 0, and you can see that the second derivative will equal zero at x = 0 (because, for example, all the terms of the second derivative will be simple powers of x), then the second derivative test will fail for x = 0, and it will likely be a waste of time. You should use the first derivative test instead.

However, because this problem involves a continuous function and because there's only one critical number between the two maxes you found, the only possibility is that there's a min at x = 0. (Try this streetwise logic out on your teacher and let me know if it works.)

) Consider the function from problem 3,  $y = (x^2 - 8)^{2/3}$ , and the function  $s = 8 + \frac{21t}{4} - \frac{7t^3}{4}$ . Which is easier to analyze with the second derivative test, and why? For the function you pick, use the second derivative test to find its local extrema. **Your pick should be**  $s = 8 + \frac{21t}{4} - \frac{7t^3}{4}$ ; **local min at** (-1, 4.5) **and local max at** (1, 11.5).



The second derivative test fails where the second derivative is undefined (in addition to failing where the second derivative equals zero).

To pick, look at the first derivative of each function:

$$y = (x^{2} - 8)^{2/3} \qquad s = 8 + \frac{21t}{4} - \frac{7t^{3}}{4}$$
$$y' = \frac{2}{3}(x^{2} - 8)^{-1/3}(2x) \qquad s' = \frac{21}{4} - \frac{21}{4}t^{2}$$
$$= \frac{4x}{3(x^{2} - 8)^{1/3}}$$

Do you see the trouble you're going to run into with y(x)? The first derivative is undefined at  $x = \pm 2\sqrt{2}$ . And the second derivative will also be undefined at those x values, because when you take the second derivative with the quotient rule, squaring the bottom, the denominator will contain that same factor,  $(x^2 - 8)$ . The second derivative test will thus fail at  $\pm 2\sqrt{2}$ , and you'll have to use the first derivative test. In contrast to y(x), the second derivative test works great with s(t):

#### 1. Get the critical numbers.

$$s' = \frac{21}{4} - \frac{21}{4}t^{2}$$
$$0 = \frac{21}{4} - \frac{21}{4}t^{2}$$
$$\frac{21}{4}t^{2} = \frac{21}{4}$$
$$t = \pm 1$$

s' is not undefined anywhere, so -1 and 1 are the only critical numbers.

#### 2. Do the second derivative.

$$s' = \frac{21}{4} - \frac{21}{4}t^2$$
$$s'' = -\frac{21}{2}t$$

#### 3. Plug in the critical numbers.

$$s''(-1) = \frac{21}{2} \quad (\text{concave up: min})$$
$$s''(1) = -\frac{21}{2} \quad (\text{concave down: max})$$

#### 4. Get the heights of the extrema.

$$s(-1) = 8 + \frac{21(-1)}{4} - \frac{7(-1)^3}{4} = 4.5$$
$$s(1) = 8 + \frac{21(1)}{4} - \frac{7(1)^3}{4} = 11.5$$

You're done. s has a local min at (-1, 4.5) and a local max at (1, 11.5).

Find the absolute extrema of  $f(x) = \sin x + \cos x$  on the interval  $[0, 2\pi]$ . Absolute max at  $\left(\frac{\pi}{4}, \sqrt{2}\right)$ ; absolute min at  $\left(\frac{5\pi}{4}, -\sqrt{2}\right)$ .

#### 1. Find critical numbers.

$$f(x) = \sin x + \cos x$$
  

$$f'(x) = \cos x - \sin x$$
  

$$0 = \cos x - \sin x$$
  

$$\sin x = \cos x \quad (\text{divide both sides by } \cos x)$$
  

$$\tan x = 1$$
  

$$x = \frac{\pi}{4}, \ \frac{5\pi}{4} \qquad (\text{the solutions in the given interval})$$

The derivative is never undefined, so these are the only critical numbers.



If you divide both sides of an equation by something that can equal zero at one or more x values (like you do above when dividing both sides by  $\cos x$ ), you may miss one or more solutions. You have to check whether any of those x values is a solution. In this problem,  $\cos x = 0$  at  $\frac{\pi}{2}$  and  $\frac{3\pi}{2}$ , and it's easy to check (in Line 4 of Step 1 above) that  $\sin x$  does not equal  $\cos x$  at either of those values, so there's no problem here. But if  $\sin x$  did equal  $\cos x$  at either of those values, you'd have one or two more solutions and one or two more critical numbers. (Note that you have to check any such values in the line of the solution above where you do the dividing — the way you just used Line 4 — you couldn't use Line 5 for the check.)

2. Evaluate the function at the critical numbers.

$$f\left(\frac{\pi}{4}\right) = \sin\frac{\pi}{4} + \cos\frac{\pi}{4} \qquad f\left(\frac{5\pi}{4}\right) = \sin\frac{5\pi}{4} + \cos\frac{5\pi}{4} \\ = \frac{\sqrt{2}}{2} + \frac{\sqrt{2}}{2} \qquad = -\frac{\sqrt{2}}{2} - \frac{\sqrt{2}}{2} \\ = \sqrt{2} \qquad = -\sqrt{2}$$

3. Evaluate the function at the endpoints of the interval.

$$f(0) = \sin 0 + \cos 0 = 1$$
$$f(2\pi) = \sin 2\pi + \cos 2\pi = 1$$

4. The largest of the four answers from Steps 2 and 3 is the absolute max; the smallest is the absolute min.

The absolute max is at  $\left(\frac{\pi}{4}, \sqrt{2}\right)$ . The absolute min is at  $\left(\frac{5\pi}{4}, -\sqrt{2}\right)$ .

Find the absolute extrema of 
$$g(x) = 2x^3 - 3x^2 - 5$$
 on the interval  $[-0.5, 0.5]$ . Absolute min at  $(-0.5, -6)$ ; absolute max at  $(0, -5)$ .

1. Find critical numbers.

$$g(x) = 2x^{3} - 3x^{2} - 5$$
  

$$g'(x) = 6x^{2} - 6x$$
  

$$0 = 6x^{2} - 6x$$
  

$$0 = 6x(x-1)$$
  

$$x = 0, 1$$

x = 1 is neglected because it's outside the given interval; x = 0 is your only critical number.

**2.** Evaluate the function at x = 0.

$$g(0) = 2(0)^3 - 3(0)^2 - 5 = -5$$

3. Do the endpoint thing.

$$g(-0.5) = 2(-0.5)^{3} - 3(-0.5)^{2} - 5$$
  
= 2(-0.125) - 3(0.25) - 5  
= -6  
$$g(0.5) = 2(0.5)^{3} - 3(0.5)^{2} - 5$$
  
= 2(0.125) - 3(0.25) - 5  
= -5.5

#### 4. Pick the smallest and largest answers from Steps 2 and 3.

The absolute min is at the left endpoint, (-0.5, -6). The absolute max is smack dab in the middle, (0, -5).

Find the absolute extrema of  $p(x) = (x+1)^{4/5} - 0.5x$  on the interval [-2, 31]. Absolute max at (-2, 2); absolute mins at (-1, 0.5) and (31, 0.5).

I think you know the steps by now.

$$p(x) = (x+1)^{4/5} - 0.5x$$
$$p'(x) = \frac{4}{5}(x+1)^{-1/5} - 0.5$$
$$= \frac{4}{5(x+1)^{1/5}} - 0.5$$
$$0 = \frac{4}{5(x+1)^{1/5}} - 0.5$$
$$0.5 = \frac{4}{5(x+1)^{1/5}}$$
$$2.5(x+1)^{1/5} = 4$$
$$(x+1)^{1/5} = \frac{8}{5}$$
$$(x+1) = \left(\frac{8}{5}\right)^5$$
$$x = 9.48576$$

That's one critical number, but x = -1 is also one because it produces an undefined derivative.

$$p(-1) = (-1+1)^{4/5} - 0.5(-1)$$
  
= 0.5  
$$p(9.48576) = (9.48576+1)^{4/5} - 0.5(9.48576)$$
  
= 1.81072

Left endpoint:  $p(-2) = (-2+1)^{4/5} - 0.5(-2) = 2$ Right endpoint:  $p(31) = (31+1)^{4/5} - 0.5(31) = 16 - 15.5 = 0.5$ 

Your absolute max is at the left endpoint: (-2, 2). There's a tie for the absolute min: at the cusp: (-1, 0.5) and at the right endpoint: (31, 0.5).

12 Find the absolute extrema of  $q(x) = 2\cos(2x) + 4\sin x$  on the interval  $\left[-\frac{\pi}{2}, \frac{5\pi}{4}\right]$ . Absolute min at  $\left(-\frac{\pi}{2}, -6\right)$ ; absolute maxes at  $\left(\frac{\pi}{6}, 3\right)$  and  $\left(\frac{5\pi}{6}, 3\right)$ .

$$q(x) = 2\cos(2x) + 4\sin x$$
  

$$q'(x) = -2\sin(2x) \cdot 2 + 4\cos x$$
  

$$0 = -4\sin(2x) + 4\cos x$$
  

$$0 = \sin(2x) - \cos x \quad (dividing by -4)$$
  

$$0 = 2\sin x \cos x - \cos x \quad (trig identity)$$
  

$$0 = \cos x (2\sin x - 1)$$

$$0 = \cos x 2\sin x - 1 = 0 x = -\frac{\pi}{2}, \frac{\pi}{2} or \sin x = \frac{1}{2} x = \frac{\pi}{6}, \frac{5\pi}{6}$$



Technically,  $x = -\frac{\pi}{2}$  is not one of the critical numbers; being at an endpoint, it is refused membership in the critical number club. It's a moot point, though, because you have to evaluate the endpoints anyway.

REMEMBER

$$q\left(\frac{\pi}{6}\right) = 2\cos\left(2\cdot\frac{\pi}{6}\right) + 4\sin\frac{\pi}{6}$$
$$= 2\cdot\frac{1}{2} + 4\cdot\frac{1}{2} = 3$$
$$q\left(\frac{\pi}{2}\right) = 2\cos\left(2\cdot\frac{\pi}{2}\right) + 4\sin\frac{\pi}{2}$$
$$= -2 + 4 = 2$$
$$q\left(\frac{5\pi}{6}\right) = 2\cos\left(2\cdot\frac{5\pi}{6}\right) + 4\sin\frac{5\pi}{6}$$
$$= 2\cdot\frac{1}{2} + 4\cdot\frac{1}{2} = 3$$

Left endpoint:  $q\left(-\frac{\pi}{2}\right) = 2\cos\left(2\cdot-\frac{\pi}{2}\right) + 4\sin\left(-\frac{\pi}{2}\right) = -2 + 4(-1) = -6$ Right endpoint:  $q\left(\frac{5\pi}{4}\right) = 2\cos\left(2\cdot\frac{5\pi}{4}\right) + 4\sin\frac{5\pi}{4} = 2\cdot0 + 4\left(-\frac{\sqrt{2}}{2}\right) \approx -2.828$ 

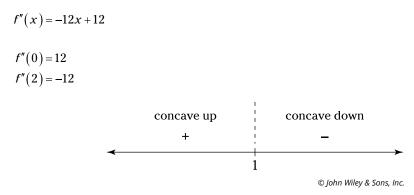
Pick your winners: absolute min at left endpoint:  $\left(-\frac{\pi}{2}, -6\right)$  and a tie for absolute max:  $\left(\frac{\pi}{6}, 3\right)$ and  $\left(\frac{5\pi}{6}, 3\right)$ .

- 13) Find the intervals of concavity and the inflection points of  $f(x) = -2x^3 + 6x^2 10x + 5$ . **f is** concave up from  $-\infty$  to the inflection point at (1, -1), then concave down from there to  $\infty$ .
  - 1. Get the second derivative.

$$f(x) = -2x^{3} + 6x^{2} - 10x + 5$$
  
$$f'(x) = -6x^{2} + 12x - 10$$
  
$$f''(x) = -12x + 12$$

- 2. Set equal to 0 and solve.
  - -12x + 12 = 0x = 1
- 3. Check for x values where the second derivative is undefined. None.

4. Test your two regions — to the left and to the right of x = 1 — and make your sign graph.



Because the concavity switches at x = 1 and because f'' equals zero there, there's an inflection point at x = 1.

#### 5. Find the height of the inflection point.

$$f(x) = -2x^{3} + 6x^{2} - 10x + 5$$
$$f(1) = -1$$

Thus *f* is concave up from  $-\infty$  to the inflection point at (1, -1), and then concave down from there to  $\infty$ . As always, you should check your result on your graphing calculator. *Hint:* To get a good feel for the look of this function, you need a fairly odd graphing window — try something like *xmin* = -2, *xmax* = 4, *ymin* = -20, *ymax* = 20.

Find the intervals of concavity and the inflection points of  $g(x) = x^4 - 12x^2$ . *g* is concave up from  $-\infty$  to the inflection point at  $(-\sqrt{2}, -20)$ ; then concave down to an inflection point at  $(\sqrt{2}, -20)$ ; then concave up again to  $\infty$ .

1. Find the second derivative.

 $g(x) = x^4 - 12x^2$  $g'(x) = 4x^3 - 24x$  $g''(x) = 12x^2 - 24$ 

2. Set to 0 and solve.

$$12x^{2} - 24 = 0$$
$$x^{2} = 2$$
$$x = \pm\sqrt{2}$$

3. Is the second derivative undefined anywhere? No.

4. Test the three regions and make a sign graph. See the following figure.

Because the concavity switched signs at the two zeros of g'', there are inflection points at these two x values.

#### 5. Find the heights of the inflection points.

$$g(x) = x^{4} - 12x^{2}$$
$$g(-\sqrt{2}) = -20$$
$$g(\sqrt{2}) = -20$$

*g* is concave up from  $-\infty$  to the inflection point at  $(-\sqrt{2}, -20)$ , concave down from there to another inflection point at  $(\sqrt{2}, -20)$ , and then concave up again from there to  $\infty$ .

15 Find the intervals of concavity and the inflection points of  $p(x) = \frac{x}{x^2+9}$ . Concave down from  $-\infty$  to an inflection point at  $\left(-3\sqrt{3}, -\frac{\sqrt{3}}{12}\right)$ ; then concave up till the inflection point at  $\left(0, 0\right)$ ; then concave down again till the third inflection point at  $\left(3\sqrt{3}, \frac{\sqrt{3}}{12}\right)$ ; and, finally, concave up to  $\infty$ .

1. Get the second derivative.

$$p'(x) = \frac{(x)'(x^2+9)-(x)(x^2+9)'}{(x^2+9)^2} \qquad p'' = \frac{(9-x^2)'(x^2+9)^2-(9-x^2)((x^2+9)^2)'}{(x^2+9)^4}$$
$$= \frac{x^2+9-2x^2}{(x^2+9)^2}$$
$$= \frac{9-x^2}{(x^2+9)^2} \qquad = \frac{-2x(x^2+9)^2-(9-x^2)2(x^2+9)2x}{(x^2+9)^4}$$
$$= \frac{(x^2+9)[-2x(x^2+9)-4x(9-x^2)]}{(x^2+9)^4}$$
$$= \frac{-2x^3-18x-36x+4x^3}{(x^2+9)^3}$$
$$= \frac{2x(x^2-27)}{(x^2+9)^3}$$

#### 2. Set equal to 0 and solve.

$$\frac{2x(x^2-27)}{(x^2+9)^3} = 0$$
  
2x(x^2-27) = 0  
2x = 0 or  $x^2-27 = 0$   
 $x = 0$   $x = \pm 3\sqrt{3}$ 

#### 3. Check for undefined points of the second derivative. None.

#### 4. Test four regions with the second derivative. You can skip the sign graph.

You can do all of this in your head because all that matters is whether the answers are positive or negative.

$$p'' = \frac{2x(x^2 - 27)}{(x^2 + 9)^3}$$

$$p''(-10) = \frac{2(-10)((-10)^2 - 27)}{((-10)^2 + 9)^3} \qquad p''(-1) = \frac{2(-1)((-1)^2 - 27)}{((-1)^2 + 9)^3}$$

$$= \frac{2(N)(P)}{P^3} \qquad = \frac{2(N)(N)}{P^3}$$

$$= \frac{N}{P} \qquad = P$$

$$p''(1) = \frac{2(1)((1)^2 - 27)}{((1)^2 + 9)^3} \qquad p''(10) = \frac{2(10)((10)^2 - 27)}{((10)^2 + 9)^3}$$

$$= \frac{2(P)(N)}{P^3} \qquad = \frac{2(P)(P)}{P^3}$$

$$= \frac{N}{P} \qquad = P$$

The concavity goes *negative*, *positive*, *negative*, *positive*, so there's an inflection point at each of the three zeros of  $p^{"}$ .

#### 5. Find the heights of the inflection points.

$$p(x) = \frac{x}{x^2 + 9}$$

$$p(-3\sqrt{3}) = \frac{-3\sqrt{3}}{(-3\sqrt{3})^2 + 9} \qquad p(0) = 0 \qquad p(3\sqrt{3}) = \frac{3\sqrt{3}}{(3\sqrt{3})^2 + 9}$$

$$= \frac{-3\sqrt{3}}{27 + 9} \qquad = \frac{\sqrt{3}}{12}$$

Taking a drive on highway *p*, you'll be turning right from  $-\infty$  to  $\left(-3\sqrt{3}, -\frac{\sqrt{3}}{12}\right)$ , then you'll be turning left till (0, 0), then right again till  $\left(3\sqrt{3}, \frac{\sqrt{3}}{12}\right)$ , and on your final leg to  $\infty$ , you round a *very long* bend to the left. (At each of the three inflection points, you'd be going straight for an infinitesimal moment.)

) Find the intervals of concavity and the inflection points of q(x) = <sup>5</sup>√x - <sup>3</sup>√x. Concave down from -∞ till an inflection point at about (-0.085, -0.171); then concave up till a vertical inflection point at (0, 0); then concave down till a third inflection point at about (0.085, 0.171); then concave up out to ∞.

You know the routine.

$$q(x) = \sqrt[5]{x} - \sqrt[3]{x}$$
$$q'(x) = \frac{1}{5}x^{-4/5} - \frac{1}{3}x^{-2/3}$$
$$q''(x) = \frac{-4}{25}x^{-9/5} + \frac{2}{9}x^{-5/3}$$
$$0 = \frac{-4}{25x^{9/5}} + \frac{2}{9x^{5/3}}$$

Whoops, I guess this algebra's kind of messy. Better get the zeros on your calculator: Just graph and find the *x* intercepts. There are two:  $x \approx -0.085$  and  $x \approx 0.085$ . So you have two "critical numbers," right? Wrong! Don't forget to check for undefined points of the second derivative. Because  $q''(x) = \frac{-4}{25x^{9/5}} + \frac{2}{9x^{5/3}}$ , q'' is undefined at x = 0. Since q(x) is defined at x = 0, 0 is another "critical number." So you have three "critical numbers" and four regions. You can test them with -1, -0.01, 0.01, and 1:

$$q''(x) = \frac{-4}{25}x^{-9/5} + \frac{2}{9}x^{-5/3}$$
$$q''(-1) = -\frac{14}{225} \qquad q''(-0.01) \approx 158 \qquad q''(0.01) \approx -158 \qquad q''(1) = \frac{14}{225}$$

Thus the concavity goes *down*, *up*, *down*, *up*. Because the second derivative is zero at -0.085 and 0.085 and because the concavity switches there, you can conclude that there are inflection points at those two x values. But because both the first and second derivatives are undefined at x = 0, you have to check whether there's a vertical tangent there. You can see that there is by just looking at the graph, but if you want to be rigorous about it, you figure the limit of the first derivative as x approaches zero. Since that equals infinity, you have a vertical tangent at x = 0, and thus there's an inflection point there.

Now plug in -0.085, 0, and 0.085 into *q* to get the *y* values, and you're done.

17) For  $g(x) = x^3 + x^2 - x$ , find all the values *c* in the interval (-2, 1) that satisfy the Mean Value Theorem. **The values of** *c* are  $\frac{-1-\sqrt{7}}{3}$  and  $\frac{-1+\sqrt{7}}{3}$ .

#### 1. Find the first derivative.

$$g(x) = x^{3} + x^{2} - x$$
  
 $g'(x) = 3x^{2} + 2x - 1$ 

#### 2. Figure the slope between the endpoints of the interval.

$$g(-2) = (-2)^{3} + (-2)^{2} - (-2) \qquad m = \frac{g(-2) - g(1)}{-2 - 1}$$
$$= \frac{-2}{-2 - 1}$$
$$g(1) = 1 \qquad = 1$$

#### 3. Set the derivative equal to this slope and solve.

$$3x^{2} + 2x - 1 = 1 \qquad x = \frac{-2 \pm \sqrt{4 - (-24)}}{6}$$
$$= \frac{-2 \pm 2\sqrt{7}}{6}$$
$$= \frac{-1 - \sqrt{7}}{3} \text{ or } \frac{-1 + \sqrt{7}}{3}$$

Both are inside the given interval, so you have two answers.

**18** For  $s(t) = t^{4/3} - 3t^{1/3}$ , find all the values *c* in the interval (0, 3) that satisfy the Mean Value Theorem. **The value of** *c* is  $\frac{3}{4}$ .

1. Find the first derivative.

$$s(t) = t^{4/3} - 3t^{1/3}$$
$$s'(t) = \frac{4}{3}t^{1/3} - t^{-2/3}$$

2. Figure the slope between the endpoints of the interval.

$$s(0) = 0 \qquad m = \frac{s(3) - s(0)}{3 - 0}$$
$$s(3) = 3^{4/3} - 3 \cdot 3^{1/3} \qquad = 0$$
$$= 0$$

3. Set the derivative equal to the result from Step 2 and solve.

$$\frac{\frac{4}{3}t^{1/3} - t^{-2/3} = 0}{t^{-2/3}\left(\frac{4}{3}t^{1} - 1\right) = 0}$$
$$t^{-2/3} = 0 \qquad \qquad \frac{4}{3}t^{1} - 1 = 0$$
$$cr \qquad \qquad t = \frac{3}{4}$$

Graph *s* to confirm that its slope at  $t = \frac{3}{4}$  is zero.

IN THIS CHAPTER

- » Optimizing space
- » Relating rates
- » Getting up to speed with position, velocity, and acceleration

# Chapter **8** Using Differentiation to Solve Practical Problems

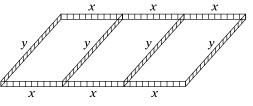
ow that you're an expert at finding derivatives, I'm sure you can't wait to put your expertise to use solving some practical problems. In this section, you find problems that actually come up in the real world — problems like how a cat rancher should use 200 feet of fencing to build a three-sided corral next to a river (he only needs three sides because the river makes the fourth side and cats hate water) to maximize the grazing area for his cats.

### **Optimization Problems: From Soup to Nuts**

Optimization problems are one of the most practical types of calculus problems. You use the techniques discussed below whenever you want to maximize or minimize something, such as maximizing profit or area or volume or minimizing cost or energy consumption, and so on.



A rancher has 400 feet of fencing and wants to build a corral that's divided into three equal rectangles. See the following figure. What length and width will maximize the area?



© John Wiley & Sons, Inc.

- A. 100 feet by 50 feet with an area of 5,000 square feet.
  - 1. Draw a diagram and label with variables.
  - 2. a. Express the thing you want maximized, the area, as a function of the variables.

 $Area = Length \times Width$  $A = 3x \cdot y$ 

b. Use the given information to relate the two variables to each other.

6x + 4y = 400 (divide by 2) 3x + 2y = 200

c. Solve for one variable and substitute into the equation from Step 2a to create a function of a single variable.

$$2y = 200 - 3x$$
  
y = 100 - 1.5x  
$$A = 3x \cdot y$$
  
$$A(x) = 3x(100 - 1.5x)$$
  
= 300x - 4.5x<sup>2</sup>

### 3. Determine the domain of the function.

You can't have a negative length of fence, so *x* can't be negative. And if you build the ridiculous corral with no width, all 400 feet of fencing would equal 6*x*. So

$$x \ge 0$$
 and  $6x \le 400$   
 $x \le \frac{200}{3}$ 

#### 4. Find the critical numbers of A(x).

$$A(x) = 300x - 4.5x^{2}$$
$$A'(x) = 300 - 9x$$
$$0 = 300 - 9x$$
$$9x = 300$$
$$x = \frac{100}{3}$$

A'(x) is defined everywhere, so

 $\frac{100}{3}$  is the only critical number.

5. Evaluate A(x) at the critical number and at the endpoints of the domain.

$$A(0) = 0$$
  

$$A\left(\frac{100}{3}\right) = 300\left(\frac{100}{3}\right) - 4.5\left(\frac{100}{3}\right)^2$$
  

$$= 5,000$$
  

$$A\left(\frac{200}{3}\right) = 0$$

The first and third results above should be obvious because they represent corrals with zero length and zero width.

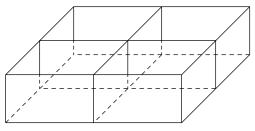
You're done.  $x = \frac{100}{3}$  maximizes the area. (You know  $x = \frac{100}{3}$  has to be a max because the area function is an upside-down parabola.) Plug that into y = 100 - 1.5x and you get y = 50.

So the largest corral is  $3 \cdot \frac{100}{3}$ , or 100 feet long, 50 feet wide, and has an area of 5,000 square feet. 1

What are the dimensions of the soup can of greatest volume that can be made with 50 square inches of tin? (The entire can, including the top and bottom, is made of tin.) And what's its volume? A Norman window is in the shape of a semicircle above a rectangle. If the straight edges of the frame cost \$20 per linear foot and the circular frame costs \$25 per linear foot, and you want a window with an area of 20 square feet, what dimensions will minimize the cost of the frame?

A right triangle is placed in the first quadrant with its legs on the x and y axes. Given that its hypotenuse must pass through the point (2, 5), what are the dimensions and area of the smallest such triangle? You're designing an open-top cardboard box for a purveyor of nuts. The top will be made of clear plastic, but the plastic-box-top designer is handling that. The box must have a square base and two cardboard pieces that divide the box into four sections for the almonds, cashews, pecans, and walnuts. See the following figure. Given that you want a box with a volume of 72 cubic inches, what dimensions will minimize the total cardboard area and thus minimize the cost of the cardboard? What's the total area of cardboard?

4



© John Wiley & Sons, Inc.

CHAPTER 8 Using Differentiation to Solve Practical Problems 149

## **Problematic Relationships: Related Rates**

Related rates problems are the Waterloo for many a calculus student. But they're not that bad after you get the basic technique down. The best way to get the hang of them is by working through lots of examples, so let's get started.

After working each problem, ask yourself whether the answer makes sense. Asking this question is one of the best things you can do to increase your success in mathematics and science. And while it's not always possible to decide whether a math answer is reasonable, when it's possible, this inquiry should be a quick, extra step of every problem you do.

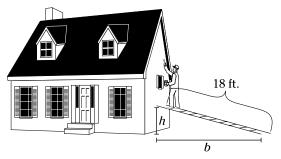


A homeowner decides to paint his home. He picks up a home improvement book, which recommends that a ladder should be placed against a wall such that the distance from the foot of the ladder to the bottom of the wall is one third the length of the ladder. Not being the sharpest tool in the shed, the homeowner gets mixed up and thinks that it's the distance from the top of the ladder to the base of the wall that should be a third of the ladder's length. He sets up his 18-foot ladder accordingly, and — despite this unstable ladder placement — he manages to climb the ladder and start painting. (Perhaps the foot of the ladder is caught on a tree root or something.) His luck doesn't last long, and the ladder begins to slide rapidly down the wall. One foot before the top of the ladder hits the ground, it's falling at a rate of 20 feet/second. At this moment, how fast is the foot of the ladder moving away from the wall?

#### A. Roughly 1.11 feet/second.

1. Draw a diagram, labeling it with any unchanging measurements and assigning variables to any changing things.

See the following figure.



© John Wiley & Sons, Inc.

You don't have to draw the house the basic triangle is enough. But I've sketched a fuller picture of this scenario to make clear what a bonehead this guy is.

#### List all given rates and the rate you're asked to figure out. Write these rates as derivatives with respect to time.

You're told that the ladder is *falling* at a rate of 20 ft/sec. Going down is *negative*, so

$$\frac{dh}{dt} = -20 \qquad \frac{db}{dt} = ?$$

*h* is the distance from the top of the ladder to the bottom of the wall; *b* is the distance from the base of the ladder to the wall.

#### Write down the formula that connects the variables in the problem, h and b.

That's the Pythagorean Theorem, of course:  $a^2 + b^2 = c^2$ , thus

$$h^2 + b^2 = 18^2$$

#### 4. Differentiate with respect to time.

This is a lot like implicit differentiation because you're differentiating with respect to *t* but the equation is in terms of *h* and *b*.

$$h^{2} + b^{2} = 18^{2}$$
$$2h\frac{dh}{dt} + 2b\frac{db}{dt} = 0$$

5. Substitute known values for the rates and variables in the equation from Step 4, and then solve for the thing you're asked to determine.

You're trying to determine  $\frac{db}{dt}$ , so you have to plug numbers into everything else. But, as often happens, you don't have a number for *b*, so use a formula to get the number you need. This will usually be the same formula you already used.

$$h^{2} + b^{2} = 18^{2}$$
  
 $1^{2} + b^{2} = 18^{2}$   
 $b = \pm\sqrt{323} \approx \pm 17.97$  feet

(Obviously, you can reject the negative answer.)

Now you have what you need to finish the problem.

2

$$2h\frac{dh}{dt} + 2b\frac{db}{dt} = 0$$

$$(1)(-20) + 2(17.97)\frac{db}{dt} = 0$$

$$\frac{db}{dt} = \frac{40}{35.94}$$

$$\approx 1.11 \text{ feet/sec}$$

### 6. Ask yourself whether your answer is reasonable.

Yes, it does make sense. Hold a yardstick against a wall so the bottom of it is on the floor and the top of it is on the wall about 4 or 5 inches from the floor. Then push the top of the yardstick 4 or 5 inches down to the floor. You'll see that the bottom would barely move farther out from the wall. Right triangles with a fixed hypotenuse like this one always work like that. If one leg is much shorter than the other, the short leg can change a lot while the long leg barely changes. It's a by-product of the Pythagorean Theorem.

A farmer's hog trough is 10 feet long, and its cross-section is an isosceles triangle with a base of 2 feet and a height of 2 feet 6 inches (with the vertex at the bottom, naturally). The farmer is pouring swill into the trough at a rate of 1 cubic foot per minute. Just as the swill reaches the brim, her three hogs start violently sucking down the swill at a rate of  $\frac{1}{2}$  cubic foot per minute for each hog. They're going at it so vigorously that another

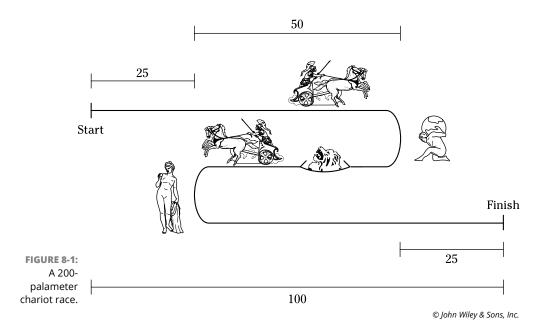
 $rac{1}{2}$  cubic foot of swill is being splashed out of

the trough each minute. The farmer keeps pouring in swill, but she's no match for her hogs. When the depth of the swill falls to 1 foot 8 inches, how fast is the swill level falling? A pitcher delivers a fastball, which the batter pops up — it goes straight up above home plate. When it reaches a height of 60 feet, it's moving up at a rate of 50 feet per second. At this point, how fast is the distance from the ball to second base growing? *Note:* The distance between the bases of a baseball diamond is 90 feet.

A 6-foot tall man looking over his shoulder sees his shadow that's cast by a 15-foot-tall lamppost in front of him. The shadow frightens him so he starts running away from it — toward the lamppost. Unfortunately, this only makes matters worse, as it causes the frightening head of the shadow to gain on him. He starts to panic and runs even faster. Five feet before he crashes into the lamppost, he's running at a speed of 15 miles per hour. At this point, how fast is the tip of the shadow moving? Salt is being unloaded onto a conical pile at a rate of 200 cubic feet per minute. If the height of the cone-shaped pile is always equal to the radius of the cone's base, how fast is the height of the pile increasing when it's 18 feet tall?

# A Day at the Races: Position, Velocity, and Acceleration

The most important thing to know about this type of problem is that velocity is the derivative of position, and acceleration is the derivative of velocity. The following points about position, velocity, and acceleration with regard to the chariot race in Figure 8–1 provide some keys to approaching these problems.




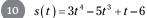
- The finish is 100 palameters from the start *as the crow flies,* so 100 palameters is the total *displacement.* (A *palameter* is a little-known unit of distance used in ancient Rome equal to the length of Julius Caesar's palace roughly 380 feet.) Say the start is at (0, 0) on a coordinate system and the finish is at (100, 0). It's 100 from 0 to 100, of course, so 100 is the total displacement.
- Distance is different. You can see that the charioteers backtrack 50 palameters in the middle of the race. Because there are two extra 50-palameter legs, the total length of the race is 200 palameters that's the distance. Distance is always positive or zero.
- Displacement to the *left* is *negative* (in other problems, down would be negative). When, say, Maximus passes Atlas, his *position* is 75 palameters from the start. At Aphrodite, he's back to only 25 palameters from the start as the crow flies. Displacement equals final position minus initial position, so from Atlas to Aphrodite is a displacement of 25 75, or –50 palameters.
- Velocity is related to displacement, not distance traveled. Velocity has a special meaning in calculus and physics so forget the everyday meaning of it. Like displacement, if you're going *left* (or *down*), that's a *negative* velocity. And here's a critical point: When you switch directions, your velocity is *zero*. Think of a ball thrown straight up. At its peak, for an infinitesimal moment, it is motionless, so its velocity is zero.

- Average velocity is defined as total displacement divided by total time. Say Glutius completes the race in half an hour. Because he travels 200 palameters, his average speed is 400 palameters per hour. But because the total displacement is only 100, his average velocity is a mere 200 palameters per hour (roughly 14 miles per hour).
- Speed is regular old speed, and, unlike velocity, it's always positive (or zero). If Maximus picks up speed to make the jump over the lion pit, his speed, naturally, increases. Note, however, that his velocity is *decreasing* even though you see him speeding up because his velocity is negative and is becoming a larger and larger negative.
- >> And here's the deal with *acceleration* (for calculus and physics): A *positive* acceleration means the velocity is *increasing*, and a *negative* acceleration means the velocity is *decreasing*. When you apply this definition to motion to the right or up, it seems sensible. But when you're dealing with motion to the left or down, it seems strange. When Glutius speeds up to jump over the lion pit, you would say, in day-to-day speech, that he's accelerating. But because he's going left, his velocity is negative, and since he's speeding up his velocity is becoming a larger and larger negative. His velocity, therefore, is *decreasing*, and that means his acceleration is *negative*. Again, he's speeding up, but his acceleration is negative seems weird, but that's the way it works. For calculus (and physics), because of this issue concerning motion to the right or up versus motion to the left or down, it'd probably be best to avoid the use of the terms *accelerating* and *decelerating*. Instead, use the following terms: *positive acceleration, negative acceleration, positive velocity, negative velocity, speeding up, and slowing down*.

For Problems 9, 10, and 11, a duck-billed platypus is swimming back and forth along the side of your boat, blithely unaware that he's the subject for calculus problems in rectilinear motion. The back of your boat is at the zero position, and the front of your boat is in the positive direction (see the following figure). s(t) gives the platypus's position (in feet) as a function of time (seconds). Find his a) position, b) velocity, c) speed, and d) acceleration, at t = 2 seconds.

 $s(t) = 5t^2 + 4$ 

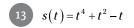


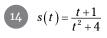


11  $s(t) = \frac{1}{t} + \frac{8}{t^3} - 3$ 

For Problems 12, 13, and 14, a three-toed sloth is hanging onto a tree branch and moving right and left along the branch. (The tree trunk is at zero and the positive direction goes out from the trunk.) s(t) gives his position (in feet) as a function of time (seconds). Between t = 0 and t = 5, for each problem, find a) the intervals when he's moving away from the trunk, the intervals when he's moving toward the trunk, and when and where he turns around; b) his total distance moved and his average speed; and c) his total displacement and his average velocity.







### **Solutions to Differentiation Problem Solving**

1) What are the dimensions of the soup can of greatest volume that can be made with 50 square inches of tin? What's its volume? The dimensions are 3¼ inches wide and 3¼ inches tall. The volume is about 27.14 cubic inches.

1. Draw your diagram (see the following figure).



© John Wiley & Sons, Inc.

2. a. Write a formula for the thing you want to maximize, the volume:

 $V = \pi r^2 h$ 

b. Use the given information to relate r and h.

Surface Area = 
$$\frac{1}{2\pi r^2} + \frac{1}{2\pi rh}$$
  
 $50 = 2\pi r^2 + 2\pi rh$   
 $25 = \pi r^2 + \pi rh$ 

c. Solve for *h* and substitute to create a function of one variable.

$$\pi rh = 25 - \pi r^2 \qquad V = \pi r^2 h$$
$$h = \frac{25}{\pi r} - r \qquad V(r) = \pi r^2 \left(\frac{25}{\pi r} - r\right)$$
$$= 25r - \pi r^3$$

#### 3. Figure the domain.

- r > 0 is obvious
- h > 0 is also obvious

And because  $25 = \pi r^2 + \pi rh$  (from Step 2b), when h = 0,  $r = \sqrt{\frac{25}{\pi}}$ ; so to make h > 0, r must be less than  $\sqrt{\frac{25}{\pi}}$ , or about 2.82 inches.

#### 4. Find the critical numbers of V(r).

$$V(r) = 25r - \pi r^{3}$$
$$V'(r) = 25 - 3\pi r^{2}$$
$$0 = 25 - 3\pi r^{2}$$
$$r^{2} = \frac{25}{3\pi}$$
$$r = \pm \sqrt{\frac{25}{3\pi}}$$

 $\approx$  1.63 inches (You can reject the negative answer because it's outside the domain.)

#### 5. Evaluate the volume at the critical number.

$$V(1.63) = 25 \cdot 1.63 - \pi (1.63)^3$$
  
\$\approx 27.14\$ cubic inches

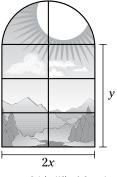
That's about 15 ounces. The can will be  $2 \cdot 1.63$  or about  $3\frac{1}{4}$  inches wide and  $\frac{25}{\pi \cdot 1.63} - 1.63$ 

or about  $3\frac{1}{4}$  inches tall. Isn't that nice? The largest can has the same width and height and would thus fit perfectly into a cube. Geometric optimization problems frequently have results where the dimensions have some nice, simple mathematical relationship to each other.

By the way, did you notice that I skipped evaluating the volume at the endpoints of the domain? Can you guess why I did that? *Hint:* What's the volume for the smallest and largest value of the radius?

What dimensions will minimize the cost of the frame? **The dimensions are about** 4'3" wide and about 5'1" high. The minimum cost is roughly \$373.

#### 1. Draw a diagram with variables (see the following figure).



© John Wiley & Sons, Inc.

#### 2. a. Express the thing you want to minimize, the cost.

 $Cost = (length of curved frame) \cdot (cost per linear foot) +$  $(length of straight frame) \cdot (cost per linear foot)$  $= (\pi x)(25) + (2x + 2y)(20)$  $= 25\pi x + 40x + 40y$ 

#### b. Relate the two variables to each other.

Area = Semicircle + Rectangle $20 = \frac{\pi x^2}{2} + 2xy$ 

$$2xy = 20 - \frac{\pi x^2}{2} \qquad Cost = 25\pi x + 40x + 40y$$
$$y = \frac{20}{2x} - \frac{\pi x^2}{4x} \qquad C(x) = 25\pi x + 40x + 40\left(\frac{10}{x} - \frac{\pi x}{4}\right)$$
$$= \frac{10}{x} - \frac{\pi x}{4} \qquad = 25\pi x + 40x + \frac{400}{x} - 10\pi x$$
$$= 15\pi x + 40x + \frac{400}{x}$$

#### 3. Find the domain.

x > 0 is obvious. And when x gets large enough, the entire window of 20 square feet in area will be one big semicircle, so

$$20 = \frac{\pi x^2}{2}$$
$$40 = \pi x^2$$
$$x^2 = \frac{40}{\pi}$$
$$x = \sqrt{\frac{40}{\pi}}$$
$$\approx 3.57$$

Thus, x must be less than or equal to 3.57.

#### 4. Find the critical numbers of C(x).

$$C(x) = 15\pi x + 40x + \frac{400}{x}$$
$$C'(x) = 15\pi + 40 + (-400)x^{-2}$$
$$0 = 15\pi + 40 - 400x^{-2}$$
$$400x^{-2} = 15\pi + 40$$
$$x^{2} = \frac{400}{15\pi + 40}$$
$$x = \pm \sqrt{\frac{400}{15\pi + 40}}$$
$$x \approx \pm 2.143$$

Omit -2.143 because it's outside the domain. So 2.143 is the only critical number.

#### 5. Evaluate the cost at the critical number and at the endpoints.

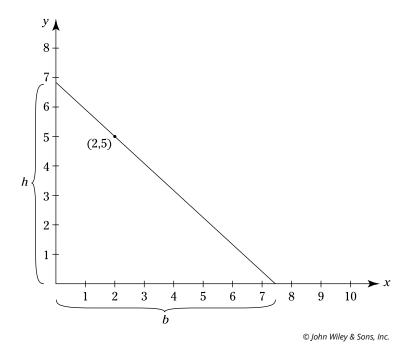
$$C(x) = 15\pi x + 40x + \frac{400}{x}$$
  
 $C(0) =$ undefined  
 $C(2.143) \approx $373$   
 $C(3.57) \approx $423$ 

You know  $C(2.143) \approx \$373$  is a min (not a max) because the cost goes up to \$423 as x increases from 2.143, and as x decreases to zero, the cost also goes up (imagine plugging some tiny number like x = 0.001 into C(x); you get an enormous cost).

So, the least expensive frame for a 20-square-foot window will cost about \$373 and will be  $2 \times 2.143$ , or about 4.286 feet or 4'3" wide at the base. Because  $y = \frac{10}{x} - \frac{\pi x}{4}$ , the height of the rectangular lower part of the window will be 2.98, or about 3' tall. The total height will thus be 2.98 plus 2.14, or about 5'11".

Given that a right triangle's hypotenuse must pass through the point (2, 5), what are the dimensions and area of the smallest such triangle? The hypotenuse meets the y axis at (0, 10) and the x axis at (4, 0), and the triangle's area is 20.

1. Draw a diagram (see the following figure).



#### 2. a. Write a formula for the thing you want to minimize, the area:

$$A = \frac{1}{2}bh$$

#### **b.** Use the given constraints to relate *b* and *h*.

This is a bit tricky — *Hint*: Consider similar triangles. If you draw a horizontal line from (0, 5) to (2, 5), you create a little triangle in the upper-left corner that's similar to the whole triangle. (You can prove their similarity with AA — remember your geometry? — both triangles have a right angle and both share the top angle.)

Because the triangles are similar, their sides are proportional:

$$\frac{height_{big triangle}}{base_{big triangle}} = \frac{height_{small triangle}}{base_{small triangle}}$$
$$\frac{h}{b} = \frac{h-5}{2}$$

c. Solve for one variable in terms of the other — take your pick — and substitute into your formula to create a function of a single variable.

$$2h = b(h-5) \qquad A = \frac{1}{2}bh$$

$$2h = bh-5b \qquad A(b) = \frac{1}{2}b \cdot \left(\frac{5b}{b-2}\right)$$

$$h = \frac{5b}{b-2} \qquad = \frac{5b^2}{2b-4}$$

#### 3. Find the domain.

b must be greater than 2 - do you see why? And there's no maximum value for b.

#### 4. Find the critical numbers.

$$A(b) = \frac{5b^{2}}{2b-4}$$

$$A'(b) = \frac{(5b^{2})'(2b-4) - (5b^{2})(2b-4)'}{(2b-4)^{2}} \qquad \frac{10b^{2} - 40b}{(2b-4)^{2}} = 0$$

$$= \frac{10b(2b-4) - 10b^{2}}{(2b-4)^{2}} \qquad 10b^{2} - 40b = 0$$

$$= \frac{10b^{2} - 40b}{(2b-4)^{2}} \qquad b = 0 \text{ or } 4$$

Zero is outside the domain, so 4 is the only critical number. The smallest triangle must occur at b = 4 because near the endpoints of the domain you get triangles with astronomical areas. (There's a slight omission in the above math that does not affect the outcome. Can you find it? *Hint*: Look at the derivative's denominator.)

#### 5. Finish.

$$b = 4$$
  

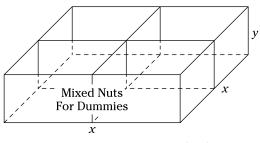
$$h = \frac{5b}{b-2} \text{ so}$$
  

$$h = \frac{5 \cdot 4}{4-2} = 10;$$

And the triangle's area is thus 20.

Given that you want a box with a volume of 72 cubic inches, what dimensions will minimize the total cardboard area and thus minimize the cost of the cardboard? **The minimizing dimensions are 6-by-6-by-2, made with 108 square inches of cardboard**.

#### 1. Draw a diagram and label with variables (see the following figure).



© John Wiley & Sons, Inc.

### 2. a. Express the thing you want to minimize, the cardboard area, as a function of the variables.

Cardboard area = 
$$x^2 + 6xy$$
 +  $xy + 2xy$ 

#### **b.** Use the given constraint to relate *x* to *y*.

$$Vol = l \cdot w \cdot h$$
$$72 = x \cdot x \cdot y$$

c. Solve for y and substitute in the equation from Step 2a to create a function of one variable.

$$y = \frac{72}{x^2} \qquad A = x^2 + 6xy$$
$$A(x) = x^2 + 6x\left(\frac{72}{x^2}\right)$$
$$= x^2 + \frac{432}{x}$$

#### 3. Find the domain.

x > 0 is obvious

y > 0 is also obvious

And if you make y small enough, say the height of a proton — great box, eh? — x would have to be astronomically big to make the volume 72 cubic inches. So, technically, there is no maximum value for x.

#### 4. Find the critical numbers.

$$A(x) = x^{2} + \frac{432}{x}$$

$$A'(x) = 2x - 432x^{-2}$$

$$0 = 2x - \frac{432}{x^{2}}$$

$$\frac{432}{x^{2}} = 2x$$

$$x = \sqrt[3]{216}$$

$$= 6$$

You know this number has to be a minimum because near the endpoints, say when x = 0.0001 or y = 0.0001, you get absurd boxes — either thin and tall like a mile-high toothpick or short and flat like a square piece of cardboard as big as a city block with a microscopic lip. Both of these would have *enormous* area and would be of interest only to calculus professors. (Whoops; another slight math omission. Do you see it?)

#### 5. Finish.

5

x = 6, so the total area is

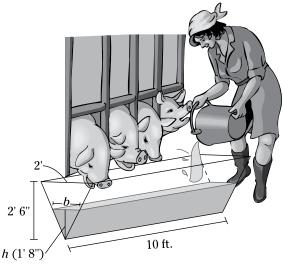
$$A(6) = 6^{2} + \frac{432}{6}$$
 And because  $y = \frac{72}{x^{2}}$ ,  
= 36 + 72  $y = 2$   
= 108

That's it — a 6-by-6-by-2 box made with 108 square inches of cardboard.

) When the depth of the swill falls to 1 foot 8 inches, how fast is the swill level falling? **It's** falling at a rate of <sup>9</sup>/<sub>10</sub> inches per minute.

1. Draw a diagram, labeling the diagram with any *unchanging* measurements and assigning variables to any *changing* things.

See the following figure.



© John Wiley & Sons, Inc.

Note that the figure shows the *unchanging* dimensions of the trough, 2 feet by 2 feet 6 inches by 10 feet, and these dimensions are *not* labeled with variable names like *l* (for length), *w* (for width), or *h* (for height). Also note that the *changing* things — the height (or depth) of the swill and the width of the surface of the swill (which gets narrower as the swill level falls) — *do* have variable names, *h* for height and *b* for base (I realize it's at the top, but it's the base of the upside-down triangle shape made by the swill). Finally, note that the height of 1 foot 8 inches — which is the height only at one particular point in time — is in parentheses to distinguish it from the other *unchanging* dimensions.

#### 2. List all given rates and the rate you're asked to figure out.

Express these rates as derivatives with respect to time. Give yourself a high-five if you realized that the thing that matters about the changing volume of swill is the *net* rate of change of volume.

Swill is coming in at 1 cubic foot per minute and is going out at  $3 \cdot \frac{1}{2}$  cubic feet per minute (for the three hogs) plus another  $\frac{1}{2}$  cubic feet per minute (the splashing). So the net is 1 cubic foot per minute going out — that's a *negative* rate of change. In calculus language, you write:

 $\frac{dV}{dt} = -1$  cubic foot per minute

You're asked to determine how fast the height is changing, so write:

 $\frac{dh}{dt} = ?$ 

#### 3. a. Write down a formula that involves the variables in the problem: V, h, and b.

The technical name for the shape of the trough is a *right prism*. And the shape of the swill in the trough — what you care about here — has the same shape. Imagine tipping this up so it stands vertically. Any shape that has a flat base and a flat top and that goes straight up from base to top has the same volume formula:  $Volume = area_{base} \cdot height$ .

Note that this "base" is the entire swill triangle and totally different from *b* in the figure; also this "height" is totally different from the swill height, *h*.

The area of the triangular base equals  $\frac{1}{2}bh$  and the height of the prism is 10 feet, so here's your formula:  $V = \frac{1}{2}bh \cdot 10 = 5bh$ .

Because *b* doesn't appear in your list of derivatives in Step 2, you want to get rid of it.

b. Find an equation that relates your unwanted variable, *b*, to some other variable in the problem so you can make a substitution and be left with an equation involving only *V* and *h*.

The triangular face of the swill is the same shape of the triangular side of the trough. If you remember geometry, you know that such similar shapes have proportional sides. So,

$$\frac{b}{2} = \frac{h}{2.5}$$
$$2.5b = 2h$$
$$b = 0.8h$$



Similar triangles often come up in related rate problems involving triangles, triangular prisms, and cones.

Now substitute 0.8*h* for *b* in the formula from Step 3a:

V = 5bh $= 5 \cdot 0.8h \cdot h$  $= 4h^{2}$ 

#### 4. Differentiate with respect to t.

$$\frac{dV}{dt} = 8h\frac{dh}{dt}$$



In all related rates problems, make sure you differentiate (like you do here in Step 4) *before* you substitute the values of the variables into the equation (like you do in the next step when you plug 1 foot 8 inches into *h*).

### 5. Substitute all known quantities into this equation and solve for $\frac{dh}{dt}$ .

You were given that h = 1'8'' (you must convert this to feet), and you figured out in Step 2 that  $\frac{dV}{dt} = -1$ , so

$$-1 = 8 \cdot 1\frac{2}{3} \cdot \frac{dh}{dt}$$
$$\frac{dh}{dt} = \frac{-1}{\frac{40}{3}}$$
$$= \frac{-3}{40} \text{ ft/min}$$
$$= \frac{-9}{10} \text{ inches/min}$$

Thus, when the swill level drops to a depth of 1 foot 8 inches, it's falling at a rate of  $\frac{9}{10}$  inches per minute. Mmm, mmm, good!

#### 6. Ask whether this answer makes sense.

Unlike the example problem, it's not easy to come up with a common-sense explanation of why this answer is or is not reasonable. But there's another type of check that works here and in many other related rates problems.

Take a very small increment of time — something much less than the time unit of the rates used in the problem. This problem involves rates per *minute*, so use 1 second for your time increment. Now ask yourself what happens in this problem in 1 second. The swill is leaving the trough at 1 cubic foot/minute; so in 1 second,  $\frac{1}{60}$  cubic foot will leave the trough. What does that do to the swill height? Because of the similar triangles mentioned in Step 3b, when the swill falls to a depth of 1 foot 8 inches, which is  $\frac{2}{3}$  of the height of the trough, the width of the surface of the swill must be  $\frac{2}{3}$  of the width of the trough — and that comes to  $\frac{1}{3}$  feet. So the surface area of the swill is  $1\frac{1}{3} \times 10$  feet.

Assuming the trough walls are straight (this type of simplification always works in this type of checking process), the swill that leaves the trough would form the shape of a *very*, *very* short box ("box" sounds funny because this shape is so thin; maybe "thin piece of plywood" is a better image).

The volume of a box equals *length* · *width* · *height*, thus

$$\frac{1}{60} = 10 \cdot 1\frac{1}{3} \cdot height$$
$$height = 0.00125$$

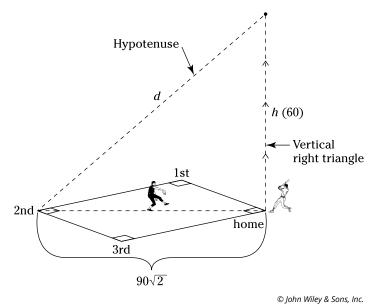
This tells you that in 1 second, the height should fall 0.00125 feet or something very close to it. (This process sometimes produces an exact answer and sometimes an answer with a very small error.) Now, finally, see whether this number agrees with the answer. Your answer was  $-\frac{9}{10}$  inches/minute. Convert this to *feet/second*:

$$-\frac{9}{10} \div 12 \div 60 = -0.00125$$

It checks.

When it reaches a height of 60 feet, it's moving up at a rate of 50 feet per second. At this point, how fast is the distance from second base to the ball growing? **The distance is growing at about 21.3 feet per second.** 

1. Draw your diagram and label it. See the following figure.



#### 2. List all given rates and the rate you're asked to figure out.

$$\frac{dh}{dt} = 50 \text{ ft/sec}$$
$$\frac{dd}{dt} = ?$$

6

3. Write a formula that involves the variables:

$$h^2 + \left(90\sqrt{2}\right)^2 = d^2$$

#### 4. Differentiate with respect to time:

$$2h\frac{dh}{dt} = 2d\frac{dd}{dt}$$

Like in the example problem, you're missing a needed value, *d*. So use the Pythagorean Theorem to get it:

$$h^{2} + (90\sqrt{2})^{2} = d^{2}$$
  
$$60^{2} + (90\sqrt{2})^{2} = d^{2}$$
  
$$d \approx \pm 140.7 \text{ feet} \text{ (You can reject the negative answer.)}$$

Now do the substitutions:

$$2h\frac{dh}{dt} = 2d\frac{dd}{dt}$$
$$2 \cdot 60 \cdot 50 = 2 \cdot 140.7 \frac{dd}{dt}$$
$$\frac{dd}{dt} = \frac{2 \cdot 60 \cdot 50}{2 \cdot 140.7}$$
$$\approx 21.3 \text{ ft/sec}$$

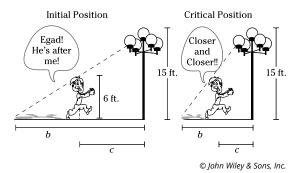
7

#### 5. Check whether this answer makes sense.

For this one, you're on your own. *Hint:* Use the Pythagorean Theorem to calculate  $d \frac{1}{50}$  second after the critical moment. Do you see why I picked this time increment?

Five feet before the man crashes into the lamppost, he's running at a speed of 15 miles per hour. At this point, how fast is the tip of the shadow moving? **It's moving at 25 miles per hour.** 

#### 1. The diagram thing: See the following figure.



#### 2. List the known and unknown rates.

 $\frac{dc}{dt} = -15$  miles/hour (This is negative because *c* is shrinking.)  $\frac{db}{dt} = ?$ 

#### 3. Write a formula that connects the variables.

This is another similar triangle situation. *Note:* For your two similar triangles, you can use either one of the above figures, but not both of them.

 $\frac{height_{big triangle}}{height_{little triangle}} = \frac{base_{big triangle}}{base_{little triangle}}$  $\frac{15}{6} = \frac{b}{b-c}$ 15b-15c = 6b9b = 15c3b = 5c

#### 4. Differentiate with respect to *t*.

$$3\frac{db}{dt} = 5\frac{dc}{dt}$$

8

#### 5. Substitute known values.

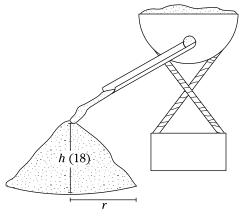
$$3\frac{db}{dt} = 5(-15)$$
$$\frac{db}{dt} = -25 \text{ miles/hour}$$

Thus, the top of the shadow is moving toward the lamppost at 25 miles per hour (and is thus gaining on the man at a rate of 25 - 15 = 10 miles/hour).

A somewhat unusual twist in this problem is that you never had to plug in the given distance of 5 feet. This is because the speed of the shadow is independent of the man's position.

If the height of the cone-shaped pile is always equal to the radius of the cone's base, how fast is the height of the pile increasing when it's 18 feet tall? **It's increasing at 2**<sup>1</sup>/<sub>3</sub> **inches per minute.** 

#### 1. Draw your diagram: See the following figure.



© John Wiley & Sons, Inc.

2. List the rates: 
$$\frac{dV}{dt} = 200$$
 cubic feet per minute,  $\frac{dh}{dt} = ?$ 

3. a. The formula thing:

$$V_{cone} = \frac{1}{3}\pi r^2 h$$

b. Write an equation relating r and h so that you can get rid of r:

r = h

What could be simpler? Now get rid of *r*:

$$V = \frac{1}{3}\pi h^2 h = \frac{1}{3}\pi h^3$$

#### 4. Differentiate:

$$\frac{dV}{dt} = \pi h^2 \frac{dh}{dt}$$

5. Substitute and solve for  $\frac{dh}{dt}$ :

$$200 = \pi \cdot 18^2 \frac{dh}{dt}$$
$$\frac{dh}{dt} \approx 0.196 \text{ ft/min} \approx 2\frac{1}{3} \text{ inches/min}$$

#### 6. Check whether this answer makes sense.

Calculate the increase in the height of the cone from the critical moment (h = 18) to  $\frac{1}{200}$  minute after the critical moment. When h = 18,  $V = \frac{1}{3}\pi(18)^3$ , or about 6107.256 cubic feet.  $\frac{1}{200}$  minute later, the volume (which grows at a rate of 200 cubic feet per minute) will increase by 1 cubic foot to about 6108.256 cubic feet. Now solve for *h*:

$$6,108.256 = \frac{1}{3}\pi h^{3}$$

$$h = \sqrt[3]{\frac{6,108.256}{\frac{1}{3}\pi}}$$

$$\approx 18,000982$$

Thus, in  $\frac{1}{200}$  minute, the height would grow from 18 feet to 18.000982 feet. That's a change of 0.000982 feet. Multiply that by 200 to get the change in 1 minute:  $0.000982 \cdot 200 \approx 0.196$ .

It checks.

### $(9) s(t) = 5t^2 + 4$

- a. At t = 2, the platypus's position is s(t) = 24 feet from the back of your boat.
- b. v(t) = s'(t) = 10t, so at t = 2, the platypus's velocity is s'(2) = 20 feet/second (20 is positive so that's toward the front of the boat).
- c. Speed is the absolute value of velocity, so the speed is also 20 ft/sec.
- d. Acceleration, a(t), equals v'(t) = s''(t) = 10. That's a constant, so the platypus's

acceleration is 10  $\frac{\text{feet/second}}{\text{second}}$  at all times.

 $(10) s(t) = 3t^4 - 5t^3 + t - 6$ 

- a. s(2) gives the platypus's position at t = 2; that's 3 ⋅ 2<sup>4</sup> 5 ⋅ 2<sup>3</sup> + 2 6, or 4 feet, from the back of the boat.
- **b.**  $v(t) = s'(t) = 12t^3 15t^2 + 1$ . At t = 2, the velocity is thus 37 feet per second.
- c. Speed is also 37 feet per second.

**d.**  $a(t) = v'(t) = s''(t) = 36t^2 - 30t \cdot a(2)$  equals 84  $\frac{\text{feet/second}}{\text{second}}$ .

s(t) = <sup>1</sup>/<sub>t</sub> + <sup>8</sup>/<sub>t<sup>3</sup></sub> - 3
 a. At t = 2, s(2) equals <sup>1</sup>/<sub>2</sub> + 1 - 3, or -1<sup>1</sup>/<sub>2</sub> feet. This means that the platypus is 1<sup>1</sup>/<sub>2</sub> feet behind the back of the boat.

**b.** 
$$v(t) = s'(t) = -t^{-2} - 24t^{-4}$$

$$v(2) = s'(2) = -2^{-2} - 24(2)^{-4}$$
$$= -\frac{1}{4} - \frac{24}{16}$$
$$= -1\frac{3}{4} \text{ feet/second}$$

A negative velocity means that the platypus is swimming "backward," in other words, he's swimming toward the left, moving away from the back of the boat.

negative velocity means the platypus is actually slowing down.

c. Speed = |velocity|, so the platypus's speed is  $1\frac{3}{4}$  feet/second. d.  $a(t) = v'(t) = s''(t) = 2t^{-3} + 96t^{-5}$ , or  $\frac{2}{t^3} + \frac{96}{t^5}$ . a(2) is therefore  $\frac{2}{8} + \frac{96}{32}$ , or  $3\frac{1}{4}$   $\frac{\text{feet/second}}{\text{second}}$ . Give yourself a pat on the back if you figured out that this positive acceleration with a

12)  $s(t) = 2t^3 - t^2 + 8t - 5$ 

**a.** Find the zeros of the velocity:

$$v(t) = s'(t) = 6t^{2} - 2t + 8$$
  
0 = 6t^{2} - 2t + 8  
= 3t^{2} - t + 4



No solutions because the discriminant is negative. The discriminant equals  $b^2 - 4ac$ .

The fact that the velocity is never zero means that the sloth never turns around. At t = 0, v(t) = 8 ft/sec which is positive, so the sloth moves away from the trunk for the entire interval t = 0 to t = 5.

b. and c. Because there are no turnaround points and because the motion is in the positive direction, the total distance and total displacement are the same: 265 feet.

Displacement = s(5) - s(0) = 260 - (-5) = 265

Whenever the total distance equals the total displacement, average speed also equals average velocity: 53 ft/sec.

Ave. vel. =  $\frac{\text{total displacement}}{\text{total time}} = \frac{s(5) - s(0)}{5 - 0} = \frac{265}{5} = 53 \text{ ft/sec}$ 

$$(13) s(t) = t^4 + t^2 - t$$

**a.** Find the zeros of v(t):  $v(t) = s'(t) = 4t^3 + 2t - 1$ 

You'll need your calculator for this:

Graph  $y = 4t^3 + 2t - 1$  and locate the x intercepts. There's just one:  $x \approx 0.385$ . That's the only zero of s'(t) = v(t).



Don't forget that a zero of a derivative can be a horizontal inflection as well as a local extremum. You get turnaround points only at the local extrema.

Because v(0) = -1 (a leftward velocity) and v(1) = 5 (a rightward velocity), s(0.385) must be a turnaround point (and it's also a local min on the position graph). Does the first derivative test ring a bell?

Thus, the sloth is going left from t = 0 sec to t = 0.385 sec and right from 0.385 to 5 sec. He turns around, obviously, at 0.385 sec when he is at  $s(0.385) = 0.385^4 + 0.385^2 - 0.385$ , or -0.215 meters. That's 0.215 meters to the left of the trunk. I presume you figured out that there must be another branch on the tree on the other side of the trunk to allow the sloth to go left to a negative position.

**b.** There are two legs of the sloth's trip. He goes left from t = 0 till t = 0.385, then right from t = 0.385 till t = 5. Just add up the *positive* lengths of the two legs.

$$length_{leg 1} = |s(0.385) - s(0)|$$
  
= |-0.215 - 0|  
= 0.215 meters  
$$length_{leg 2} = |s(5) - s(0.385)|$$
  
= |5<sup>4</sup> + 5<sup>2</sup> - 5 - (-0.215)  
= 645.215 meters

The total distance is thus 0.215 + 645.215, or 645.43 meters. That's one big tree! The branch is over 2,000 feet long.

His average speed is 645.43/5, or about 129.1 meters/second. That's one fast sloth! Almost 300 miles per hour.

c. Total displacement is s(5)-s(0), that's 645-0 = 645 meters. Lastly, his average velocity is simply total displacement divided by total time — that's 645/5, or 129 meters per second.

 $(14) \ s(t) = \frac{t+1}{t^2+4}$ 

**a.** Find the zeros of v(t):

$$v(t) = s'(t) = \frac{(t+1)'(t^2+4) - (t+1)(t^2+4)'}{(t^2+4)^2}$$
$$= \frac{t^2+4 - (2t^2+2t)}{(t^2+4)^2}$$
$$= \frac{-t^2 - 2t + 4}{(t^2+4)^2}$$

Set this equal to zero and solve:

$$\frac{-t^2 - 2t + 4}{(t^2 + 4)^2} = 0$$
  
$$-t^2 - 2t + 4 = 0$$
  
$$t = \frac{-2 \pm \sqrt{4 - (-16)}}{2}$$
  
$$\approx -3.236 \text{ or } 1.236$$

Reject the negative solution because it's outside the interval of interest: t = 0 to t = 5. So, the only zero velocity occurs at t = 1.236 seconds.

Because v(0) = 0.25 meters per second and  $v(5) \approx -0.037$ , the first derivative test tells you that s(1.236) must be a local max and therefore a turnaround point.

The sloth thus goes right from t = 0 till t = 1.236 seconds; then turns around at s(1.236), or about 0.405 meters to the right of the trunk, and goes left till t = 5.

**b.** His total distance is the sum of the lengths of the two legs:

going right = 
$$|s(1.236) - s(0)|$$
  
=  $|0.405 - 0.25|$   
 $\approx 0.155$   
going left =  $|s(5) - s(1.236)|$   
 $\approx 0.198$ 

Total distance is therefore about 0.155 + 0.198 = 0.353 meters. His average speed is thus about 0.353/5, or 0.071 meters per second. That's roughly a sixth of a mile/hour — much more like it for a sloth.

c. Total displacement is defined as final position minus initial position, so that's

$$s(5) - s(0) = \frac{6}{29} - \frac{1}{4}$$
$$\approx -0.043 \text{ meters}$$

And thus his average velocity is about -0.043/5, or -0.0086 meters per second. You're done.

- » Going off on a tangent
- » Doing  $\sqrt{37}$  in your head

## Chapter 9 Even More Practical Applications of Differentiation

n this chapter, you see more ways to use differentiation to solve real-world problems. The three general topics here — tangent line and normal line problems, linear approximation, and business and economics problems — all involve lines tangent to a curve. This shouldn't surprise you, because you're dealing with differentiation here, which is all about the slope of a curve (and that's the same thing as the slope of the line tangent to the curve). The problems in this chapter are all "practical" applications of differentiation in a sense, but some of them are — to be honest — much more likely to be found in a math book than in the real world. But at the other end of the spectrum, you find problems here like the economics problem of finding maximum profit. What could be more practical than that?

## Make Sure You Know Your Lines: Tangents and Normals

In everyday life, it's perfectly normal to go off on a tangent now and then. In calculus, on the other hand, there is nothing at all normal about a tangent. You need only note a couple points before you're ready to try some problems:

- At its point of *tangency*, a tangent line has the same slope as the curve it's tangent to. In calculus, whenever a problem involves slope, you should immediately think derivative. The derivative is the key to all tangent line problems.
- At its point of intersection to a curve, a normal line is perpendicular to the tangent line drawn at that same point. When any problem involves perpendicular lines, you use the rule that perpendicular lines have slopes that are opposite reciprocals. So all you do is use the derivative to get the slope of the tangent line, and then the opposite reciprocal of that gives you the slope of the normal line.

Ready to try a few problems? Say, that reminds me. I once had this problem with my carburetor. I took my car into the shop, and the mechanic told me the problem would be easy to fix, but when I went back to pick up my car . . . Wait a minute. Where was I?



Find all lines through (1, -4) either tangent to or normal to  $y = x^3$ . For each tangent line, give the point of tangency and the equation of the line; for the normal lines, give only the points of normalcy.

- **A.** Point of tangency is (2, 8); equation of tangent line is y = 12x 16. Points of normalcy are approximately (-1.539, -3.645), (-0.335, -0.038), and (0.250, 0.016).
  - 1. Find the derivative.
    - $y = x^3$  $y' = 3x^2$
  - 2. For the tangent lines, set the slope from the general point  $(x, x^3)$  to (1, -4) equal to the derivative and solve.

)

$$\frac{-4-x^{3}}{1-x} = 3x^{2}$$
  
-4-x<sup>3</sup> = 3x<sup>2</sup>-3x<sup>3</sup>  
2x<sup>3</sup>-3x<sup>2</sup>-4=0  
x=2 (I used my calculator.

3. Plug this solution into the original function to find the point of tangency.

The point is (2, 8).

4. Get your algebra fix by finding the equation of the tangent line that passes through (1, -4) and (2, 8).

You can use either the point-slope form or the two-point form to arrive at y = 12x - 16.

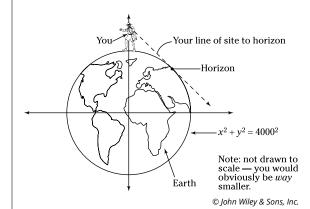
5. For the normal lines, set the slope from the general point  $(x, x^3)$  to (1, -4) equal to the opposite reciprocal of the derivative and solve.

$$\frac{-4-x^3}{1-x} = \frac{-1}{3x^2}$$
  
-12x<sup>2</sup>-3x<sup>5</sup> = x-1  
3x<sup>5</sup>+12x<sup>2</sup> + x-1 = 0  
 $x \approx -1.539, -0.335,$   
or 0.250 (Use your calculator.)

## 6. Plug these solutions into the original function to find the points of normalcy.

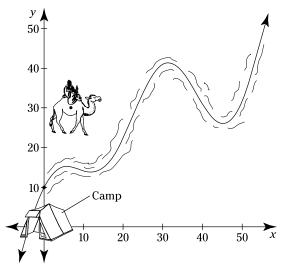
Plugging the points into  $y = x^3$  gives you the three points: (-1.539, -3.645), (-0.335, -0.038), and (0.250, 0.016).

- Two lines through the point (1, -3) are tangent to the parabola  $y = x^2$ . Determine the points of tangency.
- The Earth has a radius of 4,000 miles. Say you're standing on the shore and your eyes are 5' 3.36" above the surface of the water. How far out can you see to the horizon before the Earth's curvature makes the water dip below the horizon? See the following figure.



3

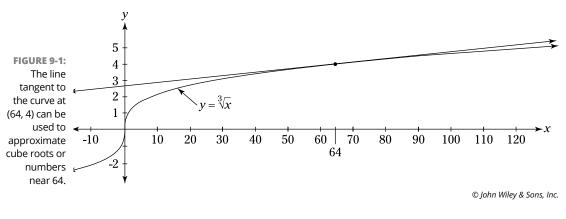
Find all lines through (0, 1) normal to the curve  $y = x^4$ . The results may surprise you. Before you begin solving this, graph  $y = x^4$  and put the cursor at (0, 1). Now guess where normal lines will be and whether they represent shortest paths or longest paths from (0, 1) to  $y = x^4$ . *Note:* Do *ZoomSqr* to get the distances on the graph to appear properly proportional to each other. An ill-prepared adventurer has run out of water on a hot, sunny day in the desert. He's 30 miles due north and 7 miles due east of his camp. His map shows a winding river — that by some odd coincidence happens to flow according to the function  $y = 10 \sin \frac{x}{10} + 10 \cos \frac{x}{5} + x$  (where his camp lies at the origin). See the following figure. What point along the river is closest to him? He figures that he and his camel can just barely make it another 15 miles or so. (*Hint:* The closest point must occur at a point of normalcy.)



© John Wiley & Sons, Inc.

## **Looking Smart with Linear Approximation**

Linear approximation is easy to do, and once you get the hang of it, you can impress your friends by approximating things like  $\sqrt[3]{70}$  in your head — like this: Bingo! 4.125. How did I do it? Look at Figure 9-1 and then at the example to see how I did it.



EXAMPLE **Q**.

Use linear approximation to estimate  $\sqrt[3]{70}$ .

. 4.125.

**1.** Find a perfect cube root near  $\sqrt[3]{70}$ .

You notice that  $\sqrt[3]{70}$  is near a no-brainer,  $\sqrt[3]{64}$ , which, of course, is 4. That gives you the point (64, 4) on the graph of  $y = \sqrt[3]{x}$ .

2. Find the slope of  $y = \sqrt[3]{x}$  (which is the slope of the tangent line) at x = 64.

 $y' = \frac{1}{3}x^{-2/3}$ , so the slope at 64 is  $\frac{1}{48}$ .

This tells you that — to approximate cube roots near 64 — you add (or subtract)  $\frac{1}{48}$  to 4 for each increase (or decrease) of one from 64. For example, the cube root of 65 is about  $4\frac{1}{48}$ , the cube root of 66 is about  $4\frac{2}{48}$ , or  $4\frac{1}{24}$ , the cube root of 67 is about  $4\frac{3}{48}$ , or  $4\frac{1}{16}$ , and the cube root of 63 is about  $3\frac{47}{48}$ . 3. Use the point-slope form to write the equation of the tangent line at (64, 4).

$$y - y_1 = m(x - x_1)$$
  
$$y - 4 = \frac{1}{48}(x - 64)$$
  
$$y = 4 + \frac{1}{48}(x - 64)$$

In the third line of the above equation, I put the 4 in the front of the right side of the equation (instead of at the far right, which might seem more natural) for two reasons. First, because doing so makes this equation jibe with the explanation at the end of Step 2 about starting at 4 and going up (or down) from there as you move away from the point of tangency. And second, to make this equation agree with the explanation at the end of Step 4. You'll see how it all works in a minute. 4. Because this tangent line runs so close to the function  $y = \sqrt[3]{x}$  near x = 64, you can use it to estimate cube roots of numbers near 64, like at x = 70.

$$y = 4 + \frac{1}{48} (70 - 64)$$
$$= 4 + \frac{6}{48} = 4\frac{1}{8}$$

By the way, in your calc text, the simple point-slope form from algebra (first equation line in Step 3 above) is probably rewritten in highfalutin calculus terms like this:

 $l(x) = f(x_0) + f'(x_0)(x - x_0)$ 

Don't be intimidated by this equation. It's just your friendly old algebra equation in disguise! Look carefully at it term by term and you'll see that it's mathematically identical to the point–slope equation tweaked like this:  $y = y_1 + m(x - x_1)$ . (The different subscript numbers, 0 and 1, have no significance.)

Estimate the 4th root of 17.

Approximate 3.01<sup>5</sup>.

	5
7	
1	

Estimate  $\sin \frac{\pi}{180}$ ; that's one degree, of course.

Approximate  $\ln(e^{10} + 5)$ .

## Calculus in the Real World: Business and Economics

This chapter concerns practical applications of differentiation. But the topics of the first two sections of the chapter — tangent and normal lines and linear approximation — though certainly applications of differentiation, are not exactly practical. So, in this section, you finally see honest-to-goodness practical problems about business and economics. Specifically, you see problems about *marginals*: marginal cost, marginal revenue, and marginal profit.

Marginals work exactly like linear approximation. In the example in the previous section on linear approximation, you take the derivative of  $y = \sqrt[3]{x}$  to find that the slope of the tangent line to  $y = \sqrt[3]{x}$  at (64, 4) is  $\frac{1}{48}$ . And that tells you that if you go one to the right (from 64 to 65) along  $y = \sqrt[3]{x}$ , the curve goes up approximately  $\frac{1}{48}$  (from 4 to about  $4\frac{1}{48}$ ). In economics problems, that extra bit that you go up (or down) — like that  $\frac{1}{48}$  — is called a *marginal*.



*Marginal cost* tells you the approximate increase in the cost function as you go one to the right along the function. It thus tells you the approximate cost of producing one more item. *Marginal revenue* and *marginal profit* work the same way. (Marginal cost and marginal revenue are almost always positive; marginal profit can be positive or negative.)



Marginal cost equals the derivative of the cost function. Marginal revenue equals the derivative of the revenue function.

Marginal profit equals the derivative of the profit function.



A thingamajob manufacturer finds that the demand function for his thingamajobs is

 $p = 600x^{-2/3}$ 

where p is the price of a thingamajob and x is the number of thingamajobs demanded. (Note that a demand function like this can also be called a price function.) The cost of producing x thingamajobs is given by the function,

 $C(x) = 4x + 150\sqrt[3]{x} + 1,000$ 

Determine the following:

- **a.** the approximate cost of producing the 126th thingamajob
- **b.** the approximate revenue from the 126th thingamajob
- c. the approximate profit from the 126th thingamajob

## **A.** a. \$6.00.

$$C(x) = 4x + 150\sqrt[3]{x} + 1,000$$
$$= 4x + 150x^{1/3} + 1,000$$
$$C'(x) = 4 + 50x^{-2/3}$$

That first derivative is the marginal cost function. The approximate cost of producing the 126th thingamajob is given by C'(125), so

$$C'(125) = 4 + 50(125)^{-2/3}$$
  
=  $4 + 50 \cdot \frac{1}{25}$   
=  $6$ 

The marginal cost at x = 125 is \$6.00. That's your answer.

## **b.** \$8.00.

Revenue equals the number of items sold, x, times the price per item, p, thus,

 $R(x) = x \cdot p$ =  $x (600x^{-2/3})$  (using the demand or price function) =  $600x^{1/3}$  $R'(x) = 200x^{-2/3}$ 

That's the marginal revenue function. The approximate revenue generated by the 126th thing amajob is given by R'(125):

$$R'(125) = 200(125)^{-2/3}$$
$$= 200 \cdot \frac{1}{25}$$
$$= 8$$

The marginal revenue at x = 125 is \$8.00, and that represents the approximate extra revenue generated for the firm by the sale of the 126th thingamajob. (By the way, strange as it may seem, this is not the same amount as the price of the 126th thingamajob. Don't sweat this; it has to do with the fact that if 126 thingamajobs are sold, the price for all 126 thingamajobs would be, in theory, a bit less than if only 125 thingamajobs are sold.)

**c.** \$2.00.

Profit equals revenue minus cost, so

$$P(x) = R(x) - C(x)$$
  
= 600x<sup>1/3</sup> - (4x + 150x<sup>1/3</sup> + 1000)  
= -4x + 450x<sup>1/3</sup> - 1000  
P'(x) = -4 + 150x<sup>-2/3</sup>

That's the marginal profit function. By the way, I do the above differentiation because I want to reinforce the idea that marginal profit is the derivative of the profit function. But you can get marginal profit more quickly in this problem — since you already have R'(x) and C'(x) — by using the fact that

$$P'(x) = R'(x) - C'(x)$$

You just subtract marginal cost from marginal revenue to get marginal profit.

Finally, find the profit generated for the firm by the sale of the 126th thingamajob.

$$P'(125) = -4 + 150 \cdot 125^{-2/3}$$
$$= -4 + 150 \cdot \frac{1}{25}$$
$$= 2$$

Thus, the 126th thingamajob generates a profit of \$2.00. And here's another shortcut. Did you notice that — since you already know R'(125) and C'(125) — all you needed to do to get P'(125) was to subtract C'(125) from R'(125)?

$$P'(125) = R'(125) - C'(125)$$
  
= 6 - 4  
= 2

I did it the long way because you often need to do it that way.

For Problems 9 through 12, use the following demand (or price) and cost functions for the production and sale of some widgets.

$$p(x) = 400 - 0.0002x^{1.5}$$
$$C(x) = 50,000 + 100x + 0.0001x^{3}$$



- **a.** What's the marginal cost at x = 100?
- **b.** What's the cost of producing the 201st widget?
- 10 **a.** What's the marginal revenue function?
  - **b.** What additional revenue is generated for the firm by the 101st, 401st, and 901st widgets?

11 What's the profit generated by the 401st, 901st, and 1,601st widgets?

- 12
- **a.** How many widgets should be manufactured and sold to maximize the firm's profit?
- **b.** What is that maximum profit?
- **c.** What price should the widgets be sold for to achieve this maximum profit?

## **Solutions to Differentiation Problem Solving**

) Two lines through the point (1, -3) are tangent to the parabola  $y = x^2$ . Determine the points of tangency. **The points of tangency are** (-1, 1) **and** (3, 9).

1. Express a point on the parabola in terms of x.

The equation of the parabola is  $y = x^2$ , so you can take a general point on the parabola (x, y) and substitute  $x^2$  for y. So your point is  $(x, x^2)$ .

2. Take the derivative of the parabola.

 $y = x^2$ y' = 2x

(

3. Using the slope formula,  $m = \frac{y_2 - y_1}{x_2 - x_1}$ , set the slope of the tangent line from (1, -3) to  $(x, x^2)$  equal to the derivative. Then solve for x.

$$\frac{x^2 - (-3)}{x - 1} = 2x$$
  

$$x^2 + 3 = 2x^2 - 2x$$
  

$$x^2 - 2x - 3 = 0$$
  

$$(x + 1)(x - 3) = 0$$
  

$$x = -1 \text{ or } 3$$

4. Plug these x coordinates into  $y = x^2$  to get the y coordinates.

$$y = (-1)^2 = 1$$
 and  
 $y = 3^2 = 9$ 

So there's one line through (1, -3) that's tangent to the parabola at (-1, 1) and another through (1, -3) that's tangent at (3, 9). You may want to confirm these answers by graphing the parabola and your two tangent lines:

y = -2(x+1)+1 and y = 6(x-3)+9

) How far out can you see to the horizon before the Earth's curvature makes the water dip below the horizon? **The horizon is about 2.83 miles away.** 

## 1. Write the equation of the Earth's circumference as a function of *y* (see the figure in the problem).

$$x^{2} + y^{2} = 4,000^{2}$$
  
 $y = \pm \sqrt{4,000^{2} - x^{2}}$ 

You can disregard the negative half of this circle because your line of sight will obviously be tangent to the upper half of the Earth.

2. Express a point on the circle in terms of x:  $(x, \sqrt{4,000^2 - x^2})$ .

#### 3. Take the derivative of the circle.

$$y = \sqrt{4,000^{2} - x^{2}}$$
  

$$y' = \frac{1}{2} (4,000^{2} - x^{2})^{-1/2} (-2x) \quad \text{(Chain Rule)}$$
  

$$= \frac{-x}{\sqrt{4,000^{2} - x^{2}}}$$

## 4. Using the slope formula, set the slope of the tangent line from your eyes to $(x, \sqrt{4,000^2 - x^2})$ equal to the derivative and then solve for x.

Your eyes are 5' 3.36'' above the top of the Earth at the point (0, 4,000) on the circle. Convert your height to miles; that's exactly 0.001 miles (what an amazing coincidence!). So the coordinates of your eyes are (0, 4,000.001).

$$\frac{y_2 - y_1}{x_2 - x_1} = m$$

$$\frac{\sqrt{4,000^2 - x^2} - 4,000.001}{x - 0} = \frac{-x}{\sqrt{4,000^2 - x^2}}$$

$$-x^2 = (4,000^2 - x^2) - 4,000.001\sqrt{4,000^2 - x^2} \qquad \text{(Cross-multiplication.)}$$

$$-4,000^2 = -4,000.001\sqrt{4,000^2 - x^2} \qquad \text{(Use your calculator, of course.)}$$

$$3,999.999 = \sqrt{4,000^2 - x^2} \qquad \text{(Now square both sides.)}$$

$$15,999,992 = 4,000^2 - x^2$$

$$x^2 = 8$$

$$x = 2\sqrt{2} \approx 2.83 \text{ miles}$$

Many people are surprised that the horizon is so close. What do you think?

By the way, you can solve this problem much more quickly with some basic high school geometry; no calculus is needed. Can you do it?

Find all lines through (0, 1) normal to the curve y = x<sup>4</sup>. Five normal lines can be drawn to y = x<sup>4</sup> from (0, 1). The points of normalcy are (-0.915, 0.702), (-0.519, 0.073), (0, 0), (0.519, 0.073), and (0.915, 0.702).

- 1. Express a point on the curve in terms of x: A general point is  $(x, x^4)$ .
- 2. Take the derivative.

 $y = x^4$  $y' = 4x^3$ 

3. Set the slope from (0, 1) to  $(x, x^4)$  equal to the opposite reciprocal of the derivative and solve.

$$\frac{x^4 - 1}{x - 0} = \frac{-1}{4x^3}$$
$$4x^7 - 4x^3 + x = 0$$
$$x(4x^6 - 4x^2 + 1) = 0$$
$$x = 0 \quad \text{or} \quad 4x^6 - 4x^2 + 1 = 0$$

Unless you have a special gift for solving 6th-degree equations, you better use your calculator — just graph  $y = 4x^6 - 4x^2 + 1$  and find all the x intercepts. There are x intercepts at about -0.915, -0.519, 0.519, and 0.915. Dig those palindromic numbers!

Plug these four solutions into y = x<sup>4</sup> to get the y coordinates (there's also the x = 0 no-brainer).

$$(-0.519)^4 = (0.519)^4 = \sim 0.073$$
  
 $(-0.915)^4 = (0.915)^4 = \sim 0.702$ 

You're done. Five normal lines can be drawn to  $y = x^4$  from (0, 1). The points of normalcy are (-0.915, 0.702), (-0.519, 0.073), (0, 0), (0.519, 0.073), and (0.915, 0.702).

I find this result interesting. First, because there are so many normal lines, and second, because the normal lines from (0, 1) to (-0.915, 0.702), (0, 0), and (0.915, 0.702) are all shortest paths (compared to other points in their respective vicinities). The other two normals are longest paths. This is curious: When a curve is concave away from a point, a normal to the curve can only be a local shortest path, so you might think that in the current problem, where  $y = x^4$  is everywhere concave *toward* (0, 1), you could get only locally longest paths. But it turns out that when a curve is concave toward a point, you can get either a local shortest or a local longest path.



I played slightly fast and loose with the math for the x = 0 solution. Did you notice that x = 0 doesn't work if you plug it back into the equation  $\frac{x^4 - 1}{x - 0} = \frac{-1}{4x^3}$  because both denominators become zero? However — promise not to leak this to your calculus teacher — this is okay here because both sides of the equation become  $\frac{\text{non-zero number}}{\text{zero}}$ . (Actually, they're both  $\frac{-1}{0}$ , but something like  $\frac{5}{0} = \frac{2}{0}$  would also work.) Non-zero over zero means a vertical line with undefined slope. So the  $\frac{-1}{0} = \frac{-1}{0}$  tells you that you have a vertical normal line at x = 0.

) What point along the river is closest to the adventurer? **The closest point is** (6.11, 15.26), which is 14.77 miles away.

1. Express a point on the curve in terms of *x*:

$$\left(x,\ 10\sin\frac{x}{10}+10\cos\frac{x}{5}+x\right)$$

2. Take the derivative.

$$y = 10\sin\frac{x}{10} + 10\cos\frac{x}{5} + x$$
$$y' = 10\cos\left(\frac{x}{10}\right) \cdot \frac{1}{10} - 10\sin\left(\frac{x}{10}\right) \cdot \frac{1}{5} + 1$$
$$= \cos\frac{x}{10} - 2\sin\frac{x}{5} + 1$$

3. Set the slope from (7, 30) to the general point equal to the opposite reciprocal of the derivative and solve.

$$\frac{30 - \left(10\sin\frac{x}{10} + 10\cos\frac{x}{5} + x\right)}{7 - x} = \frac{-1}{\cos\frac{x}{10} - 2\sin\frac{x}{5} + 1}$$



Unless you wear a pocket protector, don't even think about solving this equation without a calculator.

Solve on your calculator by graphing the following equation and finding the *x* intercepts:

$$y = \frac{30 - \left(10\sin\frac{x}{10} + 10\cos\frac{x}{5} + x\right)}{7 - x} - \frac{-1}{\cos\frac{x}{10} - 2\sin\frac{x}{5} + 1}$$



It's a bit tricky to find the *x* intercepts for this hairy function. You have to play around with your calculator's window settings a bit. And don't forget that your calculator will draw vertical asymptotes that look like zeros of the function, but are not. Now, it turns out that this function has an infinite number of *x* intercepts (I think). There's one between x = -18 and -19 and there are more at bigger negatives. And there's one between x = 97 and 98 and there are more at bigger positives. But these zeros represent points on the river so far away that they need not be considered. Only three zeros are plausible candidates for the closest trip to the river. To see the first candidate zero, set xmin = -1, xmax = 10, xscl = 1, ymin = -5, ymax = 25, and yscl = 5. To see the other two, set xmin = 10, xmax = 30, xscl = 1, ymin = -2, ymax = 10, and yscl = 1. These zeros are at roughly 6.11, 13.75, and 20.58.

## 4. Plug the zeros into the original function to obtain the *y* coordinates.

You get the following points of normalcy: (6.11, 15.26), (13.75, 14.32), and (20.58, 23.80).

5. Use the distance formula,  $D = \sqrt{(x_2 - x_1)^2 + (y_2 - y_1)^2}$ , to find the distance from our parched adventurer to the three points of normalcy.

The distances are 14.77 miles to (6.11, 15.26), 17.07 miles to (13.75, 14.32), and 14.93 miles to (20.58, 23.80). Using his trusty compass, he heads mostly south and a little west to (6.11, 15.26). An added benefit of this route is that it's in the direction of his camp.

- 5 ) Estimate the 4th root of 17. **The approximation is 2.03125.** 
  - 1. Write a function based on the thing you're trying to estimate.

 $f(x) = \sqrt[4]{x}$ 

2. Find a "round" number near 17 where the 4th root is very easy to get: that's 16, of course.

And you know  $\sqrt[4]{16} = 2$ . So the point (16, 2) is on *f*.

3. Determine the slope at your point.

$$f(x) = \sqrt[4]{x}$$
$$f'(x) = \frac{1}{4}x^{-3/4}$$
$$f'(16) = \frac{1}{32}$$

4. Use the point-slope form of a line to write the equation of the tangent line at (16, 2).

$$y-2 = \frac{1}{32}(x-16)$$

5. Plug your number into the tangent line and you have your approximation.

$$y = 2 + \frac{1}{32} (17 - 16)$$
$$= 2\frac{1}{32} \text{ or } 2.03125$$

The exact answer is about 2.03054. Your estimate is only  $\frac{3}{100}$  of 1 percent too big! Not too shabby. Extra credit question: No matter what 4th root you estimate with linear approximation, your answer will be too big. Do you see why?

## ) Approximate 3.01<sup>5</sup>. **The approximation is 247.05.**

#### 1. Write your function.

 $g(x) = x^5$ 

#### 2. Find your round number.

That's 3; well, duh. So your point is (3, 243).

#### 3. Find the slope at your point.

$$g'(x) = 5x^4$$
$$g'(3) = 405$$

#### 4. Write the tangent line equation.

$$y-y_1 = m(x-x_1)$$
  
 $y-243 = 405(x-3)$ 

#### 5. Get your approximation.

$$y = 243 + 405(3.01 - 3) = 247.05$$

Only  $\frac{1}{100}$  of a percent off.

) Estimate  $\sin \frac{\pi}{180}$ ; that's one degree, of course. **The approximation is**  $\frac{\pi}{180}$ .

You know the routine (the angle size near 1 degree whose sine you can easily compute is zero degrees):

 $p(x) = \sin x$ p(0) = 0, so (0, 0) is your point

 $p'(x) = \cos x$ p'(0) = 1, so 1 is the slope at (0, 0)

 $y - y_1 = m(x - x_1)$  y - 0 = 1(x - 0)y = x is the tangent line

Your number is  $x = \frac{\pi}{180}$ , so, since y = x, you get  $y = \frac{\pi}{180}$ .

This shows that for very small angles, the sine of the angle and the angle itself are approximately equal. (The same is true of the tangent of an angle, by the way.) The approximation of  $\frac{\pi}{180}$  is only  $\frac{1}{200}$  of a percent too big!

8 Approximate 
$$\ln(e^{10}+5)$$
. The approximation is  $10 + \frac{5}{e^{10}}$ 

Just imagine all the situations where such an approximation will come in handy!

$$q(x) = \ln(x)$$
  
 $q(e^{10}) = 10$ , so  $(e^{10}, 10)$  is your point

$$q'(x) = \frac{1}{x}$$
  
 $q'(e^{10}) = \frac{1}{e^{10}}$ , so  $\frac{1}{e^{10}}$  is the slope at  $(e^{10}, 10)$ 

$$y - y_1 = m(x - x_1)$$
  
y - 10 =  $\frac{1}{e^{10}} (x - e^{10})$   
y = 10 +  $\frac{1}{e^{10}} (x - e^{10})$  is the tangent line

Now you can plug in your number,  $x = e^{10} + 5$ :

$$y = 10 + \frac{1}{e^{10}} \left( \left( e^{10} + 5 \right) - e^{10} \right)$$
$$y = 10 + \frac{5}{e^{10}}$$

Hold on to your hat. This approximation is a mere 0.00000026% too big! 9) **a.** What's the marginal cost at x = 100? **\$103.00**.

$$C(x) = 50,000 + 100x + 0.0001x^{3}$$
$$C'(x) = 100 + 0.0003x^{2}$$
$$C'(100) = 100 + 0.0003(100)^{2}$$
$$= 100 + 3$$
$$= 103$$

**b.** What's the cost of producing the 201st widget? **\$112.00**.

$$C'(200) = 100 + 0.0003(200)^2$$
  
= 100 + 12  
= 112

**10**) **a.** What's the marginal revenue function?  $R'(x) = 400 - 0.0005x^{15}$ .

#### 1. Find the revenue function.

Revenue = (# of items sold)(price per item)  $R(x) = x(400 - 0.0002x^{1.5}) \quad (\text{using the price function})$   $= 400x - 0.0002x^{2.5}$ 

2. Take its derivative.

 $R'(x) = 400 - 0.0005x^{1.5}$ 

What additional revenue is generated for the firm by the 101st, 401st, and 901st widgets?
 \$399.50, \$396.00, and \$386.50, respectively.

$$R'(100) = 400 - 0.0005(100)^{1.5} = 399.50$$
$$R'(400) = 400 - 0.0005(400)^{1.5} = 396.00$$
$$R'(900) = 400 - 0.0005(900)^{1.5} = 386.50$$

<sup>11</sup> What's the profit generated by the 401st, 901st, and 1,601st widgets? **\$248.00, \$43.50, and** -**\$500.00, respectively.** 

Marginal profit = marginal revenue – marginal cost P'(x) = R'(x) - C'(x)  $= (400 - 0.0005x^{1.5}) - (100 + 0.0003x^2)$  $= 300 - 0.0005x^{1.5} - 0.0003x^2$ 

And so. . .

$$P'(400) = 300 - 0.0005(400)^{1.5} - 0.0003(400)^2 = 248$$
$$P'(900) = 300 - 0.0005(900)^{1.5} - 0.0003(900)^2 = 43.5$$
$$P'(1600) = 300 - 0.0005(1600)^{1.5} - 0.0003(1600)^2 = -500$$

This negative profit for the 1,601st widget tells you that the firm would lose money if it were to produce and sell that widget. Therefore, it will obviously want to produce and sell fewer widgets than that. See the solution to the next problem.

) **a.** How many widgets should be manufactured and sold to maximize the firm's profit? **974 widgets.** 

Like with any maximization problem, to find the maximum profit, you set the first derivative equal to zero and solve for *x*.

$$P'(x) = 300 - 0.0005x^{1.5} - 0.0003x^2$$
$$0 = 300 - 0.0005x^{1.5} - 0.0003x^2$$
$$x \approx 974.33$$

(You have to use your calculator for this gnarly function.)

Thus, the firm should produce and sell 974 widgets to maximize profits. (It's kind of obvious in this problem that the profit function hits a maximum at this *x* value; but, if you want to be more rigorous, you should show that this *x* value is indeed where a maximum occurs, as opposed to a minimum or a horizontal inflection point.) I did this problem like any maximization problem, without mentioning marginals. But, as you know, the first derivative of the profit is the marginal profit. So, the preceding math shows that the marginal profit is zero when 974 widgets are sold. Do you see why the maximum profit should occur where the marginal profit equals zero?

b. What is the maximum profit? \$143,877.52.

Determine the profit function and evaluate it at x = 974. (This is a very unusual calculus problem, by the way, where you determined the derivative, P'(x), before you had the function itself, P(x).)

$$P(x) = R(x) - C(x)$$
  
= 400x - 0.0002x<sup>2.5</sup> - (50,000 + 100x + 0.0001x<sup>3</sup>)  
= -50,000 + 300x - 0.0002x<sup>2.5</sup> - 0.0001x<sup>3</sup>  
P(974) ≈ 143,877.52

c. What price should the widgets be sold for to achieve this maximum profit? \$393.92.

Just plug 974 into the price function.

$$p(x) = 400 - 0.0002x^{1.5}$$
$$p(974) = 400 - 0.0002(974)^{1.5}$$
$$\approx 400 - 6.08$$
$$\approx 393.92$$

# Integration and Infinite Series

## IN THIS PART . . .

Use rectangles and other shapes to perform integration.

Learn about the annoying area function.

Get to know integration rules.

Work with integrals.

Tackle infinite series.

- » Reconnoitering rectangles
- » Trying trapezoids
- » Summing sigma sums
- » Defining definite integration

## Chapter **10** Getting into Integration

n this chapter, you begin the second major topic in calculus: *integration*. With integration you can find the total area or volume of weird shapes that, unlike triangles, spheres, cones, and other basic shapes, don't have simple area or volume formulas. You can use integration to total up other things as well. The basic idea is that when you have something (like a weird shape, say, an hourglass that doesn't have a volume formula) that you can't calculate directly, you use the magic of limits to sort of cut up the thing into an infinite number of tiny, infinitesimal pieces; you then calculate the volume of each tiny piece, and finally you add up the volumes of all the tiny pieces to get the total volume. But before getting into integration, you're going to warm up with some easy stuff: pre-pre-pre-calc — the area of rectangles.

By the way, despite the "kid stuff" quip, much of the material in this chapter and the first section of Chapter 11 is both more difficult and less useful than what follows it. If ever there was a time for the perennial complaint — "What is the point of learning this stuff?" — this is it. Now, some calculus teachers would give you all sorts of fancy arguments and pedagogical justifications for why this material is taught, but, let's be honest, the sole purpose of teaching these topics is to inflict maximum pain on calculus students. Well, you're stuck with it, so deal with it. The good news is that this material will make everything that comes later seem easy by comparison.

## Adding Up the Area of Rectangles: Kid Stuff

The material in this section — using rectangles to approximate the area of strange shapes — is part of every calculus course because integration rests on this foundation. But, in a sense, this material doesn't involve calculus at all. You could do everything in this section without calculus, and if calculus had never been invented, you could still approximate area with the methods described here.



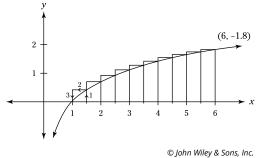
Using 10 right rectangles, estimate the area under  $f(x) = \ln x$  from 1 to 6.

- **A.** The approximate area is 6.181.
  - 1. Sketch  $f(x) = \ln x$  and divide the interval from 1 to 6 into ten equal increments.

Each increment will have a length of  $\frac{1}{2}$ , of course. See the figure in Step 2.

## 2. Draw a *right* rectangle for each of the ten increments.

You're doing *right* rectangles, so put your pen on the *right* end of the base of the first rectangle (that's at x = 1.5), draw straight up till you hit the curve, and then straight left till you're directly above the left end of the base (x = 1). Finally, going straight down, draw the left side of the first rectangle. See the following figure. I've indicated with arrows how you draw the first rectangle. Draw the rest the same way.



## 3. Use your calculator to calculate the height of each rectangle.

The heights are given by f(1.5), f(2), f(2.5), and so on, which are ln1.5, ln2, and so on again.

4. Because you multiply each height by the same base of <sup>1</sup>/<sub>2</sub>, you can save some time by doing the computation, like this:

$$\begin{split} &\frac{1}{2} \Big( \ln 1.5 + \ln 2 + \ln 2.5 + \ln 3 + \ln 3.5 + \\ &\ln 4 + \ln 4.5 + \ln 5 + \ln 5.5 + \ln 6 \Big) \\ &\approx \frac{1}{2} \Big( 0.405 + 0.693 + 0.916 + 1.099 + 1.253 + \\ &1.386 + 1.504 + 1.609 + 1.705 + 1.792 \Big) \\ &\approx \frac{1}{2} \Big( 12.362 \Big) \\ &\approx 6.181 \end{split}$$

1	1 to 6 ( with 10 <b>b.</b> How is area of <i>Hint:</i> C	ate the area under <i>f</i> ( (as in the example), b o left rectangles. s this approximation is btained with 10 right Compare individual re- estimates.	out this time related to the rectangles?	2	Approximate the same area again with 10 midpoint rectangles.
3	and Proble defend you allowed to	approximations from ems 1 and 2 from bes ur ranking. Obviously o cheat by first findin your calculator.	t to worst and 7, you're not	4	Use 8 left, right, and midpoint rectangles to approximate the area under $\sin x$ from 0 to $\pi$ .

## Sigma Notation and Riemann Sums: Geek Stuff

Now that you're warmed up, it's time to segue into summing some sophisticated sigma sums. Sigma notation may look difficult, but it's really just a shorthand way of writing a long sum.



In a sigma sum problem, you can pull anything through the sigma symbol to the outside except for a function of the *index* of summation (the *i* in the following example). Note that you can use any letter you like for the index of summation, though *i* and *k* are customary.



Evaluate 
$$\sum_{i=4}^{12} 5i^2$$
.

The sum is 3,180.

## 1. Pull the 5 through the sigma symbol.

$$5\sum_{i=4}^{12}i^{2}$$

2. Plug 4 into i, then 5, then 6, and so on up to 12, adding up all the terms.

$$=5(4^2+5^2+6^2+7^2+8^2+9^2+10^2+11^2+12^2)$$

3. Finish on your calculator.

$$=5(636)=3,180$$

Express  $50^3 + 60^3 + 70^3 + 80^3 + ... + 150^3$ with sigma notation.

- **A.** 1,000 $\sum_{i=1}^{11} (i+4)^3$ .
  - 1. Create the argument of the sigma function.

The jump amount between terms in a long sum will become the coefficient of the index of summation in a sigma sum, so you know that 10*i* is the basic term of your argument. You want to cube each term, so that gives you the following argument.

$$\sum (10i)^3$$

## 2. Set the range of the sum.

Ask yourself what *i* must be to make the first term equal  $50^3$ : That's 5, of course. And ask the same question about the last term of  $150^3$ : *i* must be 15. Put the 5 and the 15 on the sigma symbol like this:

$$=\sum_{i=5}^{15} (10i)^3$$

3. Simplify.

$$=\sum_{i=5}^{15}10^{3}i^{3}$$
$$=1,000\sum_{i=5}^{15}i^{3}$$

## 4. (Optional) Set the *i* to begin at zero or one.

It's often desirable to have *i* begin at 0 or 1. To turn the 5 into a 1, you subtract 4. Then subtract 4 from the 15 as well. To compensate for this subtraction, you add 4 to the *i* in the argument:

$$=1,000\sum_{i=1}^{11}(i+4)^3$$

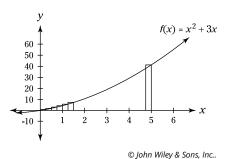




Estimate the area under  $f(x) = x^2 + 3x$ from 0 to 5 using 20 right rectangles. Use sigma notation where appropriate. Then use sigma notation to express the area approximation when you use *n* right rectangles.

- **A.** For 20 rectangles:  $\approx 84.2$ ; for *n* rectangles:  $\frac{475n^2 + 600n + 125}{6n^2}$ .
  - 1. Sketch the function and the first few and the last right rectangles.

See the following figure.



#### - ,-...., -. -...,

## 2. Add up the area of 20 rectangles.

Each has an area of *base* times *height*. So for starters you have

$$\sum_{20 \text{ rectangles}} (base \cdot height)$$

3. Plug in the base and height information to get your sigma summation.

The base of each rectangle is  $\frac{(5-0)}{20}$ , or  $\frac{1}{4}$ . So you have

$$\sum_{20} \frac{1}{4} height = \frac{1}{4} \sum_{20} height.$$

The height of the first rectangle is

 $f\left(\frac{1}{4}\right)$ , the second is  $f\left(\frac{2}{4}\right)$ , the third

is  $f\left(\frac{3}{4}\right)$ , and so on until the last rectangle, which has a height of f(5). This is where the index, *i*, comes in. You can see that the jump amount from term to term is  $\frac{1}{4}$ , so the argument will contain

$$\frac{1}{4}i:\frac{1}{4}\sum_{20}f\left(\frac{1}{4}i\right).$$

## 4. Create the sum range.

*i* has to equal 1 to make the first term  $f\left(\frac{1}{4}\right)$ . And because you have to add up 20 rectangles, *i* has to run through 20 numbers, so it goes from 1 to 20:  $\frac{1}{4}\sum_{i=1}^{20} f\left(\frac{1}{4}i\right)$ .

5. Replace the general function expression with your specific function,  $f(x) = x^2 + 3x$ .

$$\frac{1}{4}\sum_{i=1}^{20}\left[\left(\frac{1}{4}i\right)^2 + 3\left(\frac{1}{4}i\right)\right]$$

6. Simplify, pulling everything to the outside, except functions of *i*.

$$= \frac{1}{4} \sum_{i=1}^{20} \left(\frac{1}{4}i\right)^2 + \frac{1}{4} \sum_{i=1}^{20} 3\left(\frac{1}{4}i\right)$$
$$= \frac{1}{4} \sum_{i=1}^{20} \frac{1}{16}i^2 + \frac{1}{4} \sum_{i=1}^{20} \frac{3}{4}i$$
$$= \frac{1}{64} \sum_{i=1}^{20} i^2 + \frac{3}{16} \sum_{i=1}^{20} i$$

7. Compute the area, using the following rules for summing consecutive integers and consecutive squares of integers.

The sum of the first *n* integers equals  $\frac{n(n+1)}{2}$ , and the sum of the squares of the first *n* integers equals  $\frac{n(n+1)(2n+1)}{6}$ .

6 So now you've got:

$$\frac{1}{64} \left( \frac{20(20+1)(2\cdot 20+1)}{6} \right) + \frac{3}{16} \left( \frac{20(20+1)}{2} \right)$$
$$= \frac{1}{64} \left( \frac{20\cdot 21\cdot 41}{6} \right) + \frac{3}{16} \cdot 10 \cdot 21$$
$$= \frac{17,220}{384} + \frac{630}{16}$$
$$\approx 84.2$$

## 8. Express the sum of *n* rectangles instead of 20 rectangles.

Look back at Step 5. The  $\frac{1}{4}$  outside and the two  $\frac{1}{4}$ s inside come from the width of the rectangles that you got by dividing 5 (the span) by 20. So the width of each rectangle could have been written as  $\frac{5}{20}$ . To add *n* rectangles instead of 20, just replace the 20 with an *n* — that's  $\frac{5}{n}$ . So the three  $\frac{1}{4}$ s become  $\frac{5}{n}$ . At the same time, replace the 20 on top of the  $\sum$  with an *n*:

$$\frac{5}{n}\sum_{i=1}^{n}\left[\left(\frac{5}{n}i\right)^{2}+3\left(\frac{5}{n}i\right)\right]$$

9. Simplify as in Step 6.

$$= \frac{5}{n} \sum_{i=1}^{n} \left(\frac{5}{n}i\right)^{2} + \frac{5}{n} \sum_{i=1}^{n} 3\left(\frac{5}{n}i\right)^{2}$$
$$= \frac{5}{n} \sum_{i=1}^{n} \frac{25}{n^{2}}i^{2} + \frac{5}{n} \sum_{i=1}^{n} \frac{15}{n}i$$
$$= \frac{125}{n^{3}} \sum_{i=1}^{n}i^{2} + \frac{75}{n^{2}} \sum_{i=1}^{n}i$$

10. Now replace the sigma sums with the expressions for the sums of integers and squares of integers, like you did in Step 7.

$$=\frac{125}{n^3}\left(\frac{n(n+1)(2n+1)}{6}\right) + \frac{75}{n^2}\left(\frac{n(n+1)}{2}\right)$$
$$=\frac{250n^2 + 375n + 125}{6n^2} + \frac{75n^2 + 75n}{2n^2}$$
$$=\frac{475n^2 + 600n + 125}{6n^2}$$

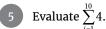
Done! Finally! That's the formula for approximating the area under  $f(x) = x^2 + 3x$  from 0 to 5 with *n* rectangles — the more you use, the better your estimate. I bet you can't wait to do one of these problems on your own.

Check this result by plugging 20 into n to see whether you get the same answer as with the 20-rectangle version of this problem.

$$=\frac{475(20)^2+600(20)+125}{6(20)^2}\approx 84.2$$

It checks.

6 Evaluate  $\sum_{i=0}^{9} (-1)^i (i+1)^2$ .



7 Evaluate $\sum_{i=1}^{50} (3i^2 + 2i)$ .	8 Express the following sum with sigma notation: 30 + 35 + 40 + 45 + 50 + 55 + 60.
2 Express the following sum with sigma notation: 8 + 27 + 64 + 125 + 216.	Use sigma notation to express the following: -2+4-8+16-32+64-128+256-512+1,024.



Use sigma notation to express an 8-rightrectangle approximation of the area under  $g(x)=2x^2+5$  from 0 to 4. Then compute the approximation. Using your result from Problem 11, write a formula for approximating the area under g from 0 to 5 with n rectangles.

## Close Isn't Good Enough: The Definite Integral and Exact Area

Now, finally, the first calculus in this chapter. Why settle for approximate areas when you can use the definite integral to get exact areas?

The exact area under a curve between *a* and *b* is given by the *definite integral*, which is defined as follows:

$$\int_{a}^{b} f(x) dx = \lim_{n \to \infty} \sum_{i=1}^{n} \left[ f(x_i) \cdot \left( \frac{b-a}{n} \right) \right]$$

In plain English, this simply means that you can calculate the exact area under a curve between two points by using the kind of formula you got in Step 10 of the previous example and then taking the limit of that formula as *n* approaches infinity. This gives you the exact area because it sort of uses an infinite number of infinitely narrow rectangles. (Okay, so maybe that wasn't *plain*, but at least it was English.)



The function inside the definite integral is called the integrand.



The answer for the example in the last section gives the approximate area under  $f(x) = x^2 + 3x$  from 0 to 5 given

by *n* rectangles as  $\frac{475n^2 + 600n + 125}{6n^2}$ .

For 20 rectangles, you found the approximate area of ~84.2. With this formula and your calculator, compute the approximate area given by 50, 100, 1,000, and 10,000 rectangles; then use the definition of the definite integral to compute the exact area.

## **A.** The exact area is $79.1\overline{6}$ .

 $Area_{50R} = \frac{475 \cdot 50^2 + 600 \cdot 50 + 125}{6 \cdot 50^2}$ = 81.175  $Area_{100R} \approx 80.169$  $Area_{1,000R} \approx 79.267$  $Area_{1,000R} \approx 79.267$ 

These estimates are getting better and better; they appear to be headed toward something near 79. Now for the magic of calculus — actually (sort of) adding up an infinite number of rectangles.

$$\int_{a}^{b} f(x) dx = \lim_{n \to \infty} \sum_{i=1}^{n} \left[ f(x_i) \cdot \left(\frac{b-a}{n}\right) \right]$$

$$\int_{0}^{5} \left( x^2 + 3x \right) dx = \lim_{n \to \infty} \left( \frac{475n^2 + 600n + 125}{6n^2} \right)$$

$$= \frac{475}{6}$$

$$= 79.1\overline{6} \text{ or } 79\frac{1}{6}$$

The answer of  $\frac{475}{6}$  follows immediately from the horizontal asymptote rule (see Chapter 4). You can also break the fraction in Line 2 above into three pieces and do the limit the long way:

$$= \lim_{n \to \infty} \left( \frac{475n^2 + 600n + 125}{6n^2} \right)$$
$$= \lim_{n \to \infty} \frac{475}{6} + \lim_{n \to \infty} \frac{100}{n} + \lim_{n \to \infty} \frac{125}{6n^2}$$
$$= \frac{475}{6} + 0 + 0$$
$$= \frac{475}{6}$$

**a.** Given the following formulas for *n* left, right, and midpoint rectangles for the area under  $x^2 + 1$  from 0 to 3, approximate the area with 50, 100, 1,000, and 10,000 rectangles with each of the three formulas:

$$L_{n \, rect.} = \frac{24n^2 - 27n + 9}{2n^2}$$
$$R_{n \, rect.} = \frac{24n^2 + 27n + 9}{2n^2}$$
$$M_{n \, rect.} = \frac{48n^2 - 9}{4n^2}$$

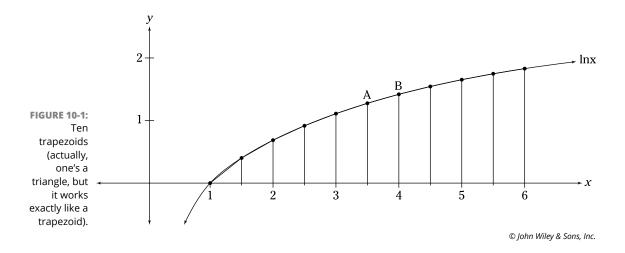
**b.** Use the definition of the definite integral with each of three formulas from the first part of the problem to determine the exact area under  $x^2 + 1$  from 0 to 3.

In Problem 11, you estimate the area under  $g(x) = 2x^2 + 5$  from 0 to 4 with 8 right rectangles. The result is 71 square units.

- **a.** Use your result from Problem 12 to approximate the area under *g* with 50, 100, 1,000, and 10,000 right rectangles.
- **b.** Now use your result from Problem 12 and the definition of the definite integral to determine the *exact* area under  $g(x) = 2x^2 + 5$  from 0 to 4.

## Finding Area with the Trapezoid Rule and Simpson's Rule

To close this chapter, I give you two more ways to approximate an area. You can use these methods when finding the exact area is impossible. (Just take my word for it that there are functions that can't be handled with ordinary integration to get an exact area.) With the trapezoid rule, you draw trapezoids under the curve instead of rectangles. See Figure 10-1, which shows the same function I used for the first example in this chapter.



*Note:* You can't actually see the trapezoids, because their tops mesh with the curve,  $y = \ln x$ . But between each pair of points, such as A and B, there's a straight trapezoid top in addition to the curved piece of  $y = \ln x$ .



**The Trapezoid Rule:** You can approximate the exact area under a curve between a and b with a sum of trapezoids given by the following formula. In general, the more trapezoids, the better the estimate.

$$T_{n} = \frac{b-a}{2n} \Big[ f(x_{0}) + 2f(x_{1}) + 2f(x_{2}) + 2f(x_{3}) + \dots + 2f(x_{n-1}) + f(x_{n}) \Big]$$

where *n* is the number of trapezoids,  $x_0$  equals *a*, and  $x_1$  through  $x_n$  are the equally spaced *x* coordinates of the right edges of trapezoids 1 through *n*.

Simpson's Rule also uses trapezoid-like shapes, except that the top of each "trapezoid" — instead of being a straight, slanting segment, as "shown" in Figure 10-1 — is a curve (actually a small piece of a parabola) that very closely hugs the function. Because these little parabola pieces are so close to the function, Simpson's Rule gives the best area approximation of any of the methods. If you're wondering why you should learn the Trapezoid Rule when you can just as easily use Simpson's Rule and get a more accurate estimate, chalk it up to just one more instance of the sadism of calculus teachers.



Simpson's Rule: You can approximate the exact area under a curve between a and b with a sum of parabola-topped "trapezoids," given by the following formula. In general, the more REMEMBER "trapezoids," the better the estimate.

$$S_{n} = \frac{b-a}{3n} \Big[ f(x_{0}) + 4f(x_{1}) + 2f(x_{2}) + 4f(x_{3}) + 2f(x_{4}) + \dots + 4f(x_{n-1}) + f(x_{n}) \Big]$$

where *n* is *twice* the number of "trapezoids" and  $x_0$  through  $x_n$  are the n+1 evenly spaced x coordinates from *a* to *b*.



Estimate the area under  $f(x) = \ln x$ from 1 to 6 with 10 trapezoids. Then compute the percent error.

- **A.** The approximate area is 5.733. The error is about 0.31%.
  - 1. Sketch the function and the 10 trapezoids.

Already done — refer to Figure 10-1.

2. List the values for a, b, and n, and determine the 11 x values,  $x_0$ through  $x_{10}$  (the left edge of the first trapezoid plus the 10 right edges of the 10 trapezoids).

Note that in this and all similar problems, *a* equals  $x_0$  and *b* equals  $x_n$  ( $x_{10}$  here).

a=1b = 6n = 10 $x_0 = 1, x_1 = 1.5, x_2 = 2, x_3 = 2.5, \dots, x_{10} = 6$ 

#### 3. Plug these values into the Trapezoid Rule formula and solve.

$$T_{10} = \frac{6-1}{2 \cdot 10} \left( \ln 1 + 2 \ln 1.5 + 2 \ln 2 + 2 \ln 2.5 + 2 \ln 3 + 2 \ln 3.5 + 2 \ln 4 + 2 \ln 4.5 + 2 \ln 5 + 2 \ln 5.5 + \ln 6 \right)$$
  

$$\approx \frac{5}{20} \left( 0 + 0.811 + 1.386 + 1.833 + 2.197 + 2.506 + 2.773 + 3.008 + 3.219 + 3.409 + 1.792 \right)$$
  

$$\approx 5.733$$

#### 4. Compute the percent error.

My TI-89 tells me that the exact area is 5.7505568153635... For this problem, round that off to 5.751. The percent error is given by the error divided by the exact area. So that gives you:

percent error 
$$\approx \frac{5.751 - 5.733}{5.751} \approx 0.0031 = 0.31\%$$

Compare this to the 10-midpointrectangle error you compute in the solution to Problem 2: a 0.14% error. In general, the error with a trapezoid estimate is roughly twice the corresponding midpoint-rectangle error.

- **Q.** Estimate the area under  $f(x) = \ln x$ from 1 to 6 with 10 Simpson's Rule "trapezoids." Then compute the percent error.
- **A.** The approximate area is 5.751. The error is a mere 0.00069%.
  - List the values for a, b, and n, and determine the 21 x values, x<sub>0</sub> through x<sub>20</sub> (the 11 edges and the 10 base midpoints of the 10 curvytopped "trapezoids").

a = 1 b = 6 n = 20 $x_0 = 1, x_1 = 1.5, x_2 = 2, x_3 = 2.5, \dots, x_{20} = 6$ 

#### 2. Plug these values into the formula.

$$S_{20} = \frac{6-1}{3 \cdot 20} \left( \ln 1 + 4 \ln 1.25 + 2 \ln 1.5 + 4 \ln 1.75 + 2 \ln 2 + ... + 4 \ln 5.75 + \ln 6 \right)$$
$$\approx \frac{5}{60} \left( 69.006202893232 \right)$$
$$\approx 5.7505169$$

#### 3. Figure the percent error.

The exact answer, again, is 5.7505568153635. Round that off to 5.7505568.

percent error  $\approx \frac{5.7505568 - 5.7505169}{5.7505568}$  $\approx 0.0000069$ = 0.00069%

— way better than either the midpoint or trapezoid estimate. Impressed?



Continuing with Problem 4, estimate the area under  $y = \sin x$  from 0 to  $\pi$  with 8 trapezoids, and compute the percent error.

16

Estimate the same area as Problem 15 with 16 and 24 trapezoids, and compute the percent errors.

4		
	17	
	1/	

Approximate the same area as Problem 15 with eight Simpson's Rule "trapezoids" and compute the percent error. Use the following shortcut to figure  $S_{20}$  for the area under  $\ln x$  from 1 to 6. (Use the results from Problem 2 and the first example in this section.)

**Shortcut:** If you know the midpoint and trapezoid estimates for *n* rectangles, you can easily compute the Simpson's Rule estimates for *n* curvy-topped "trapezoids" with the following formula:

 $S_{2n} = \frac{M_n + M_n + T_n}{3}$ 

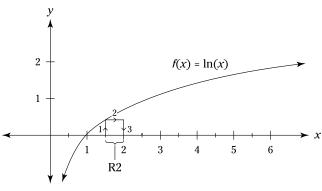
## **Solutions to Getting into Integration**

- ) **a.** Estimate the area under  $f(x) = \ln x$  from 1 to 6, but this time with 10 *left* rectangles. **The area is 5.285.** 
  - 1. Sketch a graph and divide the intervals into 10 subintervals.
  - 2. a. Draw the first left rectangle by putting your pen at the *left* end of the first base (that's at x = 1) and going straight up till you hit the function.

Whoops. You're already *on* the function at x = 1, right? So, guess what? For this particular problem, there is no first rectangle — or you could say it's a rectangle with a height of zero and an area of zero.

b. Draw the "second" rectangle by putting your pen at x = 1.5, going straight up till you hit  $f(x) = \ln x$ ; then go *right* till you're directly above x = 2; and then go down to the x axis.

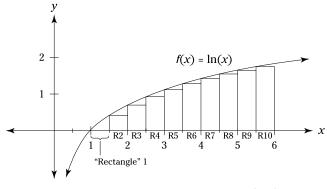
See the following figure.



© John Wiley & Sons, Inc.

#### 3. Draw the rest of the rectangles.

See the following figure.



© John Wiley & Sons, Inc.

#### 4. Compute your approximation.

$$Area_{10 \text{ LRs}} = \frac{1}{2} (\ln 1 + \ln 1.5 + \ln 2 + \ln 2.5 + \ln 3 + \ln 3.5 + \ln 4 + \ln 4.5 + \ln 5 + \ln 5.5)$$
  
=  $\frac{1}{2} (0 + 0.405 + 0.693 + 0.916 + 1.099 + 1.253 + 1.386 + 1.504 + 1.609 + 1.705)$   
=  $\frac{1}{2} (10.57)$   
= 5.285

b. How is this approximation related to the area obtained with 10 right rectangles?
The only difference is that the sum for left rectangles has a 0 at the left end and the sum for right rectangles has a 1.792 at the right end. The other 9 numbers in both sums are the same. Look at the second line in the computation in Step 4 above. Note that the sum of the 10 numbers inside the parentheses includes the first 9 numbers in the computation for right rectangles, which you see in Step 4 of the answer to the first example in this chapter. The only difference in the two sums is the left-most number in the left-rectangle sum and the right-most number in the right-rectangle sum.

If you look at the figure in Step 2 of the example and at the figure in Step 3 of the solution to 1(a), you'll see why this works out this way. The first rectangle in the example figure is identical to the second rectangle in the solution 1(a) figure. The second rectangle in the example figure is identical to the third rectangle in the solution 1(a) figure, and so on. The only difference is that the solution 1(a) figure contains the left-most "rectangle" (the one with a height of zero) and the example figure contains the tall, right-most rectangle.



A left-rectangle sum and a right-rectangle sum will always differ by an amount equal to the difference in area of the left-most left rectangle and the right-most right rectangle. (Memorize this sentence and recite it in class — with your right index finger pointed upward for effect. You'll instantly become a babe [dude] magnet.)

Approximate the same area again with 10 midpoint rectangles. **The approximate** area is **5.759.** 

- 1. Sketch your curve and the 10 subintervals again.
- 2. Compute the midpoints of the bases of all rectangles.

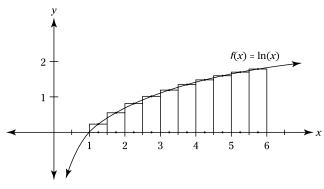
This should be a no-brainer: 1.25, 1.75, 2.25, ..., 5.75.

#### 3. Draw the first rectangle.

Start on the point on  $f(x) = \ln x$  directly above x = 1.25, then go left till you're above x = 1 and right till you're above x = 1.5, and then go down from both these points to make the two sides.

#### 4. Draw the other nine rectangles.

See the following figure.





#### 5. Compute your estimate.

3

$$Area_{10 \text{ LRs}} = \frac{1}{2} \left( \ln 1.25 + \ln 1.75 + \ln 2.25 + \ln 2.75 + \ln 3.25 + \ln 3.75 + \ln 4.25 + \ln 4.75 + \ln 5.25 + \ln 5.75 \right)$$
$$= \frac{1}{2} \left( 0.223 + 0.560 + 0.811 + 1.012 + 1.179 + 1.322 + 1.447 + 1.558 + 1.658 + 1.749 \right)$$
$$\approx 5.760$$

Rank the approximations from the example and Problems 1 and 2 from best to worst and defend your ranking. The midpoint rectangles give the best estimate because each rectangle goes above the curve (in this sense, it's too big) and also leaves an uncounted gap below the curve (in this sense, it's too small). These two errors cancel each other out to some extent. By the way, the exact area is about 5.751. The approximate area with 10 midpoint rectangles, 5.759, is only about 0.14% off.

It's harder to rank the left versus the right rectangle estimates. Kudos if you noticed that because of the shape of  $f(x) = \ln x$ , right rectangles will give a slightly better estimate (technically, it's because  $\ln x$  is concave *down* and *increasing*). It turns out that the right-rectangle approximation is off by 7.48%, and the left-rectangle estimate is off by 8.10%. If you missed this question, don't sweat it. It's basically an extra-credit type question.

) Use 8 left, right, and midpoint rectangles to approximate the area under sin x from 0 to π. **The approximations are, respectively, 1.974, 1.974, and 2.013.** 

Let's cut to the chase. Here are the computations for 8 left rectangles, 8 right rectangles, and 8 midpoint rectangles:

$$Area_{8 LR} = \frac{\pi}{8} \left( \sin 0 + \sin \frac{\pi}{8} + \sin \frac{2\pi}{8} + \sin \frac{3\pi}{8} + \sin \frac{4\pi}{8} + \sin \frac{5\pi}{8} + \sin \frac{6\pi}{8} + \sin \frac{7\pi}{8} \right)$$
$$\approx \frac{\pi}{8} \left( 0 + 0.383 + 0.707 + 0.924 + 1 + 0.924 + 0.707 + 0.383 \right) = \frac{\pi}{8} \left( 5.027 \right) \approx 1.974$$

$$\begin{aligned} Area_{8\ \mathrm{RR}} &= \frac{\pi}{8} \Big( \sin\frac{\pi}{8} + \sin\frac{2\pi}{8} + \sin\frac{3\pi}{8} + \sin\frac{4\pi}{8} + \sin\frac{5\pi}{8} + \sin\frac{6\pi}{8} + \sin\frac{7\pi}{8} + \sin\pi \Big) \\ &\approx \frac{\pi}{8} \Big( 0.383 + 0.707 + 0.924 + 1 + 0.924 + 0.707 + 0.383 + 0 \Big) = \frac{\pi}{8} \Big( 5.027 \Big) \approx 1.974 \\ Area_{8\ \mathrm{MR}} &= \frac{\pi}{8} \Big( \sin\frac{\pi}{16} + \sin\frac{3\pi}{16} + \sin\frac{5\pi}{16} + \sin\frac{7\pi}{16} + \sin\frac{9\pi}{16} + \sin\frac{11\pi}{16} + \sin\frac{13\pi}{16} + \sin\frac{15\pi}{16} \Big) \\ &\approx \frac{\pi}{8} \Big( 0.195 + 0.556 + 0.831 + 0.981 + 0.981 + 0.831 + 0.556 + 0.195 \Big) = \frac{\pi}{8} \Big( 5.126 \Big) \approx 2.013 \end{aligned}$$

The exact area under  $\sin x$  from 0 to  $\pi$  has the wonderfully simple answer of 2. The error of the midpoint rectangle estimate is 0.65%, and the other two have an error of 1.3%. The left and right rectangle estimates are the same, by the way, because of the symmetry of the sine wave.

**5** 
$$\sum_{i=1}^{10} 4 = 40$$

As often happens with many types of problems in mathematics, this very simple version of a sigma sum problem is surprisingly tricky. Here, there's no place to plug in the *i* values, so all the *i* does is work as a counter:

To make the terms in a sigma sum alternate between positive and negative, use a -1 raised to a power in the argument. The power will usually be *i* or *i* + 1.

Use sigma notation to express an eight-right-rectangle approximation of the area under  $g(x) = 2x^2 + 5$  from 0 to 4. Then compute the approximation. The notation and approximation are  $\frac{1}{4}\sum_{i=1}^{8} i^2 + 20 = 71$ .

**1.** Sketch g(x).

You're on your own.

2. Express the basic idea of your sum:

$$\sum_{8 \text{ rectangles}} (base \cdot height)$$

3. Figure the base and plug in.

$$base = \frac{4-0}{8} = \frac{1}{2}$$
$$\sum_{8} \left(\frac{1}{2} \cdot height\right) = \frac{1}{2} \sum_{8} height$$

4. Express the height as a function of the index of summation, and add the limits of summation:

$$\frac{1}{2}\sum_{i=1}^{8}g\left(\frac{1}{2}i\right)$$

5. Plug in your function,  $g(x) = 2x^2 + 5$ .

$$=\frac{1}{2}\sum_{i=1}^{8}\left[2\left(\frac{1}{2}i\right)^{2}+5\right]$$

6. Simplify:

$$=\frac{1}{2}\sum_{i=1}^{8}2\left(\frac{1}{2}i\right)^{2}+\frac{1}{2}\sum_{i=1}^{8}5=\sum_{i=1}^{8}\left(\frac{1}{2}\right)^{2}i^{2}+\frac{1}{2}\cdot40=\frac{1}{4}\sum_{i=1}^{8}i^{2}+20$$

7. Use the sum of squares rule to finish:

$$=\frac{1}{4}\left(\frac{8\big(8+1\big)\big(2\cdot 8+1\big)}{6}\right)+20=51+20=71$$

Using your result from Problem 11, write a formula for approximating the area under g from 0 to 5 with n rectangles. The formula is  $\frac{188n^2 + 192n + 64}{3n^2}$ .

1. Convert the sigma formula for summing eight rectangles to one for summing *n* rectangles.

Look at Step 5 from the previous solution. The number  $\frac{1}{2}$  appears twice. You got  $\frac{1}{2}$  when you computed the width of the base of each rectangle. That's  $\frac{4-0}{8}$ , or  $\frac{4}{8}$ .

You want a formula for *n* rectangles instead of 8, so that's  $\frac{4}{n}$  instead of  $\frac{4}{8}$ ; also, you replace the 8 on top of  $\sum$  with an *n*:

$$\frac{4}{n}\sum_{i=1}^{n}\left[2\left(\frac{4}{n}i\right)^{2}+5\right]$$

#### 2. Simplify:

$$=\frac{4}{n}\sum_{i=1}^{n}2\left(\frac{4}{n}i\right)^{2}+\frac{4}{n}\sum_{i=1}^{n}5=\frac{4}{n}\sum_{i=1}^{n}\left(2\cdot\frac{16}{n^{2}}\cdot i^{2}\right)+\frac{4}{n}\cdot 5n=\frac{128}{n^{3}}\sum_{i=1}^{n}i^{2}+20$$

3. Use the sum of squares formula.

$$=\frac{128}{n^3}\left(\frac{n(n+1)(2n+1)}{6}\right)+20=\frac{128n^2+192n+64}{3n^2}+20=\frac{188n^2+192n+64}{3n^2}$$

a. Use your result from Problem 12 to approximate the area with 50, 100, 1,000 and 10,000 right rectangles. The approximations are, respectively, 63.955, 63.309, 62.731, and 62.673.

$$Area_{n \ rect.} = \frac{188n^2 + 192n + 64}{3n^2}$$
$$Area_{50 \ rect.} = \frac{188 \cdot 50^2 + 192 \cdot 50 + 64}{3 \cdot 50^2}$$
$$\approx 63.955$$

Because all right-rectangle estimates with this curve will be over-estimates, this result shows how far off the approximation of 71 square units was (from Problem 11). The answers for the rest of the approximations are

 $Area_{100R} \approx 63.309$  $Area_{1,000R} \approx 62.731$  $Area_{10,000R} \approx 62.673$ 

**b.** Now use your result from Problem 12 and the definition of the definite integral to determine the exact area under  $2x^2 + 5$  from 0 to 4. **The area is 62.\overline{6} or 62\frac{2}{3}.** 

$$\int_{a}^{b} f(x) dx = \lim_{n \to \infty} \sum_{i=1}^{n} \left[ f(x_i) \left( \frac{b-a}{n} \right) \right]$$
  
$$\frac{f}{2} \left( 2x^2 + 5 \right) dx = \lim_{n \to \infty} \frac{188n^2 + 192n + 64}{3n^2}$$
  
$$= \frac{188}{3}$$
  
$$= 62.\overline{6} \text{ or } 62\frac{2}{3}$$

**14**) **a.** Given the following formulas for left, right, and midpoint rectangles for the area under  $x^2 + 1$  from 0 to 3, approximate the area with 50, 100, 1,000, and 10,000 rectangles with each of the three formulas.

$L_{50R} \approx 11.732$	$R_{50R} \approx 12.272$	$M_{50R} = 11.9991$
$L_{100R} \approx 11.865$	$R_{100R} \approx 12.135$	$M_{100R} = 11.999775$
$L_{1,000R} \approx 11.987$	$R_{1,000R} \approx 12.014$	$M_{1,000R} = 11.99999775$
$L_{10,000R} \approx 11.999$	$R_{10,000R} \approx 12.001$	$M_{10,000R} = 11.9999999775$

You can see from the results how much better the midpoint-rectangle estimates are than the other two.

**b.** Use the definition of the definite integral with each of three formulas from the first part of the problem to determine the exact area under  $x^2 + 1$  from 0 to 3.

For left rectangles, 
$$\int_{0}^{3} (x^{2}+1) dx = \lim_{n \to \infty} \frac{24n^{2}-27n+9}{2n^{2}} = \frac{24}{2} = 12$$
  
For right rectangles, 
$$\int_{0}^{3} (x^{2}+1) dx = \lim_{n \to \infty} \frac{24n^{2}+27n+9}{2n^{2}} = \frac{24}{2} = 12$$
  
And for midpoint rectangles, 
$$\int_{0}^{3} (x^{2}+1) dx = \lim_{n \to \infty} \frac{48n^{2}-9}{4n^{2}} = \frac{48}{4} = 12$$

Big surprise — they all equal 12. They had better all come out the same since you're computing the *exact* area.

- 15) Continuing with Problem 4, estimate the area under  $y = \sin x$  from 0 to  $\pi$  with eight trapezoids, and compute the percent error. **The approximate area is 1.974 and the error is 1.3%**.
  - **1.** List the values for *a*, *b*, and *n*, and determine the *x* values *x*<sub>0</sub> through *x*<sub>8</sub>.

$$a = 0, \ b = \pi, \ n = 8$$
  
 $x_0 = 0, \ x_1 = \frac{\pi}{8}, \ x_2 = \frac{2\pi}{8}, \ x_3 = \frac{3\pi}{8}, \ x_4 = \frac{4\pi}{8}, \ \dots, \ x_8 = \frac{8\pi}{8} = \pi$ 

2. Plug these values into the formula.

$$T_8 = \frac{\pi - 0}{2 \cdot 8} \left( \sin 0 + 2\sin \frac{\pi}{8} + 2\sin \frac{2\pi}{8} + 2\sin \frac{3\pi}{8} + \dots + 2\sin \frac{7\pi}{8} + \sin \pi \right)$$
$$\approx \frac{\pi}{16} \left( 0 + 0.765 + 1.414 + 1.848 + \dots + 0.765 + 0 \right) \approx 1.974$$

The exact area of 2 was given in Problem 4, and thus the percent error is (2-1.974)/2, or 1.3%.

16) Estimate the same area with 16 and 24 trapezoids and compute the percent error.

$$\begin{split} &\Gamma_{16} = \frac{\pi - 0}{2 \cdot 16} \bigg( \sin 0 + 2\sin \frac{\pi}{16} + 2\sin \frac{2\pi}{16} + 2\sin \frac{3\pi}{16} + \ldots + 2\sin \frac{15\pi}{16} + \sin \pi \bigg) \\ &\approx \frac{\pi}{32} \big( 0 + 0.390 + 0.765 + \ldots + 0.765 + 0 \big) \approx 1.994 \end{split}$$

The approximate area for 16 trapezoids is 1.994 and the percent error is about 0.3%.

$$T_{24} = \frac{\pi - 0}{2 \cdot 24} \left( \sin 0 + 2\sin \frac{\pi}{24} + 2\sin \frac{2\pi}{24} + 2\sin \frac{3\pi}{24} + \dots + 2\sin \frac{23\pi}{24} + \sin \pi \right)$$
$$\approx \frac{\pi}{48} \left( 0 + 0.261 + 0.518 + \dots + 0 \right) \approx 1.997$$

#### The approximate area for 24 trapezoids is 1.997 and the percent error is about 0.15%.

17 Approximate the same area with eight Simpson's Rule "trapezoids" and compute the percent error. **The area for eight "trapezoids" is 2.00001659 and the error is 0.000830%.** 

For eight Simpson's "trapezoids":

1. List the values for *a*, *b*, and *n*, and determine the *x* values *x*<sub>0</sub> through *x*<sub>16</sub>, the nine edges and the eight base midpoints of the eight curvy-topped "trapezoids."

$$a = 0, \ b = \pi, \ n = 16$$
  
 $x_0 = 0, \ x_1 = \frac{\pi}{16}, \ x_2 = \frac{2\pi}{16}, \ x_3 = \frac{3\pi}{16}, \ x_4 = \frac{4\pi}{16}, \ \dots, \ x_{16} = \frac{16\pi}{16} = \pi$ 

#### 2. Plug these values into the formula.

$$S_{16} = \frac{\pi - 0}{3 \cdot 16} \left( \sin 0 + 4 \sin \frac{\pi}{16} + 2 \sin \frac{2\pi}{16} + 4 \sin \frac{3\pi}{16} + 2 \sin \frac{4\pi}{16} + \dots + 4 \sin \frac{15\pi}{16} + 2 \sin \pi \right)$$
$$\approx \frac{\pi}{48} \left( 0 + 0.7804 + 0.7654 + 2.2223 + 1.4142 + \dots + 0.7804 + 0 \right) \approx 2.00001659$$

The percent error for eight Simpson "trapezoids" is about 0.000830%.

18) Use the following shortcut to figure  $S_{20}$  for the area under  $\ln x$  from 1 to 6.  $S_{20} \approx 5.750$ .

Using the formula given in Problem 18 and the results from Problem 2 and the example problem, you get:

$$\begin{split} S_{2n} &= \frac{M_n + M_n + T_n}{3} \\ S_{20} &= \frac{M_{10} + M_{10} + T_{10}}{3} \\ &\approx \frac{5.759 + 5.759 + 5.733}{3} \\ &\approx 5.750 \end{split}$$

This agrees (except for a small round-off error) with the result obtained the hard way in the Simpson's Rule example problem.

- » Analyzing the area function
- » Getting off your fundament (butt) to study the Fundamental Theorem
- » Guessing and checking
- » Pulling the switcheroo

# Chapter **11** Integration: Reverse Differentiation

n this chapter, you really get into integration in full swing. First you look at the annoying area function, then the Fundamental Theorem of Calculus, and then two beginner integration methods.

## The Absolutely Atrocious and Annoying Area Function

The area function is both more difficult and less useful than the material that follows it. With any luck, your calc teacher will skip it or just give you a cursory introduction to it. Once you finish this section and get to the next section on the Fundamental Theorem of Calculus, you'll have no more use for the area function. It's taught because it's the foundation for the allimportant Fundamental Theorem.

The area function is an odd duck and doesn't look like any function you've ever seen before:

$$A_f(x) = \int_{s}^{x} f(t) dt$$

The input of the function (its *argument*) is the *x* on top of the integral symbol. Note that f(t) is *not* the argument. The output,  $A_t(x)$ , tells you how much area is swept out under the curve, f(t), as you sweep along the horizontal axis from left to right from some starting point, *s*, up to the *x* value. (Note that the horizontal axis is called the *t* axis in these problems.) For example, consider the simple horizontal line g(t) = 10 and the area function based on it,  $A_g(x) = \int_a^x 10 dt$ .

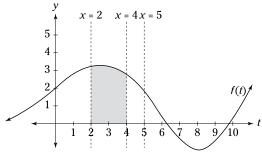
This area function tells you how much area is under the horizontal line (which is at a height of 10) between vertical lines at 3 and at the *x* value. When x = 4, the area is 10 because you have a rectangle with a base of 1 (from 3 to 4) and a height of 10. When x = 5, the rectangle's base is now 2, so it's area and the output of the function is 20; when x = 6, the output is 30, and so on. (For an excellent and thorough explanation of the area function and how it relates to the Fundamental Theorem, check out *Calculus For Dummies*, 2nd Edition.) The best way to get a handle on this weird function is to see it in action, so here goes.



Don't forget that when using an area function (or a definite integral — stay tuned), area below the horizontal axis counts as *negative* area.

Q.

Consider f(t), shown in the following figure. Given the area function  $A_r(x) = \int_2^x f(t) dt$ , approximate  $A_r(4)$ ,  $A_r(5)$ ,  $A_r(2)$ , and  $A_r(0)$ . Also, is  $A_r$  increasing or decreasing between x = 5 and x = 6? Between x = 8 and x = 9?



© John Wiley & Sons, Inc.

**A.**  $A_f(4)$  is the area under f(t) between 2 and 4. That's roughly a rectangle with a base of 2 and a height of 3, so **the area is about 6.** (See the shaded area in the figure.)

> $A_r(5)$  adds a bit to  $A_r(4)$  — the added shape is roughly a trapezoid with "height" of 1 and "bases" of 2 and 3 (along the dotted lines at x = 4 and x = 5) that thus has an area of about 2.5 — so  $A_r(5)$  is roughly 6 plus 2.5, or 8.5.

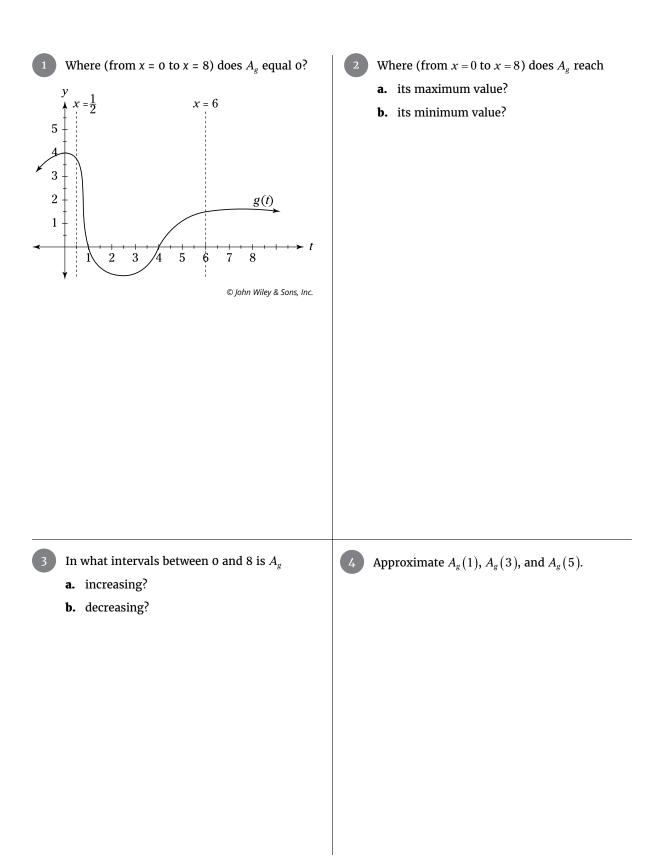
## $A_r(2)$ is the area between 2 and 2, which is zero.

 $A_{f}(0)$  is another area roughly in the shape of a trapezoid. Its height is 2 and its bases are 2 and 3, so its area is about 5. But because you go backward from 2 to zero,  $A_{f}(0)$  equals about -5.

**Between** x = 5 and x = 6,  $A_r$  is increasing. Be careful here: f(t) is decreasing between 5 and 6, but as you go from 5 to 6,  $A_r$  sweeps out more and more area so it's increasing.

Between x = 8 and x = 9, while f(t)is increasing  $A_r$  is *decreasing*. Area below the *t* axis counts as negative area, so in moving from 8 to 9,  $A_f$ sweeps out more and more negative area, and it thus grows more and more negative.  $A_f$  is therefore decreasing.

For Problems 1 through 4, use the area function  $A_g(x) = \int_{1/2}^{x} g(t) dt$  and the following figure. Most answers will be approximations.



## Sound the Trumpets: The Fundamental Theorem of Calculus

The absolutely incredibly fantastic Fundamental Theorem of Calculus — some say one of or perhaps *the* greatest theorem in the history of mathematics — gives you a neat shortcut for finding area so you don't have to deal with the annoying area function or that rectangle mumbo jumbo from Chapter 10. The basic idea is that you use the *antiderivative* of a function to find the area under it.



Let me jog your memory on antiderivatives: Because  $3x^2$  is the derivative of  $x^3$ ,  $x^3$  is an *antide*rivative of  $3x^2$ . But so is  $x^3 + 5$  because its derivative is also  $3x^2$ . So anything of the form  $x^3 + C$ (where *C* is a constant) is an antiderivative of  $3x^2$ . (Technically, you say that  $x^3 + C$  is the *family* of antiderivatives of  $3x^2$ , not that it is *the* antiderivative of  $3x^2$ ; but you can say that  $x^3 + C$  is *the* indefinite integral of  $3x^2$ .)

The Fundamental Theorem comes in two versions: the easy, more useful version and the difficult, less useful version. You learn the difficult, less useful version for basically the same reason you studied geometry proofs in high school, namely, "just because."



The Fundamental Theorem of Calculus (the difficult, less useful version): Given an area function  $A_f$  that sweeps out area under f(t),  $A_f(x) = \int_s^x f(t) dt$ , the rate at which area is being swept out is equal to the height of the original function. So, because the rate is the derivative, the derivative of the area function equals the original function:  $\frac{d}{dx}A_f(x) = f(x)$ . Because  $A_f(x) = \int_s^x f(t) dt$ , you can also write the previous equation as follows:  $\frac{d}{dx}\int_s^x f(t) dt = f(x)$ .



The Fundamental Theorem of Calculus (the easy, more useful version): Let *F* be any antiderivative of the function *f*; then

REMEMBER

$$\int_{a}^{b} f(x) dx = F(b) - F(a)$$



**a.** For the area function  $A_f(x) = \int_{10}^{x} (t^2 - 5t) dt$ , what's  $\frac{d}{dx} A_f(x)$ ?

**b.** For the area function

$$B_f(x) = \int_{-4}^{3x^2} \sin t \, dt, \text{ what's } \frac{d}{dx} B_f(x)?$$

- **A.** a. No work needed here. The answer is simply  $x^2 5x$ .
  - **b.**  $6x \sin 3x^2$ .

The *argument* of an area function is the expression at the top of the integral symbol — not the integrand. Because the argument of this area function,  $3x^2$ , is something other than a plain old x, this is a chain rule problem. Thus,

$$\frac{d}{dx}B_f(x) = \sin(3x^2) \cdot 6x, \text{ or } 6x\sin(3x^2).$$

**Q.** What's the area under  $2x^2 + 5$  from 0 to 4? Note this is the same question you worked on in Chapter 10 with the difficult, sigma-sum-rectangle method.

#### **A.** $\frac{188}{3}$ .

Using the second version of the Fundamental Theorem,  $\int_{0}^{4} (2x^{2}+5) dx = F(4) - F(0)$ , where *F* is any antiderivative of  $2x^{2} + 5$ .

Anything of the form 
$$\frac{2}{3}x^3 + 5x + C$$
 is  
an antiderivative of  $2x^2 + 5$ . You  
should use the simplest antiderivative  
where *C* = 0, namely,  $\frac{2}{3}x^3 + 5x$ . Thus,

$$\frac{1}{2}(2x^2+5)dx = \frac{2}{3}x^3+5x \Big]_0^4$$
$$= \left(\frac{2}{3}\cdot 4^3+5\cdot 4\right) - \left(\frac{2}{3}\cdot 0^3+5\cdot 0\right)$$
$$= \frac{188}{3}$$

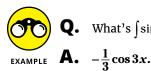
The same answer with *much* less work than adding up all those rectangles!

5 **a.** If  $A_f(x) = \int_0^x \sin t \, dt$ , what's  $\frac{d}{dx} A_f(x)$ ? **b.** If  $A_g(x) = \int_{\pi/4}^x \sin t \, dt$ , what's  $\frac{d}{dx} A_g(x)$ ? \*6 Given that  $A_f(x) = \int_{-\pi/4}^{\cos x} \sin t \, dt$ , find  $\frac{d}{dx} A_f(x)$ .

7	For $A_f(x)$ from Problem 5a, where does $\frac{d}{dx}A_f$ equal zero?	*8	For $A_t(x)$ from Problem 6, evaluate $A_t'\left(\frac{\pi}{4}\right)$ .
9	What's the area under $y = \sin x$ from 0 to $\pi$ ?	10	Evaluate $\int_0^{2\pi} \sin x  dx$ .

## **Finding Antiderivatives: The Guess**and-Check Method


Your textbook, as well as the Cheat Sheet in Calculus For Dummies, 2nd Edition, lists a set of antiderivatives that you should memorize, such as the antiderivatives of  $\sin x$ ,  $\frac{1}{x}$ , or  $\frac{1}{1+x^2}$ . (Most of them are simply the basic derivative rules you know written in reverse.) When you face a problem that's similar to one of these — like finding the antiderivative of  $\sin(5x)$  or  $\frac{1}{8x}$  — you can use the guess-and-check method: Just guess your answer and check it by differentiating; then if it's wrong, tweak it till it works.



#### **Q.** What's $\int \sin(3x) dx$ ?

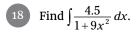
You've memorized that the antiderivative of  $\sin x$  is  $-\cos x$ . (You get that by considering the basic derivative rule. The derivative of  $\cos x$  is  $-\sin x$ , which gives you, of course, that the derivative of  $-\cos x$  is  $\sin x$ . Now reverse that to produce the antiderivative rule.) So a good guess for this

antiderivative would be  $-\cos(3x)$ . When you check that guess by taking its derivative with the chain rule, you get  $3\sin(3x)$ , which is what you want except for that first 3. To compensate for that, simply divide your guess by 3:  $\frac{-\cos(3x)}{3}$ . That's it. If you have any doubts about this second guess, take its derivative and you'll see that it gives you the desired integrand,  $\sin(3x)$ .





Compute the definite integral,  $\int_{0}^{\pi} \frac{5}{\pi} \sec(5t-\pi) \tan(5t-\pi) dt.$ 



## The Substitution Method: Pulling the Switcheroo

The group of guess-and-check problems in the previous section involves integrands that differ from the standard integrand of a memorized antiderivative rule by a *numerical* amount. The next set of problems involves integrands where the extra thing they contain includes a *variable* expression. For these problems, you can still use the guess-and-check method, but the traditional way of doing such problems is with the substitution method.



Find  $\int x^2 \sin x^3 dx$  with the substitution method.

**A.** 
$$-\frac{1}{3}\cos x^3 + C$$

 If a function in the integrand has something other than a plain old x for its argument, set u equal to that argument.

 $u = x^3$ 

2. Take the derivative of *u* with respect to *x*; then throw the *dx* to the right side.

$$\frac{du}{dx} = 3x^2$$
$$du = 3x^2 dx$$

3. Tweak your integrand so it contains the result from Step  $2(3x^2 dx)$ , and compensate for this tweak amount by multiplying the integral by the reciprocal of the tweak number.

 $\int x^2 \sin x^3 dx$ 

You need a 3 in the integrand, so put in a 3 and compensate with a  $\frac{1}{3}$ .

$$=\frac{1}{3}\int 3x^2 \sin x^3 dx$$
$$=\frac{1}{3}\int \sin x \frac{x^3}{u} \frac{3x^2}{du} dx$$

4. Pull the switcheroo.

$$=\frac{1}{3}\int\sin u\,du$$

5. Antidifferentiate by using the derivative of  $-\cos u$  in reverse.

$$=-\frac{1}{3}\cos u+C$$

6. Get rid of the *u* by switching back to the original expression.

$$=-\frac{1}{3}\cos x^{3}+C$$



 $\frac{2}{3}$ 

- **Q.** Evaluate  $\int_0^{\sqrt[3]{\pi}} x^2 \sin x^3 dx$ .
  - This is the same as the previous Step 1 except that at the same time as setting u equal to x<sup>3</sup>, you take the two x indices of integration and turn them into u indices of integration.

This is how it's done:

 $u = x^3$ when x = 0, u = 0when  $x = \sqrt[3]{\pi}$ ,  $u = \sqrt[3]{\pi}^3 = \pi$ 

So 0 and  $\pi$  are the two *u* indices of integration.

- 2-3. Steps 2-3 are identical to Steps
  2-3 in the previous example except that you happen to be dealing with a definite integral in this problem.
  - 4. Pull the switcheroo. This time, in addition to replacing the x<sup>3</sup> and the 3x<sup>2</sup> dx with their u equivalents, you replace the x indices with the u indices:

$$=\frac{1}{3}\int_{0}^{\pi}\sin u\,du$$

5. Evaluate.

$$= -\frac{1}{3}\cos u \Big]_{0}^{\pi}$$
$$= -\frac{1}{3}(-1-1) = \frac{2}{3}$$

If you prefer, you can skip determining the u indices of integration; just replace the u with  $x^3$  like you did in Step 6 of the first example problem, and then evaluate the definite integral with the original indices of integration. (Your calc teacher may not like this, however, because it's not the book method.)

$$= -\frac{1}{3}\cos x^{3} \Big]_{0}^{\sqrt{\pi}}$$
$$= -\frac{1}{3}\left(\cos \sqrt[3]{\pi}^{3} - \cos 0^{3}\right)$$
$$= -\frac{1}{3}(-1-1) = \frac{2}{3}$$

19	Find the antiderivative, $\int \frac{\sin x}{\sqrt{\cos x}} dx$ , with the substitution method.	20	Find the antiderivative, $\int x^4 \sqrt[3]{2x^5+6} dx$ , with the substitution method.
21	Use substitution to determine $\int 5x^3 e^{x^4} dx$ .	22	Use substitution to determine $\int \frac{\sec^2 \sqrt{x}}{\sqrt{x}} dx$ .
21	Use substitution to determine $\int 5x^3 e^{x^4} dx$ .	22	Use substitution to determine $\int \frac{\sec^2 \sqrt{x}}{\sqrt{x}} dx$ .
21	Use substitution to determine $\int 5x^3 e^{x^4} dx$ .	22	Use substitution to determine $\int \frac{\sec^2 \sqrt{x}}{\sqrt{x}} dx$ .
21	Use substitution to determine $\int 5x^3 e^{x^4} dx$ .	22	Use substitution to determine $\int \frac{\sec^2 \sqrt{x}}{\sqrt{x}} dx$ .
21	Use substitution to determine $\int 5x^3 e^{x^4} dx$ .	22	Use substitution to determine $\int \frac{\sec^2 \sqrt{x}}{\sqrt{x}} dx$ .
21	Use substitution to determine $\int 5x^3 e^{x^4} dx$ .	22	Use substitution to determine $\int \frac{\sec^2 \sqrt{x}}{\sqrt{x}} dx$ .
21	Use substitution to determine $\int 5x^3 e^{x^4} dx$ .	22	Use substitution to determine $\int \frac{\sec^2 \sqrt{x}}{\sqrt{x}} dx$ .

23 Evaluate  $\int_0^2 \frac{t \, dt}{\left(t^2 + 5\right)^4}$ . Change the indices of integration.

24 Evaluate  $\int_{1}^{8} \frac{\left(s^{2/3}+5\right)^{3}}{\sqrt[3]{s}} ds$  without changing the indices of integration.

### **Solutions to Reverse Differentiation Problems**

) Where (from x = 0 to x = 8) does  $A_g$  equal 0? At about x = 2 or  $2\frac{1}{2}$  and about x = 6.

 $A_g$  equals zero twice between x = 0 and x = 8. First, somewhere between x = 2 and  $x = 2\frac{1}{2}$  where the negative area beginning at x = 1 cancels out the positive area between  $x = \frac{1}{2}$  and x = 1. The second zero of  $A_g$  is somewhere between  $x = 5\frac{1}{2}$  and x = 6. After the first zero at about  $x = 2\frac{1}{4}$ , negative area is added between  $2\frac{1}{4}$  and 4. The positive area from 4 to, say,  $5\frac{3}{4}$  roughly cancels that out, so  $A_g$  returns to zero at about  $x = 5\frac{3}{4}$ .

) Where (from x = 0 to x = 8) does  $A_g$  reach

1

- a. its maximum value?  $A_g$  reaches its max at about x = 8. After the zero at about  $x = 5\frac{3}{4}$ ,  $A_g$  grows by roughly  $3\frac{1}{4}$  square units by the time x gets to 8.
- **b.** its minimum value? **The minimum value of**  $A_g$  **is at** x = 4 **where it equals something like**  $-1\frac{1}{2}$ . Note that this minimum occurs at the point where all the negative area has been added (minimums often occur at points like that) and that when you move to the right past x = 4, the area crosses above the *t* axis and the area begins to increase.
- f B ) In what intervals between 0 and 8 is  $A_g$ 
  - a. increasing?  $A_g$  is increasing from 0 to 1 and from 4 to 8.
  - **b.** decreasing?  $A_g$  is decreasing from 1 to 4.
- **4**) Approximate  $A_g(1)$ ,  $A_g(3)$ , and  $A_g(5)$ .

 $A_g(1)$  is a bit bigger than the right triangle with base from  $x = \frac{1}{2}$  to x = 1 on the *t* axis and vertex maybe at  $(\frac{1}{2}, 4)$ , which has an area of 1. So the area in question is slightly more than 1.

There's a zero at about  $2\frac{1}{4}$ . Between there and x = 3 the area is very roughly -1, so  $A_g(3)$  is about -1.

In Problem 2b, you estimate  $A_g(4)$  to be about  $-1\frac{1}{2}$ . Between 4 and 5, there's sort of a triangular shape with a rough area of  $\frac{1}{2}$ . Thus  $A_g(5)$  equals about  $-1\frac{1}{2} + \frac{1}{2}$  or roughly -1.

5) **a.** If 
$$A_f(x) = \int_0^x \sin t \, dt$$
,  $\frac{d}{dx} A_f(x) = \sin x$ .

- **b.** If  $A_g(x) = \int_{\pi/4}^x \sin t \, dt$ ,  $\frac{d}{dx} A_g(x) = \sin x$ .
- Given that  $A_t(x) = \int_{-\pi/4}^{\cos x} \sin t \, dt$ , find  $\frac{d}{dx} A_t(x)$ . The answer is  $-\sin x \cdot \sin(\cos x)$ .

This is a chain rule problem. Because the derivative of  $\int_{-\pi/4}^{x} \sin t \, dt$  is  $\sin x$ , the derivative of  $\int_{-\pi/4}^{stuff} \sin t \, dt$  is  $\sin(stuff) \cdot stuff'$ . Thus the derivative of  $\int_{-\pi/4}^{\cos x} \sin t \, dt$  is

$$\sin(\cos x) \cdot (\cos x)' = -\sin x \cdot \sin(\cos x)$$

7 For  $A_t(x)$  from Problem 5a, where does  $\frac{d}{dx}A_t$  equal zero?  $\frac{d}{dx}A_t = \sin x$ , so  $\frac{d}{dx}A_t$  is zero at all the zeros of sin x, namely at all multiples of  $\pi : k\pi$  (for any integer, k).

- \*8 For  $A_f(x)$  from Problem 6, evaluate  $A_f'\left(\frac{\pi}{4}\right)$ . In Problem 6, you found that  $A_f'(x) = -\sin x \cdot \sin(\cos x)$ , so  $A_f'\left(\frac{\pi}{4}\right) = -\sin \frac{\pi}{4} \cdot \sin\left(\cos \frac{\pi}{4}\right) = -\frac{\sqrt{2}}{2} \cdot \sin \frac{\sqrt{2}}{2} \approx -0.459$ .
- 9 What's the area under  $y = \sin x$  from 0 to  $\pi$ ? **The area is 2.** The derivative of  $-\cos x$  is  $\sin x$ , so  $-\cos x$  is an antiderivative of  $\sin x$ . Thus, by the Fundamental Theorem,  $\int_{0}^{\pi} \sin x \, dx = -\cos x \Big]_{0}^{\pi} = -(-1-1) = -(-2) = 2.$

(10)  $\int_{0}^{2\pi} \sin x \, dx = -\cos x \Big]_{0}^{2\pi} = -(1-1) = 0$ . Do you see why the answer is zero?  $(11) \int_{2}^{3} (x^{3} - 4x^{2} + 5x - 10) dx \approx -6.58$  $\int_{2}^{3} \left( x^{3} - 4x^{2} + 5x - 10 \right) dx$  $=\frac{1}{4}x^4 - \frac{4}{3}x^3 + \frac{5}{2}x^2 - 10x$  $= \left(\frac{1}{4} \cdot 81 - \frac{4}{3} \cdot 27 + \frac{5}{2} \cdot 9 - 30\right) - \left(\frac{1}{4} \cdot 16 - \frac{4}{3} \cdot 8 + \frac{5}{2} \cdot 4 - 20\right)$ ≈-6.58  $(12)\int_{-1}^{2}e^{x} dx \approx 7.02$  $(e^x)' = e^x$ , so  $e^x$  is its own antiderivative as well as its own derivative. Thus,  $\int_{-\infty}^{\infty} e^{x} dx = e^{x} \Big]_{-\infty}^{\infty} = e^{2} - e^{-1} \approx 7.02.$ (13)  $\int (4x-1)^3 dx = \frac{1}{16} (4x-1)^4 + C$ **1.** Guess your answer:  $\frac{1}{4}(4x-1)^4$ . **2. Differentiate:**  $(4x-1)^3 \cdot 4$  (by the chain rule). It's 4 times too much. 3. Tweak guess:  $\frac{1}{16}(4x-1)^4$ . 4. Differentiate to check:  $\frac{1}{4}(4x-1)^3 \cdot 4 = (4x-1)^3$ . Bingo.  $(14) \int \sec^2 6x \, dx = \frac{1}{6} \tan(6x) + C$ Your guess at the antiderivative,  $\tan(6x)$ , gives you  $(\tan(6x))' = \sec^2(6x) \cdot 6$ . Tweak the guess to  $\frac{1}{6} \tan(6x)$ . Check:  $\left(\frac{1}{6} \tan(6x)\right)' = \frac{1}{6} \sec^2(6x) \cdot 6 = \sec^2(6x)$ . (15)  $\int \cos \frac{x-1}{2} dx = 2 \sin \frac{x-1}{2} + C$ Your guess is  $\sin \frac{x-1}{2}$ . Differentiating that gives you  $\cos \left( \frac{x-1}{2} \right) \cdot \frac{1}{2}$ . The tweaked guess is  $2\sin\frac{x-1}{2}$ . That's it.  $(16) \left[ \frac{3dt}{2t+5} = \frac{3}{2} \ln \left| 2t+5 \right| + C \right]$  $\ln |2t+5|$  is your guess. Differentiating gives you:  $\frac{1}{2t+5} \cdot 2$ . You wanted a 3, but you got a 2, so tweak your guess by 3 over 2. (I'm a poet!) This "poem" always works. Try it for the other problems. Often what you want is a 1. For example, for Problem 15, you'd have "You wanted a 1 but you got 1/2, so tweak your guess by 1 over  $\frac{1}{2}$ ." That's 2, of course. It works! Back to Problem 16. Your tweaked guess is  $\frac{3}{2}\ln|2t+5|$ . That's it.  $(17) \int_{0}^{\pi} \frac{5}{\pi} \sec(5t-\pi) \tan(5t-\pi) dt = \frac{2}{\pi}$ Don't let all those 5s and  $\pi$ s distract you — they're just a smoke screen. Guess:  $\sec(5t - \pi)$ . Diff:  $\sec(5t - \pi)\tan(5t - \pi) \cdot 5$ .

Tweak: 
$$\frac{1}{\pi} \sec(5t-\pi)$$
. Diff:  $\frac{1}{\pi} \sec(5t-\pi)\tan(5t-\pi)$ ·5. Bingo. So now  $-\frac{1}{\pi}\sec(5t-\pi)\int_{0}^{\pi} = \frac{1}{\pi}\left[\sec(4\pi) - \sec(-\pi)\right] = \frac{2}{\pi}$ .  
(\*\*)  $\int \frac{4.5}{1+9x^2} dx = \frac{3}{2}\tan^{-1}3x + C$   
I bet you've got the method down by now: Guess, diff, tweak, diff.  
Guess:  $\tan^{-1}(3x)$ . Diff:  $\frac{1}{1+(3x)^2}$ ·3.  
Tweak:  $\frac{3}{2}\tan^{-1}(3x)$ . Diff:  $\frac{3}{2} \cdot \frac{1}{1+(3x)^2}$ ·3. That's it.  
(\*\*)  $\int \frac{\sin x}{\sqrt{\cos x}} dx = -2\sqrt{\cos x} + C$   
1. It's not  $\sqrt{\text{plain old } x}$ , so substitute  $u = \cos x$ .  
2. Differentiate and solve for  $du$ .  
 $\frac{du}{dx} = -\sin x$   
 $du = -\sin x dx$   
3. Tweak inside and outside of the integral with negative signs:  $= -\int \frac{-\sin x}{\sqrt{\cos x}} dx$ .  
4. Pull the switch:  $= -\int \frac{du}{\sqrt{u}}$ .  
5. Antidifferentiate with the reverse power rule:  $= -\int u^{-1/2} du = -2u^{1/2} + C$ .  
6. Get rid of  $u$ :  $= -2(\cos x)^{1/2} + C = -2\sqrt{\cos x} + C$ .  
(\*\*)  $\int x^{+\sqrt{2}x^{3}+6} dx = \frac{3(x^{2}+3)\sqrt{2x^{3}+6}}{20} + C$   
1. It's not  $\sqrt{\text{plain old } x}$ , so substitute  $u = 2x^{3} + 6$ .  
2. Differentiate and solve for  $du$ .  
 $\frac{du}{dx} = 10x^{4}$   
 $du = 10x^{4}$   
 $du = 10x^{4}$   
 $du = 10x^{4}$   
3. Tweak inside and outside:  $= \frac{1}{10}\int 10x^{-\frac{1}{2}\sqrt{2x^{3}+6}} dx$ .  
4. Pull the switcherco:  $= \frac{1}{10}\int \sqrt{u} du$ .  
5. Apply the power rule in reverse:  $= \frac{1}{10} \cdot \frac{3}{4}u^{4/3} + C = \frac{3u\sqrt{u}}{40} + C$ .  
(\*\*)  $\int 5x^{3}e^{x^{2}} dx = \frac{5}{4}e^{x^{2}} + C$   
1. It's not  $e^{ubmax}$ , so  $u = x^{4}$ .  
2. You know the drill:  $du = 4x^{2} dx$ .  
3. Tweak:  $= \frac{5}{4}\int 4x^{3}e^{x^{2}} dx$ .

4. Switch: 
$$=\frac{5}{4}\int e^{x} du$$
.  
5. Antidifferentiate:  $=\frac{5}{4}e^{x} + C$ .  
6. Switch back:  $=\frac{5}{4}e^{x^{2}} + C$ .  
(22)  $\int \frac{\sec^{2}\sqrt{x}}{\sqrt{x}} dx = 2\tan \sqrt{x} + C$   
1. It's not sec<sup>2</sup> (plain old x), so  $u = \sqrt{x}$ .  
2. Differentiate:  $du = \frac{1}{2}x^{-1/2} dx = \frac{1}{2\sqrt{x}} dx$ .  
3. Tweak:  $=2\int \frac{\sec^{2}\sqrt{x}}{2\sqrt{x}} dx$ .  
4. Switch:  $=2\int \sec^{2} u du$ .  
5. Antidifferentiate:  $=2\tan u + C$ .  
6. Switch back:  $=2\tan \sqrt{x} + C$ .  
(23)  $\int_{e}^{a} \frac{t dt}{(t^{2} + 5)^{4}} \approx 0.0011$   
1. Do the U and Diff (it's sweeping the nation!), and find the u indices of integration.  
 $u = t^{2} + 5$  when  $t = 0, u = 5$   
 $du = 2t dt$  when  $t = 2, u = 9$   
2. The tweak:  $=\frac{1}{2}\int_{a}^{b} \frac{2t dt}{(t^{2} + 5)^{4}}$ .  
3. The switch:  $=\frac{1}{2}\int_{a}^{b} \frac{dt}{u^{4}}$ .  
4. Antidifferentiate and evaluate:  $=\frac{1}{2} \cdot \left(-\frac{1}{3}\right)u^{-3}\Big]_{a}^{a} = -\frac{1}{6}(9^{-3} - 5^{-3}) \approx 0.0011$ .  
(24)  $\int_{1}^{a} \left(\frac{e^{2t3} + 5}{\sqrt{s}}\right)^{3} ds = 1.974.375$   
You know the drill:  $u = s^{2/3} + 5; du = \frac{2}{3}s^{-1/3} ds = \frac{2}{3\sqrt{s}} ds$ .

$$\frac{3}{4} \frac{\left(s^{2/3} + 5\right)^3}{\sqrt[3]{s}} \, ds = \frac{3}{2} \int_1^8 \frac{2\left(s^{2/3} + 5\right)^3}{3\sqrt[3]{s}} \, ds$$
$$\frac{3}{2} \int_1^8 u^3 \, du$$



You'll get a math ticket if you put an equal sign in front of the last line because it is *not* equal to the line before it. When you don't change the limits of integration, you get this mixed-up integral with an integrand in terms of u, but with limits of integration in terms of x (s in this problem). This may be one reason why the preferred book method includes switching the limits of integration — it's mathematically cleaner.

Now just antidifferentiate, switch back, and evaluate:

$$\frac{3}{2} \cdot \frac{1}{4} u^4$$
$$\frac{3}{2} \cdot \frac{1}{4} \left( s^{2/3} + 5 \right)^4 \bigg]_1^8 = \frac{3}{8} \left( 9^4 - 6^4 \right) = 1,974.375$$

- » Imbibing integration
- » Transfixing on trigonometric integrals
- » Partaking of partial fractions

# Chapter **12** Integration Rules for Calculus Connoisseurs

n this chapter, you work on some complex and challenging integration techniques. The methods may seem quite difficult at first, but, like with anything, they're not that bad at all after some practice.

#### Integration by Parts: Here's How u du It

Integration by parts is the counterpart of the product rule for differentiation (see Chapter 6), because the integrand in question is the product of two functions (usually). Here's the method in a nutshell. You split up the two functions in the integrand, differentiate one, integrate the other, and then apply the integration-by-parts formula. This process converts the original integrand — which you *can't* integrate — into an integrand you *can* integrate. Clear as mud, right? You'll catch on to the technique real quick if you use the following LIATE acronym and the box method in the example. First, here's the formula:

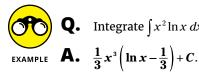


For integration by parts, here's what  $u \, du$ :  $\int u \, dv = uv - \int v \, du$ .

REMEMBER Don't try to understand that until you work through an example problem. Your first challenge in an integration-by-parts problem is to decide what function in your original integrand will play the role of the *u* in the formula. Here's how you do it. To select your *u* function, just go down the following list; the first function type from this list that's in your integrand is your *u*. To remember the list, just remember the acronym LIATE:

- >> Logarithmic (like  $\ln x$ )
- >> Inverse trigonometric (like  $\arcsin x$ )
- >> Algebraic (like  $4x^3 10$ )
- >> Trigonometric (like  $\sin x$ )
- $\rightarrow$  Exponential (like 5<sup>x</sup>)

I wish I could take credit for this LIATE method, but credit goes to Herbert Kasube (see his article in American Mathematical Monthly 90, 1983). I can, however, take credit for the following brilliant mnemonic device to help you remember the acronym: Lilliputians In Africa Tackle Elephants.



**Q.** Integrate  $\int x^2 \ln x \, dx$ .

1. Pick your *u* function.

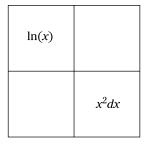
The integrand contains a logarithmic function (first on the LIATE list), so ln x is your *u*. Everything else in the integrand — namely  $x^2 dx$  — is automatically your dv.

2. Use a box like the following one to organize the four elements of the problem.

u	υ
du	dv


© John Wiley & Sons, Inc.

Put your *u* and your *dv* in the appropriate cells, as the following figure shows.



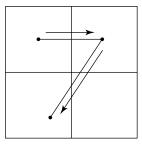
© John Wiley & Sons, Inc.

3. Differentiate the *u* and integrate the dv, as the arrows in the next figure show.



© John Wiley & Sons, Inc.

4. Follow the arrows in the following box to help you remember how to use the integration-by-parts formula.



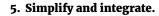
© John Wiley & Sons, Inc.

Your original integral equals the product of the two cells along the top minus the integral of the product of the cells on the diagonal. (Think of drawing a "7" — that's your order.)

$$\int x^{2} \ln x \, dx = \ln x \cdot \frac{1}{3} x^{3} - \int \left(\frac{1}{3} x^{3} \cdot \frac{1}{x}\right) dx$$

2

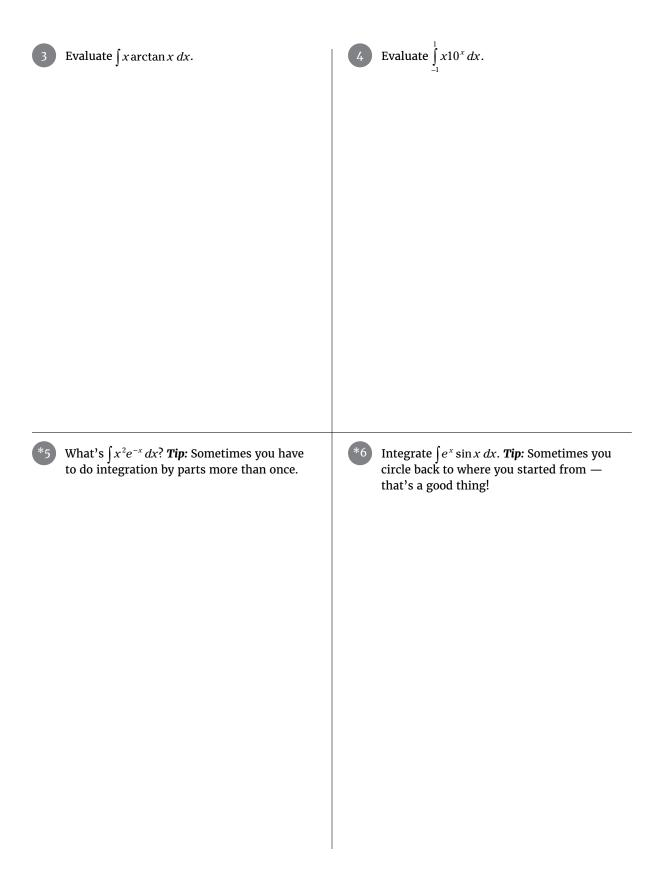
1 What's  $\int x \cos(5x-2) dx$ ?



$$= \frac{1}{3}x^{3}\ln x - \frac{1}{3}\int x^{2} dx$$
  
$$= \frac{1}{3}x^{3}\ln x - \frac{1}{3}\cdot\frac{1}{3}x^{3} + C$$
  
$$= \frac{1}{3}x^{3}\ln x - \frac{1}{9}x^{3} + C, \text{ or}$$
  
$$= \frac{1}{3}x^{3}\left(\ln x - \frac{1}{3}\right) + C$$

You're done.

Integrate  $\int \arctan x \, dx$ . *Tip:* Sometimes integration by parts works when the integrand contains only a single function.



## **Transfiguring Trigonometric Integrals**

Don't you just love trig? I'll bet you didn't realize that studying calculus was going to give you the opportunity to do so much more trig. Remember this next Thanksgiving when everyone around the dinner table is invited to mention something that they're thankful for.

This section lets you practice integrating expressions containing trigonometric functions. The basic idea is to fiddle with the integrand until you're able to finish with a u-substitution (see Chapter 11). In the next section, you use some fancy trigonometric substitutions to solve integrals that don't contain trig functions.

- **Q.** Integrate  $\int \sin^3 \theta \cos^6 \theta \, d\theta$ .
- $\mathbf{A}. \quad -\frac{1}{7}\cos^{7}\theta + \frac{1}{9}\cos^{9}\theta + C.$ 
  - Split up the sin<sup>3</sup> θ into sin<sup>2</sup> θ · sin θ and rewrite as follows:

 $\int \sin^2\theta \cos^6\theta \sin\theta \,d\theta$ 

2. Use the Pythagorean Identity to convert the even number of sines (the ones on the left) into cosines.

The Pythagorean Identity tells you that  $\sin^2 x + \cos^2 x = 1$  for any angle x. (If you divide both sides of this identity by  $\sin^2 x$ , by the way, you get another form of the identity:  $1 + \cot^2 x = \csc^2 x$ . If you divide by  $\cos^2 x$ , you get  $\tan^2 x + 1 = \sec^2 x$ .)

- $= \int (1 \cos^2 \theta) \cos^6 \theta \sin \theta \, d\theta$  $= \int \cos^6 \theta \sin \theta \, d\theta \int \cos^8 \theta \sin \theta \, d\theta$
- 3. Integrate with *u*-substitution with  $u = \cos \theta$  for both integrals.

$$= \int u^{6} (-du) - \int u^{8} (-du)$$
  
=  $-\int u^{6} du + \int u^{8} du$   
=  $-\frac{1}{7}u^{7} + \frac{1}{9}u^{9} + C$   
=  $-\frac{1}{7}\cos^{7}\theta + \frac{1}{9}\cos^{9}\theta + C$ 

7

 $\int \sqrt[3]{\sin x} \cos^3 x \, dx$ 

\*8 Evaluate  $\int_0^{\pi/6} \cos^4 t \sin^2 t \, dt$ . *Hint:* When the powers of both sine and cosine are even, you convert all sines and cosines into odd powers of cosine with these handy trig identities:  $\sin^2 x = \frac{1 - \cos 2x}{2}$  and  $\cos^2 x = \frac{1 + \cos 2x}{2}$ .

*9	$\int \sec^3 x \tan^3 x  dx$ . <i>Hints</i> : 1) This works pretty much like the example in this section; 2) Convert into secants.	*10	Evaluate $\int_{\pi/4}^{\pi/3} \tan^2 \theta \sec^4 \theta  d\theta$ . <i>Hint:</i> After the split-up, you convert into tangents.
*11	∫tan <sup>8</sup> t dt	12	$\int \sqrt{\csc x} \cot^3 x  dx$

## Trigonometric Substitution: It's Your Lucky Day!

In this section, you tackle integrals containing radicals of the following three forms:  $\sqrt{u^2 + a^2}$ ,  $\sqrt{u^2 - a^2}$ , and  $\sqrt{a^2 - u^2}$ , as well as powers of those roots. To solve these problems, you use a *SohCahToa* right triangle, the Pythagorean Theorem, and some fancy trigonometric substitutions. I'm sure you'll have no trouble with this technique — it's even easier than string theory.



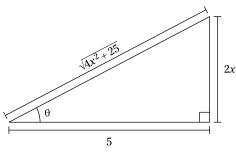
Find 
$$\int \frac{dx}{\sqrt{4x^2 + 25}}.$$
$$\frac{1}{2} \ln \left| \sqrt{4x^2 + 25} + 2x \right| + C$$

1. Rewrite the function to fit the form  $\sqrt{u^2 + a^2}$ .

$$\int \frac{dx}{\sqrt{\left(2x\right)^2 + 5^2}}$$

2. Draw a SohCahToa right triangle where  $\tan \theta$  equals  $\frac{u}{a}$ , namely  $\frac{2x}{5}$ .

Note that when you make the opposite side equal to 2x and the adjacent side equal to 5, the hypotenuse automatically becomes your radical,  $\sqrt{4x^2 + 25}$ . (This follows from the Pythagorean Theorem.) See the following figure.



© John Wiley & Sons, Inc.

3. Solve 
$$\tan \theta = \frac{2x}{5}$$
 for x, differentiate,  
and solve for dx.

$$\frac{2x}{5} = \tan\theta$$
$$x = \frac{5\tan\theta}{2}$$
$$\frac{dx}{d\theta} = \frac{5}{2}\sec^2\theta$$
$$dx = \frac{5}{2}\sec^2\theta \ d\theta$$

## 4. Determine which trig function is represented by the radical over the *a*; then solve for the radical.

In the figure in Step 2, the radical is on the *Hypotenuse*, and the *a*, namely 5, is the *Adjacent* side.  $\frac{H}{A}$  is secant so you've got

$$\frac{\sqrt{4x^2 + 25}}{5} = \sec\theta$$
$$\sqrt{4x^2 + 25} = 5\sec\theta$$

5. Use the results from Steps 3 and 4 to make substitutions in the original integral and then integrate.

$$\int \frac{dx}{\sqrt{4x^2 + 25}}$$
  
=  $\int \frac{\frac{5}{2} \sec^2 \theta \, d\theta}{5 \sec \theta} \quad \stackrel{\leftarrow}{\leftarrow} \text{ from Step 3}{\leftarrow} \text{ from Step 4}$   
=  $\frac{1}{2} \int \sec \theta \, d\theta$   
=  $\frac{1}{2} \ln |\sec \theta + \tan \theta| + C$ 

Get this last integral from your textbook, the *Calculus For Dummies*, 2nd Edition, Cheat Sheet, or from memory.

тір

6. Use Steps 2 and 4 or the triangle to get rid of the  $\sec \theta$  and  $\tan \theta$ .

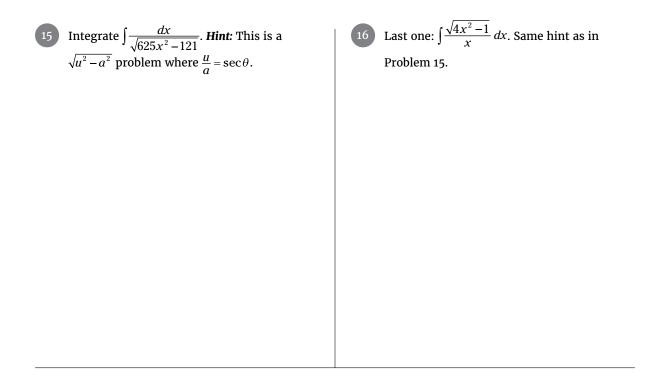
$$= \frac{1}{2} \ln \left| \frac{\sqrt{4x^2 + 25}}{5} + \frac{2x}{5} \right| + C$$
$$= \frac{1}{2} \ln \left| \sqrt{4x^2 + 25} + 2x \right| - \frac{1}{2} \ln 5 + C$$
$$= \frac{1}{2} \ln \left| \sqrt{4x^2 + 25} + 2x \right| + C$$

 $(-\frac{1}{2}\ln 5 + C$  in the second line is just another constant, so you can replace it with *C* in the third line.)

Remember that Step 2 always involves  $\frac{u}{a}$ , and Step 4 always involves  $\frac{\sqrt{a}}{a}$ . How about  $\underline{U}$ <u>Are Radically Awesome?</u>

13 Integrate 
$$\int \frac{dx}{(9x^2+4)\sqrt{9x^2+4}}$$
.

14 What's  $\int \frac{dx}{25 - x^2}$ ? *Hint:* This is a  $\sqrt{a^2 - u^2}$  problem where  $\frac{u}{a} = \sin \theta$ .



### **Partaking of Partial Fractions**

The basic idea behind the partial fractions technique is what I call "unaddition" of fractions. Because  $\frac{1}{2} + \frac{1}{6} = \frac{2}{3}$ , had you started with  $\frac{2}{3}$ , you could have taken it apart — or "unadded" it — and arrived at  $\frac{1}{2} + \frac{1}{6}$ . You do the same thing in this section except that you do the unadding with rational functions instead of simple fractions.



- **Q.** Integrate  $\int \frac{3x}{x^2 3x 4} dx$ . EXAMPLE **A.**  $\frac{3}{5}\ln|x+1| + \frac{12}{5}\ln|x-4| + C.$ 
  - 1. Factor the denominator.

$$=\int \frac{3x}{(x+1)(x-4)}\,dx$$

2. Break up the fraction.

$$\frac{3x}{(x+1)(x-4)} = \frac{A}{x+1} + \frac{B}{x-4}$$

3. Multiply both sides by the denominator of the fraction on the left.

$$3x = A(x-4) + B(x+1)$$

4. Plug the roots of the linear factors into x one at a time.

Plug in 4: 
$$3 \cdot 4 = B(4+1)$$
  $B = \frac{12}{5}$   
Plug in -1:  $-3 = -5A$   $A = \frac{3}{5}$ 

5. Split up the integral and integrate.

$$\int \frac{3x \, dx}{(x+1)(x-4)} = \int \frac{A}{x+1} dx + \int \frac{B}{x-4} dx$$
$$= \int \frac{3/5}{x+1} dx + \int \frac{12/5}{x-4} dx$$
$$= \frac{3}{5} \int \frac{dx}{x+1} + \frac{12}{5} \int \frac{dx}{x-4}$$
$$= \frac{3}{5} \ln|x+1| + \frac{12}{5} \ln|x-4| + C$$



Integrate 
$$\int \frac{2x+1}{x^3 (x^2+1)^2} dx$$
.  
 $\ln \frac{x^2+1}{x^2} - 3 \arctan x - \frac{2x+1}{2(x^2+1)} - \frac{1}{2x^2} - \frac{2}{x} + C$ 

- Factor the denominator. I did this step for you — a random act of kindness. Note that x<sup>2</sup> + 1 can't be factored.
- 2. Break up the fraction into a sum of fractions.

$$\frac{2x+1}{x^3(x^2+1)^2} = \frac{A}{x} + \frac{B}{x^2} + \frac{C}{x^3} + \frac{Dx+E}{(x^2+1)} + \frac{Fx+G}{(x^2+1)^2}$$

Note the difference between the numerators of fractions with *x* in their denominator and those with  $(x^2+1)$  — an irreducible quadratic — in their denominator. Also note there is a fraction for each power of each different factor of the original fraction.

## 3. Multiply both sides of this equation by the left-side denominator.

$$2x + 1 = Ax^{2} (x^{2} + 1)^{2} + Bx (x^{2} + 1)^{2} + C (x^{2} + 1)^{2} + (Dx + E)x^{3} (x^{2} + 1) + (Fx + G)x^{3}$$

## 4. Plug the roots of the linear factors into x (0 is the only root).

Plugging 0 into *x* eliminates every term but the *C* term. One down, six to go.

$$0+1 = C\left(0^2+1\right)^2$$
$$C = 1$$

#### 5. Equate coefficients of like terms.

Because Step 4 only gave you one term, take a different tack. If you multiply (FOIL) everything out in the Step 3 equation, the right side of the equation will contain a constant term and terms in x,  $x^2$ ,  $x^3$ ,  $x^4$ ,  $x^5$ , and  $x^6$ . This equation is an identity, so the coefficient of, say, the  $x^5$  term on the right has to equal the coefficient of the  $x^5$ term on the left (which is 0 in this problem). So set the coefficient of each term on the right equal to the coefficient of its corresponding term on the left. Here's your final result:

Constant term: 1 = Cx term: 2 = B  $x^2$  term: 0 = A + 2C  $x^3$  term: 0 = 2B + E + G  $x^4$  term: 0 = 2A + C + D + F  $x^5$  term: 0 = B + E $x^6$  term: 0 = A + D

You can quickly obtain the values of all seven unknowns from these seven equations, and thus you could have skipped Step 4. But plugging in roots is so easy, and the values you get may help you finish the problem faster, so it's always a good thing to do.

And there's a third way to solve for the unknowns. You can obtain a system of equations like the one in this step by plugging *non-root* values into x in the equation from Step 3. (You should use small numbers that are easy to calculate with.) After doing several partial fraction problems, you'll get a feel for what combination of the three techniques works best for each problem. From the above system of equations, you get the following values:

A = -2, B = 2, C = 1, D = 2, E = -2, F = 1, and G = -2.

6. Split up your integral and integrate.

$$\int \frac{2x+1}{x^{3} (x^{2}+1)^{2}} dx = \int \frac{-2}{x} dx + \int \frac{2}{x^{2}} dx + \int \frac{1}{x^{3}} dx + \int \frac{2x-2}{x^{2}+1} dx + \int \frac{x-2}{(x^{2}+1)^{2}} dx$$

The first three are easy:  $-2\ln|x| + \frac{-2}{x} + \frac{-1}{2x^2}$ . Then split up the last two:

$$+\int \frac{2x}{x^{2}+1} dx - 2\int \frac{1}{x^{2}+1} dx + \int \frac{x}{(x^{2}+1)^{2}} dx - 2\int \frac{1}{(x^{2}+1)^{2}} dx$$

Integrate  $\int \frac{5 \, dx}{2x^2 + 7x - 4}$ .

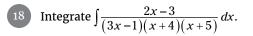
The first and third above can be done with a simple u-substitution; the second is arctangent; and the fourth is very tricky, so I'm just going to give it to you:

$$+\ln\left(x^{2}+1\right)-2\arctan x-\frac{1}{2\left(x^{2}+1\right)}-2\left(\frac{\arctan x}{2}+\frac{x}{2\left(x^{2}+1\right)}\right)$$

Finally, here's the whole enchilada:

$$\int \frac{2x+1}{x^3 (x^2+1)^2} dx = \ln \frac{x^2+1}{x^2} - 3\arctan x - \frac{2x+1}{2(x^2+1)} - \frac{1}{2x^2} - \frac{2}{x} + C$$

Take five.



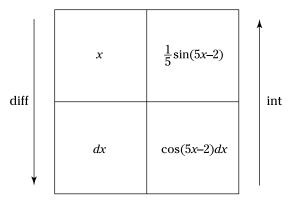
(2) What's 
$$\int \frac{x^{2} + x + 1}{x^{2} - 3x^{2} + 3x - 1} dx$$
?  
(2) Integrate  $\int \frac{4x^{2} + 3x^{2} + 2x + 1}{x^{3} - 1} dx$ .  
(2) What's  $\int \frac{x^{2} - x}{(x + 1)(x^{2} + 1)(x^{2} + 2)} dx$ ?

#### **Solutions for Integration Rules**

 $\int x \cos(5x-2) dx = \frac{1}{5} x \sin(5x-2) + \frac{1}{25} \cos(5x-2) + C$ 

1. Pick x as your u, because the algebraic function x is the first on the LIATE list.

2. Fill in your box.



© John Wiley & Sons, Inc.


3. Use the "7" rule.

$$\int x \cos(5x-2) dx = \frac{1}{5}x \sin(5x-2) - \frac{1}{5} \int \sin(5x-2) dx$$

4. Finish by integrating.

$$=\frac{1}{5}x\sin(5x-2)+\frac{1}{25}\cos(5x-2)+C$$

- $\int \arctan x \, dx = x \arctan x \frac{1}{2} \ln \left(1 + x^2\right) + C$ 
  - **1.** Pick arctan x as your u. You've got no choice.
  - 2. Do the box thing.



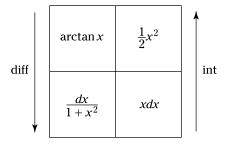


#### 3. Apply the "7" rule.

$$\int \arctan x \, dx = x \arctan x - \int \frac{x \, dx}{1 + x^2} = x \arctan x - \frac{1}{2} \ln(1 + x^2) + C$$

$$3 \int x \arctan x \, dx = \frac{1}{2}x^2 \arctan x - \frac{1}{2}x + \frac{1}{2}\arctan x + C$$

- 1. Pick arctan x as your u.
- 2. Do the box.




© John Wiley & Sons, Inc.

#### 3. Apply the "7" rule.

$$\int x \arctan x \, dx = \frac{1}{2} x^2 \arctan x - \frac{1}{2} \int \frac{x^2 \, dx}{1 + x^2}$$
  
=  $\frac{1}{2} x^2 \arctan x - \frac{1}{2} \int \frac{x^2 + 1 - 1}{1 + x^2} \, dx$   
=  $\frac{1}{2} x^2 \arctan x - \frac{1}{2} \int dx + \frac{1}{2} \int \frac{dx}{1 + x^2}$   
=  $\frac{1}{2} x^2 \arctan x - \frac{1}{2} x + \frac{1}{2} \arctan x + C$  or  $\frac{x^2 + 1}{2} \arctan x - \frac{x}{2} + C$ 

 $4 \int_{-1}^{1} x 10^{x} dx = \frac{101 \ln 10 - 99}{10 (\ln 10)^{2}}$ 

- 1. Pick the algebraic x as your u.
- 2. Box it.



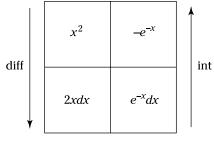
© John Wiley & Sons, Inc.

## 3. Do the "7."

$$\int_{-1}^{1} x 10^{x} dx = \frac{x 10^{x}}{\ln 10} \int_{-1}^{1} -\frac{1}{\ln 10} \int_{-1}^{1} 10^{x} dx$$
$$= \frac{10}{\ln 10} + \frac{1}{10 \ln 10} - \frac{1}{\ln 10} \cdot \frac{10^{x}}{\ln 10} \int_{-1}^{1}$$
$$= \frac{10}{\ln 10} + \frac{1}{10 \ln 10} - \frac{10}{(\ln 10)^{2}} + \frac{1}{10(\ln 10)^{2}}$$
$$= \frac{101 \ln 10 - 99}{10(\ln 10)^{2}}$$

$$(*5) \int x^2 e^{-x} dx = -e^{-x} \left( x^2 + 2x + 2 \right) + C$$

- 1. Pick  $x^2$  as your u.
- 2. Box it.




© John Wiley & Sons, Inc.

3. "7" it.

$$\int x^2 e^{-x} \, dx = -x^2 e^{-x} + 2 \int x e^{-x} \, dx$$

In the second integral, the power of x is reduced by 1, so you're making progress.

4. Repeat the process for the second integral: Pick it and box it.



© John Wiley & Sons, Inc.

5. Apply the "7" rule for the second integral.

 $\int xe^{-x} dx = -xe^{-x} + \int e^{-x} dx = -xe^{-x} - e^{-x} + C$ 

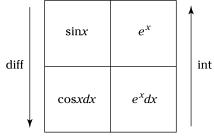
6. Take this result and plug it into the second integral from Step 3.

$$\int x^2 e^{-x} dx = -x^2 e^{-x} + 2\left(-x e^{-x} - e^{-x} + C\right)$$
  
=  $-x^2 e^{-x} - 2x e^{-x} - 2e^{-x} + C = -e^{-x}\left(x^2 + 2x + 2\right) + C$ 

 $\frac{*6}{\int} e^x \sin x \, dx = \frac{e^x \sin x}{2} - \frac{e^x \cos x}{2} + C$ 

1. Pick sin x as your u — it's a T from LIATE.

2. Box it.



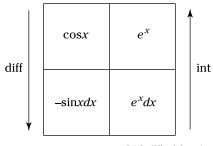
© John Wiley & Sons, Inc.

3. "7" it.

 $\int e^x \sin x \, dx = e^x \sin x - \int e^x \cos x \, dx$ 

Doesn't look like progress, but it is. Repeat this process for  $\int e^x \cos x \, dx$ .

4. Pick cos x as your u and box it.



© John Wiley & Sons, Inc.

## 5. "7" it.

 $\int e^x \cos x \, dx = e^x \cos x + \int e^x \sin x \, dx$ 

The prodigal son returns home and is rewarded.

#### 6. Plug this result into the second integral from Step 3.

 $\int e^x \sin x \, dx = e^x \sin x - e^x \cos x - \int e^x \sin x \, dx$ 

7. You want to solve for  $\int e^x \sin x \, dx$ , so bring them both to the left side and solve.

 $2\int e^x \sin x \, dx = e^x \sin x - e^x \cos x + C$  $\int e^x \sin x \, dx = \frac{e^x \sin x}{2} - \frac{e^x \cos x}{2} + C$ 

- $7 \int \sqrt[3]{\sin x} \cos^3 x \, dx = \frac{3}{4} \sin^{4/3} x \frac{3}{10} \sin^{10/3} x + C$ 
  - 1. Split off one cos x.

 $\int \sqrt[3]{\sin x} \cos^2 x \cos x \, dx$ 

2. Convert the even number of cosines into sines with the Pythagorean Identity.

$$= \int \sqrt[3]{\sin x} \left(1 - \sin^2 x\right) \cos x \, dx = \int \sin^{1/3} x \cos x \, dx - \int \sin^{7/3} x \cos x \, dx$$

3. Integrate with *u*-substitution with  $u = \sin x$ .

$$=\frac{3}{4}\sin^{4/3}x-\frac{3}{10}\sin^{10/3}x+C$$

 $(*8) \int_0^{\pi/6} \cos^4 t \sin^2 t \, dt = \frac{\pi}{96}$ 

1. Convert to odd powers of cosine with trig identities  $\cos^2 x = \frac{1 + \cos(2x)}{2}$  and  $\sin^2 x = \frac{1 - \cos(2x)}{2}$ .

$$=\int_{0}^{\pi/6} \left(\frac{1+\cos(2t)}{2}\right)^2 \frac{1-\cos(2t)}{2} dt$$

#### 2. Simplify and FOIL.

$$=\frac{1}{8}\int_{0}^{\pi/6} \left(1-\cos^{2}\left(2t\right)\right) \left(1+\cos\left(2t\right)\right) dt = \frac{1}{8}\int_{0}^{\pi/6} 1 dt + \frac{1}{8}\int_{0}^{\pi/6} \cos\left(2t\right) dt - \frac{1}{8}\int_{0}^{\pi/6} \cos^{2}\left(2t\right) dt - \frac{1}{8}\int_{0}^{\pi/6} \cos^{3}\left(2t\right) dt$$

#### 3. Integrate.

The first and second are simple; for the third, you use the same trig identity again; the fourth is handled like you handled Problem 7. Here's what you should get:

$$= \frac{1}{8} \int_{0}^{\pi/6} 1 \, dt + \frac{1}{8} \int_{0}^{\pi/6} \cos(2t) \, dt - \frac{1}{16} \int_{0}^{\pi/6} 1 \, dt - \frac{1}{16} \int_{0}^{\pi/6} \cos(4t) \, dt - \frac{1}{8} \int_{0}^{\pi/6} \cos(2t) \, dt + \frac{1}{8} \int_{0}^{\pi/6} \sin^{2}(2t) \cos(2t) \, dt$$

$$= \frac{1}{16} \int_{0}^{\pi/6} dt - \frac{1}{16} \int_{0}^{\pi/6} \cos(4t) \, dt + \frac{1}{8} \int_{0}^{\pi/6} \sin^{2}(2t) \cos(2t) \, dt$$

$$= \frac{1}{16} t \int_{0}^{\pi/6} - \frac{1}{64} \sin(4t) \int_{0}^{\pi/6} + \frac{1}{48} \sin^{3}(2t) \int_{0}^{\pi/6}$$

$$= \frac{\pi}{96} - \frac{\sqrt{3}}{128} + \frac{\sqrt{3}}{128}$$

 $(*9) \int \sec^3 x \tan^3 x \, dx = \frac{1}{5} \sec^5 x - \frac{1}{3} \sec^3 x + C$ 

- **1.** Split off sec x tan x: =  $\int \sec^2 x \tan^2 x \sec x \tan x \, dx$ .
- 2. Use the Pythagorean Identity to convert the even number of tangents into secants.

 $= \int \sec^2 x (\sec^2 x - 1) \sec x \tan x \, dx$  $= \int \sec^4 x \sec x \tan x \, dx - \int \sec^2 x \sec x \tan x \, dx$ 

3. Integrate with *u*-substitution.

$$= \frac{1}{5}\sec^{5} x - \frac{1}{3}\sec^{3} x + C$$
(\*10) 
$$\int_{\pi/4}^{\pi/3} \tan^{2} \theta \sec^{4} \theta \ d\theta = \frac{14\sqrt{3}}{5} - \frac{8}{15}$$

1. Split off a sec<sup>2</sup>  $\theta$ .

$$= \int_{\pi/4}^{\pi/3} \tan^2\theta \sec^2\theta \sec^2\theta \, d\theta$$

2. Convert to tangents.

$$=\int_{\pi/4}^{\pi/3} \tan^2\theta \left(\tan^2\theta + 1\right) \sec^2\theta \ d\theta = \int_{\pi/4}^{\pi/3} \tan^4\theta \sec^2\theta \ d\theta + \int_{\pi/4}^{\pi/3} \tan^2\theta \sec^2\theta \ d\theta$$

**3.** Do *u*-substitution with  $u = \tan \theta$ .

$$= \frac{1}{5} \tan^5 \theta \Big]_{\pi/4}^{\pi/3} + \frac{1}{3} \tan^3 \theta \Big]_{\pi/4}^{\pi/3}$$
$$= \frac{1}{5} \sqrt{3}^5 - \frac{1}{5} \cdot 1^5 + \frac{1}{3} \sqrt{3}^3 - \frac{1}{3} \cdot 1^3$$
$$= \frac{14\sqrt{3}}{5} - \frac{8}{15}$$

 $(*11) \int \tan^8 t \, dt = \frac{1}{7} \tan^7 t - \frac{1}{5} \tan^5 t + \frac{1}{3} \tan^3 t - \tan t + t + C$ 

**1.** Split off a  $\tan^2 t$  and convert it to secants:

$$=\int \tan^6 t \left(\sec^2 t - 1\right) dt = \int \left(\tan^6 t \sec^2 t\right) dt = \int \left(\tan^6 t\right) dt$$

2. Do the first integral with a *u*-substitution and repeat Step 1 with the second; then keep repeating until you get rid of all the tangents in the second integral.

$$= \frac{1}{7} \tan^{7} t - \int \tan^{4} t (\sec^{2} t - 1) dt$$
  

$$= \frac{1}{7} \tan^{7} t - \frac{1}{5} \tan^{5} t + \int \tan^{2} t (\sec^{2} t - 1) dt$$
  

$$= \frac{1}{7} \tan^{7} t - \frac{1}{5} \tan^{5} t + \frac{1}{3} \tan^{3} t - \int (\sec^{2} t - 1) dt$$
  

$$= \frac{1}{7} \tan^{7} t - \frac{1}{5} \tan^{5} t + \frac{1}{3} \tan^{3} t - \tan t + t + C$$

# $12 \int \sqrt{\csc x} \cot^3 x \, dx = -\frac{2}{5} \csc^{5/2} x + 2 \csc^{1/2} x + C$

#### **1.** Split off $\csc x \cot x$ .

 $= \int \csc^{-1/2} x \cot^2 x \csc x \cot x \, dx$ 

## 2. Convert the even number of cotangents to cosecants with the Pythagorean Identity.

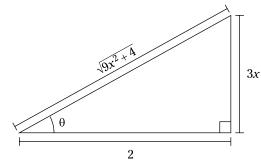
 $= \int \csc^{-1/2} x \left( \csc^2 x - 1 \right) \csc x \cot x \, dx$ 

#### 3. Finish with a *u*-substitution.

$$= \int \csc^{3/2} x \csc x \cot x \, dx - \int \csc^{-1/2} x \csc x \cot x \, dx$$
$$= \int u^{3/2} (-du) - \int u^{-1/2} (-du)$$
$$= -\frac{2}{5} u^{5/2} + 2u^{1/2} + C$$
$$= -\frac{2}{5} \csc^{5/2} x + 2\csc^{1/2} x + C$$

13) 
$$\int \frac{dx}{(9x^2+4)\sqrt{9x^2+4}} = \frac{x}{4\sqrt{9x^2+4}} + C$$
  
1. Rewrite as  $\int \frac{dx}{\sqrt{(3x)^2+2^2}}$ .

**2.** Draw your triangle, remembering that  $\tan \theta = \frac{u}{a}$ . See the following figure.



© John Wiley & Sons, Inc.

3. Solve  $\tan \theta = \frac{3x}{2}$  for x, differentiate, and solve for dx.

$$3x = 2\tan\theta$$
  $x = \frac{2}{3}\tan\theta$   $dx = \frac{2}{3}\sec^2\theta \,d\theta$ 

4. Do the 
$$\frac{\sqrt{a}}{a}$$
 thing.  
 $\frac{\sqrt{9x^2+4}}{2} = \sec\theta \qquad \sqrt{9x^2+4} = 2\sec\theta$ 

## 5. Substitute.

$$\int \frac{dx}{\sqrt{9x^2 + 4^3}}$$
$$= \int \frac{\frac{2}{3}\sec^2\theta \, d\theta}{\left(2\sec\theta\right)^3} = \frac{1}{12} \int \frac{d\theta}{\sec\theta} = \frac{1}{12} \int \cos\theta \, d\theta$$

6. Integrate to get 
$$\frac{1}{12}\sin\theta + C$$
.

7. Switch back to x (use the triangle).

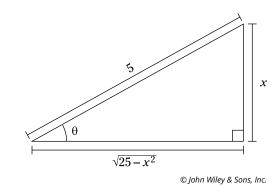
$$=\frac{1}{12}\left(\frac{3x}{\sqrt{9x^2+4}}\right)+C=\frac{x}{4\sqrt{9x^2+4}}+C$$

$$14 \int \frac{dx}{25 - x^2} = \frac{1}{5} \ln \left| \frac{x + 5}{\sqrt{25 - x^2}} \right| + C$$

1. Rewrite as 
$$\int \frac{dx}{5^2 - x^2}$$

#### 2. Draw your triangle.

For this problem,  $\sin \theta = \frac{u}{a}$ . Check out the figure.



3. Solve 
$$\sin \theta = \frac{x}{5}$$
 for x, and then get dx.

 $x = 5\sin\theta$   $dx = 5\cos\theta \,d\theta$ 

4. Do the 
$$\frac{\sqrt{a}}{a}$$
 thing.  
 $\frac{\sqrt{25-x^2}}{5} = \cos\theta$   $\sqrt{25-x^2} = 5\cos\theta$ 

5. Substitute.

$$\int \frac{dx}{25 - x^2}$$
$$= \int \frac{5\cos\theta \, d\theta}{(5\cos\theta)^2}$$
$$= \frac{1}{5} \int \sec\theta \, d\theta$$

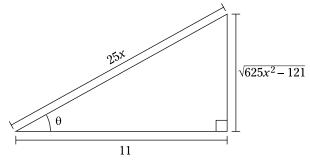
- 6. Integrate (you may want to just look up this antiderivative in a table): You should get  $\frac{1}{5}\ln|\sec\theta + \tan\theta| + C$ .
- 7. Switch back to x (use your triangle).

$$= \frac{1}{5} \ln \left| \frac{5}{\sqrt{25 - x^2}} + \frac{x}{\sqrt{25 - x^2}} \right| + C = \frac{1}{5} \ln \left| \frac{x + 5}{\sqrt{25 - x^2}} \right| + C$$

$$(15) \int \frac{dx}{\sqrt{625x^2 - 121}} = \frac{1}{25} \ln x \left| 25x + \sqrt{625x^2 - 121} \right| + C$$
1. Rewrite as  $\int \frac{dx}{\sqrt{(25x)^2 - 11^2}}$ .

2. Do the triangle thing.

For this problem,  $\sec \theta = \frac{u}{a}$ .



3. Solve 
$$\sec \theta = \frac{25x}{11}$$
 for x and find dx.  
 $x = \frac{11}{9\pi} \sec \theta$   $dx = \frac{11}{9\pi} \sec \theta \tan \theta \, d\theta$ 

4. Do the 
$$\frac{\sqrt{a}}{a}$$
 thing.

$$\frac{\sqrt{625x^2 - 121}}{11} = \tan\theta \qquad \sqrt{625x^2 - 121} = 11\tan\theta$$

5. Substitute.

$$\int \frac{dx}{\sqrt{625x^2 - 121}} = \int \frac{\frac{11}{25}\sec\theta\tan\theta\,d\theta}{11\tan\theta} = \frac{1}{25}\int \sec\theta\,d\theta$$

6. Integrate.

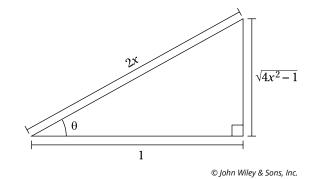
$$=\frac{1}{25}\ln\left|\sec\theta+\tan\theta\right|+C$$

7. Switch back to x (see Steps 3 and 4).

$$= \frac{1}{25} \ln \left| \frac{25x}{11} + \frac{\sqrt{625x^2 - 121}}{11} \right| + C$$
$$= \frac{1}{25} \ln \left| 25x + \sqrt{625x^2 - 121} \right| - \frac{1}{25} \ln 11 + C$$
$$= \frac{1}{25} \ln \left| 25x + \sqrt{625x^2 - 121} \right| + C$$

$$\int \frac{\sqrt{4x^2 - 1}}{x} dx = \sqrt{\frac{4x^2 - 1}{-a} \arctan \sqrt{4x^2 - 1}} + C$$
  
1. Rewrite as  $\int \frac{\sqrt{(2x)^2 - 1^2}}{x} dx$ .

2. Draw your triangle.



3. Solve 
$$\sec \theta = \frac{2x}{1}$$
 for x; get dx.  
 $x = \frac{1}{2}\sec \theta$   $dx = \frac{1}{2}\sec \theta \tan \theta \, d\theta$ 

4. Do the 
$$\frac{\sqrt{a}}{a}$$
 thing.  
 $\sqrt{4x^2 - 1} = \tan \theta$ 

5. Substitute.

$$\int \frac{\sqrt{4x^2 - 1}}{x} dx$$
$$= \int \frac{\tan \theta}{\frac{1}{2} \sec \theta} \cdot \frac{1}{2} \sec \theta \tan \theta \, d\theta = \int \tan^2 \theta \, d\theta$$

6. Integrate.

$$= \int \left(\sec^2\theta - 1\right) d\theta = \tan\theta - \theta + C$$

#### 7. Switch back to x (see Step 4).

$$= \sqrt{4x^2 - 1} - \arctan \sqrt{4x^2 - 1} + C$$
  
or  
$$= \sqrt{4x^2 - 1} - \operatorname{arcsec} 2x + C$$

$$(17) \int \frac{5 \, dx}{2x^2 + 7x - 4} = \frac{5}{9} \ln \left| \frac{2x - 1}{x + 4} \right| + C$$

1. Factor the denominator.

$$=\int \frac{5\,dx}{(2x-1)(x+4)}$$

2. Break up the fraction into a sum of partial fractions.

$$\frac{5}{(2x-1)(x+4)} = \frac{A}{2x-1} + \frac{B}{x+4}$$

3. Multiply both sides by the least common denominator.

$$5 = A(x+4) + B(2x-1)$$

4. Plug the roots of the factors into x one at a time.

$$x = -4 \text{ gives you} \qquad x = \frac{1}{2} \text{ gives you}$$

$$5 = -9B \qquad 5 = \frac{9}{2}A$$

$$B = -\frac{5}{9} \qquad A = \frac{10}{9}$$

5. Split up your integral and integrate.

$$\int \frac{5 \, dx}{2x^2 + 7x - 4} = \frac{10}{9} \int \frac{dx}{2x - 1} + \frac{-5}{9} \int \frac{dx}{x + 4} = \frac{10}{9} \ln|2x - 1| + \frac{-5}{9} \ln|x + 4| + C = \frac{5}{9} \ln\left|\frac{2x - 1}{x + 4}\right| + C$$

$$(18) \int \frac{2x - 3}{(3x - 1)(x + 4)(x + 5)} \, dx = \frac{-7}{208} \ln|3x - 1| + \frac{11}{13} \ln|x + 4| - \frac{13}{16} \ln|x + 5| + C$$

1. The denominator is already factored, so go ahead and write your sum of partial fractions.

$$\frac{2x-3}{(3x-1)(x+4)(x+5)} = \frac{A}{3x-1} + \frac{B}{x+4} + \frac{C}{x+5}$$

2. Multiply both sides by the LCD.

$$2x-3 = A(x+4)(x+5) + B(3x-1)(x+5) + C(3x-1)(x+4)$$

3. Plug the roots of the factors into x one at a time.

$$x = \frac{1}{3} \text{ gives you:} \quad -\frac{7}{3} = \frac{208}{9}A; \quad A = -\frac{21}{208}$$
$$x = -4 \quad " \quad " \quad : \quad -11 = -13B; \quad B = \frac{11}{13}$$
$$x = -5 \quad " \quad " \quad : \quad -13 = 16C; \quad C = -\frac{13}{16}$$

#### 4. Split up and integrate.

$$\int \frac{2x-3}{(3x-1)(x+4)(x+5)} dx = \frac{-21}{208} \int \frac{dx}{3x-1} + \frac{11}{13} \int \frac{dx}{x+4} + \frac{-13}{16} \int \frac{dx}{x+5}$$
$$= \frac{-7}{208} \ln|3x-1| + \frac{11}{13} \ln|x+4| - \frac{13}{16} \ln|x+5| + C$$
$$19 \int \frac{x^2 + x + 1}{x^3 - 3x^2 + 3x - 1} dx = \ln|x-1| - \frac{3(2x-1)}{2(x-1)^2} + C$$

1. Factor the denominator.

$$=\int \frac{x^2+x+1}{\left(x-1\right)^3} \, dx$$

2. Write the partial fractions.

$$\frac{x^{2} + x + 1}{(x-1)^{3}} = \frac{A}{x-1} + \frac{B}{(x-1)^{2}} + \frac{C}{(x-1)^{3}}$$

3. Multiply by the LCD.

$$x^{2} + x + 1 = A(x-1)^{2} + B(x-1) + C$$

- 4. Plug in the single root, which is 1, giving you C = 3.
- 5. Equate coefficients of like terms.

Without multiplying out the entire right side in Step 3, you can see that the  $x^2$  term on the right will be  $Ax^2$ . Because the coefficient of  $x^2$  on the left is 1, A must equal 1.

6. Plug in 0 for x in the Step 3 equation, giving you 1 = A - B + C.

Because you know A is 1 and C is 3, B must be 3.

*Note:* You can solve for *A*, *B*, and *C* in many ways, but the way I did it is probably the quickest.

7. Split up and integrate.

$$\int \frac{x^2 + x + 1}{x^3 - 3x^2 + 3x - 1} dx = \int \frac{dx}{x - 1} + 3\int \frac{dx}{(x - 1)^2} + 3\int \frac{dx}{(x - 1)^3} = \ln|x - 1| - \frac{3}{x - 1} - \frac{3}{2(x - 1)^2} + C$$
20) 
$$\int \frac{dx}{x^4 + 6x^2 + 5} = \frac{1}{4} \arctan x - \frac{\sqrt{5}}{20} \arctan \frac{x\sqrt{5}}{5} + C$$
1. Factor.

$$\int \frac{dx}{\left(x^2+5\right)\left(x^2+1\right)}$$

2. Write the partial fractions.

$$\frac{1}{(x^{2}+5)(x^{2}+1)} = \frac{Ax+B}{x^{2}+5} + \frac{Cx+D}{x^{2}+1}$$

#### 3. Multiply by the LCD.

$$1 = (Ax + B)(x^{2} + 1) + (Cx + D)(x^{2} + 5)$$

4. Plug in the easiest numbers to work with, 0 and 1, to effortlessly get two equations.

x = 0: 1 = B + 5Dx = 1: 1 = 2A + 2B + 6C + 6D

5. After FOILing out the equation in Step 3, equate coefficients of like terms to come up with two more equations.

The  $x^2$  term gives you 0 = B + D.

This equation plus the first one in Step 4 give you  $B = -\frac{1}{4}$ ,  $D = \frac{1}{4}$ .

The  $x^3$  term gives you 0 = A + C.

Now this equation plus the second one in Step 4 plus the known values of *B* and *D* give you A = 0 and C = 0.

6. Split up and integrate.

$$\int \frac{dx}{x^4 + 6x^2 + 5} = \int \frac{-\frac{1}{4}dx}{x^2 + 5} + \int \frac{\frac{1}{4}dx}{x^2 + 1}$$
$$= -\frac{1}{4}\int \frac{dx}{x^2 + 5} + \frac{1}{4}\int \frac{dx}{x^2 + 1}$$
$$= -\frac{1}{4\sqrt{5}}\arctan\frac{x}{\sqrt{5}} + \frac{1}{4}\arctan x + C$$

\*21)  $\int \frac{4x^3 + 3x^2 + 2x + 1}{x^4 - 1} dx = \frac{1}{2} \ln \left[ \left( x^2 + 1 \right) |x - 1|^5 |x + 1| \right] + \arctan x + C$ 

1. Factor.

$$\int \frac{4x^3 + 3x^2 + 2x + 1}{(x-1)(x+1)(x^2+1)} dx$$

2. Write the partial fractions.

$$\frac{4x^3 + 3x^2 + 2x + 1}{(x-1)(x+1)(x^2+1)} = \frac{A}{x-1} + \frac{B}{x+1} + \frac{Cx+D}{x^2+1}$$

3. Multiply by the LCD.

$$4x^{3} + 3x^{2} + 2x + 1 = A(x+1)(x^{2}+1) + B(x-1)(x^{2}+1) + (Cx+D)(x-1)(x+1)$$

4. Plug in roots.

x = 1: 10 = 4A; A = 2.5x = -1: -2 = -4B; B = 0.5

**5.** Equating the coefficients of the  $x^3$  term gives you *C*.

4 = A + B + CA = 2.5, B = 0.5, so C = 1

6. Plugging in zero and the known values of A, B, and C gets you D.

$$1 = 2.5 - 0.5 - D$$
  
 $D = 1$ 

#### 7. Integrate.

$$\int \frac{4x^3 + 3x^2 + 2x + 1}{x^4 - 1} dx = 2.5 \int \frac{dx}{x - 1} + 0.5 \int \frac{dx}{x + 1} + \int \frac{x + 1}{x^2 + 1} dx$$
  
= 2.5 ln |x - 1| + 0.5 ln |x + 1| + 0.5 ln |x^2 + 1| + arctan x + C  
=  $\frac{1}{2} \ln \left[ \left( x^2 + 1 \right) |x - 1|^5 |x + 1| \right] + \arctan x + C$   
(\*22)  $\int \frac{x^2 - x}{(x + 1)(x^2 + 1)(x^2 + 2)} dx = \frac{1}{6} \ln \frac{(x + 1)^2}{x^2 + 2} - \arctan x + \frac{2\sqrt{2}}{3} \arctan \frac{x\sqrt{2}}{2} + C$ 

1. Break the already factored function into partial fractions.

$$\frac{x^2 - x}{(x+1)(x^2+1)(x^2+2)} = \frac{A}{x+1} + \frac{Bx+C}{x^2+1} + \frac{Dx+E}{x^2+2}$$

2. Multiply by the LCD.

$$x^{2} - x = A(x^{2} + 1)(x^{2} + 2) + (Bx + C)(x + 1)(x^{2} + 2) + (Dx + E)(x + 1)(x^{2} + 1)$$

3. Plug in the single root (-1).

$$2 = 6A \qquad A = \frac{1}{3}$$

4. Plug 0, 1, and -2 into x and  $\frac{1}{3}$  into A.

$$x = 0: \qquad 0 = \frac{2}{3} + 2C + E$$
  

$$x = 1: \qquad 0 = 2 + 6B + 6C + 4D + 4E$$
  

$$x = -2: \qquad 6 = 10 + 12B - 6C + 10D - 5E$$

5. Equate coefficients of the  $x^4$  terms (with  $A = \frac{1}{3}$ ).

$$0 = \frac{1}{3} + B + D$$

6. Solve the system of four equations from Steps 4 and 5. You get the following:

$$B = 0$$
  $C = -1$   $D = -\frac{1}{3}$   $E = \frac{4}{3}$ 

If you find an easier way to solve for A through E, go to my website and send me an email.

7. Integrate.

$$\int \frac{x^2 - x}{(x+1)(x^2+1)(x^2+2)} dx = \frac{1}{3} \int \frac{dx}{x+1} - \int \frac{dx}{x^2+1} - \frac{1}{3} \int \frac{x-4}{x^2+2} dx$$
$$= \frac{1}{3} \ln|x+1| - \arctan x - \frac{1}{6} \ln(x^2+2) + \frac{2\sqrt{2}}{3} \arctan \frac{x\sqrt{2}}{2} + C$$
$$= \frac{1}{6} \ln \frac{(x+1)^2}{x^2+2} - \arctan x + \frac{2\sqrt{2}}{3} \arctan \frac{x\sqrt{2}}{2} + C$$

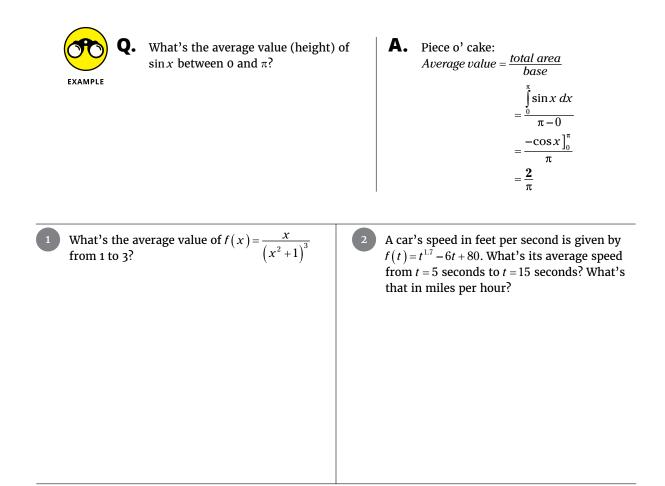
- » Weird areas, surfaces, and volumes
- » The average height of a function
- » Arc length and surfaces of revolution
- » Other stuff you'll never use

# Chapter **13** Who Needs Freud? Using the Integral to Solve Your Problems

ow that you're an expert at integrating, it's time to put that awesome power to use to solve some ... ahem ... real-world problems. All right, I admit it — the problems you see in this chapter won't seem to bear much connection to reality. But, in fact, integration is a powerful and practical mathematical tool. Engineers, scientists, and economists, among others, do important, practical work with integration that they couldn't do without it.

# **Finding a Function's Average Value**

With differentiation, you can determine the maximum and minimum heights of a function, its steepest points, its inflection points, its concavity, and so on. But there's a simple question about a function that differentiation cannot answer: What's the function's average height? To answer that, you need integration.



# **Finding the Area between Curves**

In elementary school and high school geometry, you learned area formulas for all sorts of shapes like rectangles, circles, triangles, parallelograms, kites, and so on. Big deal. With integration, you can determine things like the area between  $f(x) = x^2$  and  $g(x) = \arctan x$  — now that *is* something.



What's the area between  $\sin x$  and  $\cos x$  from x = 0 to  $x = \pi$ ?

• The area is  $2\sqrt{2}$ .

- Graph the two functions to get a feel for the size of the area in question and where the functions intersect.
- 2. Find the point of intersection.

(In some problems, there will be more than one point of intersection. In this problem, your graph clearly shows that there's only one.)

- $\sin x = \cos x$  $\frac{\sin x}{\cos x} = 1$  $\tan x = 1$  $x = \frac{\pi}{4}$
- 3. Figure the area from x = 0 to  $x = \frac{\pi}{4}$ .

Between 0 and  $\frac{\pi}{4}$ , the cosine curve is on top so you want cosine minus sine:

$$Area = \int_{0}^{\pi/4} (\cos x - \sin x) dx$$
$$= \sin x + \cos x \Big]_{0}^{\pi/4}$$
$$= \frac{\sqrt{2}}{2} + \frac{\sqrt{2}}{2} - (0+1)$$
$$= \sqrt{2} - 1$$

What's the area enclosed by  $f(x) = x^2$  and  $g(x) = \sqrt{x}$ ?

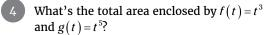
4. Figure the area between  $\frac{\pi}{4}$  and  $\pi$ .

This time sine's on top:

$$Area = \int_{\pi/4}^{\pi} \left(\sin x - \cos x\right) dx$$
  
=  $-\cos x - \sin x \Big]_{\pi/4}^{\pi}$   
=  $-(-1) - 0 - \left(-\frac{\sqrt{2}}{2} - \frac{\sqrt{2}}{2}\right)$   
=  $1 + \sqrt{2}$ 

5. Add the two areas for your final answer.

$$\sqrt{2} - 1 + 1 + \sqrt{2} = 2\sqrt{2}$$





The lines y = x, y = 2x - 5, and y = -2x + 3 form a triangle in the first and fourth quadrants. What's the area of this triangle?

What's the area of the triangular shape in the first quadrant enclosed by  $\sin x$ ,  $\cos x$ , and the line  $y = \frac{1}{2}$ ? (I'm referring to the triangular shape that begins at about x = 0.5and ends at about x = 1.)

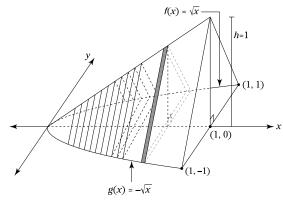
# Volumes of Weird Solids: No, You're Never Going to Need This

Integration works by cutting something up into an infinite number of infinitesimal pieces and then adding the pieces up to compute the total. In this way, integration is able to determine the volume of bizarre shapes that don't have volume formulas: It cuts the shapes up into thin pieces that have ordinary shapes that *can* be calculated with ordinary geometry formulas. This section shows you three different methods:

- The meat slicer method: This works just like a deli meat slicer you cut a shape into flat, thin slices. You then add up the volume of the slices. This method is used for odd, sometimes asymmetrical shapes.
- >> The disk/washer method: With this method, you cut up the given shape into thin, flat disks or washers. This method is used for shapes with circular cross-sections.
- The cylindrical shell method: Here, you cut your volume up into thin nested shells. Each one fits snugly inside the next widest one, like telescoping tubes or nested Russian dolls. This method is also used for shapes with circular cross-sections.



What's the volume of the shape shown in the following figure? Its base is formed by the functions  $f(x) = \sqrt{x}$  and  $g(x) = -\sqrt{x}$ . Its cross-sections are isosceles triangles whose heights grow linearly from zero at the origin to 1 when x = 1.



© John Wiley & Sons, Inc.

# **A.** The volume is $\frac{2}{5}$ cubic units.

- 1. Always try to sketch the figure first (of course, I've done it for you here).
- 2. Indicate on your sketch a representative thin slice of the volume in question.

This slice should always be perpendicular to the axis or direction along which you are integrating. In other words, if your integrand contains, say, a dx, your slice should be perpendicular to the x axis. Also, the slice should not be at either end of the three-dimensional figure or at any other special place. Rather, it should be at some arbitrary, nondescript location within the shape.

## 3. Express the volume of this slice.

It's easy to show — trust me — that the height of each triangle is the same as its x coordinate. Its base goes from  $-\sqrt{x}$  up to  $\sqrt{x}$  and is thus  $2\sqrt{x}$ . And its thickness is dx.

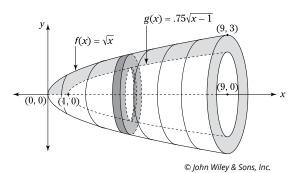
Therefore,  $Volume_{slice} = \frac{1}{2} (2\sqrt{x}) x \cdot dx = x\sqrt{x} dx$ .

4. Add up the slices from 0 to 1 by integrating.

$$\int_{0}^{1} x \sqrt{x} \, dx = \int_{0}^{1} x^{3/2} \, dx = \frac{2}{5} x^{5/2} \Big]_{0}^{1} = \frac{2}{5} \text{ cubic units}$$



Using the disk/washer method, what's the volume of the glass that makes up the vase shown in the following figure?

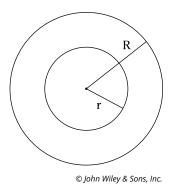


# **A.** The volume is $\frac{45\pi}{2}$ .

First, here's how the vase is "created." The light-gray shaded area shown in the figure lies between  $\sqrt{x}$  and  $0.75\sqrt{x-1}$  from x = 0 to x = 9. The three-dimensional vase shape is generated by revolving the shaded area about the *x* axis.

- 1. Sketch the 3-D shape (already done for you).
- 2. Indicate a representative slice (see the dark-gray shaded area in the figure).
- 3. Express the volume of the representative slice.

A representative slice in a washer problem looks like — can you guess? — a washer. See the following figure.



The large circle has an area of  $\pi R^2$ , and the hole an area of  $\pi r^2$ . So a washer's cross-sectional area is  $\pi R^2 - \pi r^2$ , or  $\pi (R^2 - r^2)$ . It's thickness is dx, so its volume is  $\pi (R^2 - r^2) dx$ .

Back to the problem at hand. Big *R* in the vase problem is  $\sqrt{x}$  and little *r* is  $0.75\sqrt{x-1}$ , so the volume of a representative washer is  $\pi \left(\left(\sqrt{x}\right)^2 - \left(0.75\sqrt{x-1}\right)^2\right) dx$ .

#### 4. Add up the washers by integrating from 0 to 9.

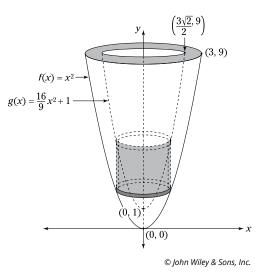
But wait; did you notice the slight snag in this problem? The "washers" from x = 0 to x = 1 have no holes, so there's no little-*r* circle to subtract from the big-*R* circle. A washer without a hole is called a disk, but you treat it the same as a washer except you don't subtract a hole.

5. Add up the disks from 0 to 1 and the washers from 1 to 9 for the total volume.

$$Volume_{vase} = \int_{0}^{1} \pi \sqrt{x^{2}} dx + \int_{1}^{9} \pi \left( \sqrt{x^{2}} - \left( 0.75 \sqrt{x - 1} \right)^{2} \right) dx$$
$$= \pi \int_{0}^{1} x dx + \pi \int_{1}^{9} \left( x - \frac{9}{16} (x - 1) \right) dx$$
$$= \pi \int_{0}^{1} x dx + \pi \int_{1}^{9} x dx - \frac{9\pi}{16} \int_{1}^{9} (x - 1) dx$$
$$= \pi \int_{0}^{9} x dx - \frac{9\pi}{16} \int_{1}^{9} (x - 1) dx$$
$$= \frac{\pi}{2} x^{2} \int_{0}^{9} -\frac{9\pi}{32} (x - 1)^{2} \int_{1}^{9}$$
$$= \frac{81\pi}{2} - 18\pi$$
$$= \frac{45\pi}{2}$$



Now tip the same glass vase up vertically. This time find the volume of its glass with the cylindrical shells method. See the following figure.



## **A.** The volume is $\frac{45\pi}{2}$ .

Again, this is the same vase as in the disk/washer example, but this time it's represented by different functions. In a random act of kindness, I figured the new functions for you.

#### 1. Express the volume of your representative shell.

To figure the volume of a representative shell, imagine taking the label off a can of soup — when you lay it flat, it's a rectangle, right? The area is thus base height, and the base of the rectangle comes from the circumference of the can. So the area is  $2\pi rh$ . (*r* equals *x* and *h* depends on the given functions.) The thickness of the shell is dx, so its volume is  $2\pi rh dx$ .

Wait! Another snag — a bit similar to the snag in the previous example. The smaller shells, with right edges at x = 0 up to  $x = \frac{3\sqrt{2}}{2}$ , have heights that measure from f(x) up to g(x). But the larger shells, with right edges at  $x = \frac{3\sqrt{2}}{2}$  to x = 3, have heights that measure from f(x) up to 9. So you have to integrate the two batches of shells separately.

 $Volume_{smaller shells} = 2\pi rh dx$ 

$$= 2\pi x \left( \underbrace{\frac{16}{9} x^2 + 1}_{top: g(x)} - \underbrace{x^2}_{bottom: f(x)} \right) dx$$

 $Volume_{\text{larger shells}} = 2\pi rh dx$ 

$$=2\pi x \left(9-x^2\right) dx$$

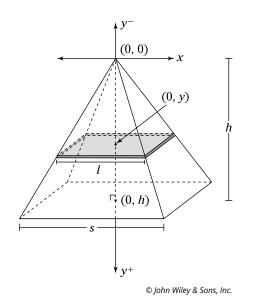
#### 2. Add up all the shells by integrating.

With the cylindrical shells method, you integrate from the center to the outer edge.

$$\begin{split} &\int_{0}^{3\sqrt{2}/2} 2\pi x \left(\frac{16}{9} x^{2} - x^{2} + 1\right) dx + \int_{3\sqrt{2}/2}^{3} 2\pi x \left(9 - x^{2}\right) dx \\ &= 2\pi \int_{0}^{3\sqrt{2}/2} \left(\frac{7}{9} x^{3} + x\right) dx + 2\pi \int_{3\sqrt{2}/2}^{3} \left(-x^{3} + 9x\right) dx \\ &= 2\pi \left[\frac{7}{36} x^{4} + \frac{1}{2} x^{2}\right]_{0}^{3\sqrt{2}/2} + 2\pi \left[-\frac{1}{4} x^{4} + \frac{9}{2} x^{2}\right]_{3\sqrt{2}/2}^{3} \\ &= 2\pi \left(\frac{63}{16} + \frac{9}{4}\right) + 2\pi \left(-\frac{81}{4} + \frac{81}{2} - \left(-\frac{81}{16} + \frac{81}{4}\right)\right) \\ &= \frac{45\pi}{2} \end{split}$$

Amazing! This actually agrees (which, of course, it should) with the result from the washer method. By the way, I got a bit carried away with these example problems. Your practice problems won't be this tough.

Use the meat slicer method to derive the formula for the volume of a pyramid with a square base (see the following figure). *Hint:* Integrate from 0 to *h* along the positive side of the upside-down *y* axis. (I set the problem up this way because it simplifies it. You can draw the *y* axis the regular way if you like, but then you get an upside-down pyramid.) Your formula should be in terms of *s* and *h*.



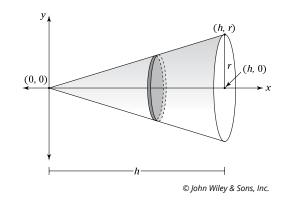
Use the washer method to find the volume of the solid that results when the area enclosed by f(x) = x and  $g(x) = \sqrt{x}$  is revolved around the x axis.

8



Same as Problem 8, but with  $f(x) = x^2$  and g(x) = 4x.

Use the disk method to derive the formula for the volume of a cone. *Hint:* What's your function? See the following figure. Your formula should be in terms of r and h.



Use the cylindrical shells method to find the volume of the solid that results when the area enclosed by  $f(x) = x^2$  and  $g(x) = x^3$  is revolved about the y axis.

\*12

\*10

Use the cylindrical shells method to find the volume of the solid that results when the area enclosed by  $\sin x$ ,  $\cos x$ , and the *x* axis is revolved about the *y* axis.

# **Arc Length and Surfaces of Revolution**

You can use integration to determine the length of a curve by sort of cutting up the curve into an infinite number of infinitesimal segments, each of which is basically the hypotenuse of a tiny right triangle. Then your pedestrian Pythagorean Theorem does the rest. The same basic idea applies to surfaces of revolution. Here are two handy formulas for solving these problems:

**>>** Arc length: The length along a function, f(x), from *a* to *b* is given by

Arc Length = 
$$\int_{a}^{b} \sqrt{1 + (f'(x))^{2}} dx$$

**Surface of revolution:** The surface area generated by revolving the portion of a function, f(x), between x = a and x = b about the x axis is given by

Surface Area =  $2\pi \int_{a}^{b} f(x) \sqrt{1 + (f'(x))^2} dx$ 



- What's the arc length along  $f(x) = x^{2/3}$ from x = 8 to x = 27?
- The arc length is about 19.65.
  - **1.** Find f'(x).

$$f(x) = x^{2/3}$$
  $f'(x) = \frac{2}{3}x^{-1/3}$ 

2. Plug into the arc length formula.

Arc Length<sub>8 to 27</sub> = 
$$\int_{8}^{27} \sqrt{1 + \frac{4}{9} x^{-2/3}} dx$$

#### 3. Integrate.

These arc length problems tend to produce tricky integrals; I'm not going to show all the work here.

$$= \frac{1}{3} \int_{8}^{27} \sqrt{9 + 4x^{-2/3}} dx$$
$$= \frac{1}{3} \int_{8}^{27} x^{-1/3} \sqrt{9x^{2/3} + 4} dx$$

You finish this with a *u*-substitution, where  $u = 9x^{2/3} + 4$ .

$$= \frac{1}{3} \int_{40}^{85} \frac{1}{6} u^{1/2} du$$
$$= \frac{1}{18} \left[ \frac{2}{3} u^{3/2} \right]_{40}^{85}$$
$$= \frac{85\sqrt{85} - 80\sqrt{10}}{27}$$
$$\approx 19.65$$

An eminently sensible answer, because from x = 8 to x = 27, the graph of  $x^{2/3}$  is very close to the straight line from (8, 4)to (27, 9), which you can see would have a length of a little more than 19.



Find the surface area generated by revolving  $f(x) = \frac{1}{3}x^3$  (from x = 0 to x = 2) about the x axis.

- **A.** The area is  $\frac{\pi}{9} (17\sqrt{17} 1)$ .
  - 1. Find the function's derivative.

$$f(x) = \frac{1}{3}x^3 \qquad f'(x) = x^2$$

2. Plug into the surface area formula.

Surface Area = 
$$2\pi \int_{0}^{2} \frac{1}{3} x^{3} \sqrt{1 + (x^{2})^{2}} dx$$
  
=  $\frac{2\pi}{3} \int_{0}^{2} x^{3} \sqrt{1 + x^{4}} dx$ 

You can do this integral with *u*-substitution.

 $u = 1 + x^4$  when x = 0, u = 1 $du = 4x^3 dx$  when x = 2, u = 17

$$= \frac{2\pi}{3} \cdot \frac{1}{4} \int_{0}^{2} 4x^{3} \sqrt{1 + x^{4}} dx$$
$$= \frac{\pi}{6} \int_{1}^{17} u^{1/2} du$$
$$= \frac{\pi}{6} \left[ \frac{2}{3} u^{3/2} \right]_{1}^{17}$$
$$= \frac{\pi}{9} \left( 17\sqrt{17} - 1 \right)$$



Find the distance from (2, 1) to (5, 10) with the arc length formula.

14 What's the surface area generated by revolving  $f(x) = \frac{3}{4}x$  from x = 0 to x = 4 about the x axis?



- **a.** Confirm your answer to Problem 13 with the distance formula.
- **b.** Confirm your answer to Problem 14 with the formula for the lateral area of a cone,  $LA = \pi r \ell$ , where  $\ell$  is the slant height of the cone.

16 What's the surface area generated by revolving  $f(x) = \sqrt{x}$  from x = 0 to x = 9 about the x axis?

# Solutions to Integration Application Problems

What's the average value of  $f(x) = \frac{x}{(x^2 + 1)^3}$  from 1 to 3? The average value is 0.03. 1 Average value =  $\frac{\text{total area}}{\text{base}} = \frac{\int_{1}^{3} \frac{x}{\left(x^{2}+1\right)^{3}} dx}{3-1}$ 

Do this with a *u*-substitution.

 $u = x^2 + 1$  when x = 1, u = 2du = 2x dx when x = 3, u = 10 $=\frac{\frac{1}{2}\int_{1}^{3}\frac{2x}{\left(x^{2}+1\right)^{3}}\,dx}{2}$  $=\frac{1}{4}\int_{2}^{10}\frac{du}{u^{3}}$  $=-\frac{1}{8}\left[u^{-2}\right]_{2}^{10}$  $= -\frac{1}{8} \Big( 10^{-2} - 2^{-2} \Big)$ 

A car's speed in feet per second is given by  $f(t) = t^{1.7} - 6t + 80$ . What's its average speed from t = 5 seconds to t = 15 seconds? What's that in miles per hour? Its average speed is about 72.62 feet per second or 49.51 miles per hour.

Average speed = 
$$\frac{\text{total distance}}{\text{total time}} = \frac{\int_{5}^{15} (t^{1.7} - 6t + 80) dt}{15 - 5}$$
  
=  $\frac{\frac{1}{2.7} t^{2.7} - 3t^2 + 80t}{10} \int_{5}^{15}$   
 $\approx \frac{554.73 - 675 + 1,200 - (28.57 - 75 + 400)}{10}$   
 $\approx 72.62 \text{ feet per second}$   
 $\approx 49.51 \text{ miles per hour}$ 

What's the area enclosed by  $f(x) = x^2$  and  $g(x) = \sqrt{x}$ ? **The area is \frac{1}{3}.** 

## 1. Graph the functions.

## 2. Find the points of intersection.

They're nice and simple: (0, 0) and (1, 1).

## 3. Find the area.

The rectangular slices have a height given by top minus bottom.

m REMEMBER

Area = 
$$\int_{0}^{1} \left(\sqrt{x} - x^{2}\right) dx = \frac{2}{3}x^{3/2} - \frac{1}{3}x^{3} \Big]_{0}^{1} = \frac{2}{3} - \frac{1}{3} = \frac{1}{3}$$

) What's the total area enclosed by  $f(t) = t^3$  and  $g(t) = t^5$ ? The area is  $\frac{1}{6}$ .

#### 1. Graph the functions.

You should see three points of intersection.

#### 2. Find the points.

The points are (-1, -1), (0, 0), and (1, 1).

#### 3. Find the area on the left.

 $t^5$  is above  $t^3$ , so

Area = 
$$\int_{-1}^{0} (t^5 - t^3) dt = \frac{1}{6}t^6 - \frac{1}{4}t^4 \Big]_{-1}^{0} = 0 - (\frac{1}{6} - \frac{1}{4}) = \frac{1}{12}$$

#### 4. Find the area on the right.

 $t^3$  is on top for this chunk; find the area then add it to the left-side area.

Area = 
$$\int_{0}^{1} (t^{3} - t^{5}) dt = \frac{1}{4}t^{4} - \frac{1}{6}t^{6} \Big]_{0}^{1} = \frac{1}{4} - \frac{1}{6} = \frac{1}{12}$$

Therefore, the total area is  $\frac{1}{12} + \frac{1}{12}$ , or  $\frac{1}{6}$ .

Note that had you observed that both  $t^3$  and  $t^5$  are odd functions, you could have reasoned that the two areas are the same, and then calculated just one of them and doubled the result.

) The lines y = x, y = 2x - 5, and y = -2x + 3 form a triangle in the first and fourth quadrants. What's the area of this triangle? **The area is 6**.

#### 1. Graph the three lines.

#### 2. Find the three points of intersection.

**a.** y = x intersects y = 2x - 5 at x = 2x - 5; x = 5 and, thus, y = 5.

**b.** y = x intersects y = -2x + 3 at x = -2x + 3; x = 1 and, thus, y = 1.

**c.** y = 2x - 5 intersects y = -2x + 3 at 2x - 5 = -2x + 3; x = 2 and, thus, y = -1.

#### **3.** Integrate to find the area from x = 1 to x = 2.

y = x is on the top and y = -2x + 3 is on the bottom, so

Area = 
$$\int_{1}^{2} (x - (-2x + 3)) dx$$
  
=  $3\int_{1}^{3} (x - 1) dx$   
=  $3\left[\frac{1}{2}x^{2} - x\right]_{1}^{2}$   
=  $3\left[(2 - 2) - (\frac{1}{2} - 1)\right] = \frac{3}{2}$ 

#### 4. Integrate to find the area from x = 2 to x = 5.

y = x is on the top again, but, for this chunk, y = 2x - 5 is on the bottom, thus

Area = 
$$\int_{2}^{5} (x - (2x - 5)) dx$$
  
=  $\int_{2}^{5} (-x + 5) dx$   
=  $-\frac{1}{2}x^{2} + 5x \int_{2}^{5}$   
=  $-\frac{25}{2} + 25 - (-2 + 10) = \frac{9}{2}$ 

The grand total from Steps 3 and 4 equals 6.

Granted, using calculus for this problem is loads of fun, but it's totally unnecessary. If you cut the triangle into two triangles — corresponding to Steps 3 and 4 above — you can get the total area with simple coordinate geometry.

What's the area of the triangular shape in the first quadrant enclosed by  $\sin x$ ,  $\cos x$ , and the

line 
$$y = \frac{1}{2}$$
? **The area is**  $\sqrt{3} - \sqrt{2} - \frac{\pi}{12}$ .

6

#### 1. Do the graph and find the intersections.

- **a.** From the example, you know that  $\sin x$  and  $\cos x$  intersect at  $x = \frac{\pi}{4}$ .
- **b.**  $y = \frac{1}{2}$  intersects  $\sin x$  at  $\sin x = \frac{1}{2}$ , so  $x = \frac{\pi}{6}$ . **c.**  $y = \frac{1}{2}$  intersects  $\cos x$  at  $\cos x = \frac{1}{2}$ , so  $x = \frac{\pi}{3}$ .
- 2. Integrate to find the area from  $\frac{\pi}{6}$  to  $\frac{\pi}{4}$  and from  $\frac{\pi}{4}$  to  $\frac{\pi}{3}$ .

$$Area = \int_{\pi/6}^{\pi/4} \left(\sin x - \frac{1}{2}\right) dx + \int_{\pi/4}^{\pi/3} \left(\cos x - \frac{1}{2}\right) dx$$
$$= -\cos x - \frac{1}{2}x \Big]_{\pi/6}^{\pi/4} + \sin x - \frac{1}{2}x \Big]_{\pi/4}^{\pi/3}$$
$$= -\frac{\sqrt{2}}{2} - \frac{\pi}{8} - \left(-\frac{\sqrt{3}}{2} - \frac{\pi}{12}\right) + \frac{\sqrt{3}}{2} - \frac{\pi}{6} - \left(\frac{\sqrt{2}}{2} - \frac{\pi}{8}\right)$$
$$= \sqrt{3} - \sqrt{2} - \frac{\pi}{12} \quad \text{Cool answer, eh?}$$

<sup>\*</sup>7) Use the meat slicer method to derive the formula for the volume of a pyramid with a square base. The volume formula is  $\frac{1}{3}s^2h$ .

Using similar triangles, you can establish the following proportion:  $\frac{y}{h} = \frac{l}{s}$ . You want to express the side of your representative slice as a function of *y* (and the constants, *s* and *h*), so that's  $l = \frac{ys}{h}$ .

The volume of your representative square slice equals its cross-sectional area times its thickness, *dy*, so now you have

$$Volume_{\rm slice} = \left(\frac{ys}{h}\right)^2 dy$$



Don't forget that when integrating, constants behave just like ordinary numbers.

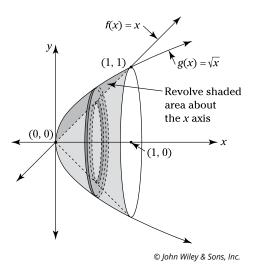
Varning 
$$Volume_{pyramid} = \int_{0}^{h} \left(\frac{ys}{h}\right)^{2} dy = \frac{s^{2}}{h^{2}} \int_{0}^{h} y^{2} dy = \frac{s^{2}}{h^{2}} \cdot \frac{1}{3} y^{3} \bigg]_{0}^{h} = \frac{s^{2}}{h^{2}} \cdot \frac{1}{3} h^{3} = \frac{1}{3} s^{2} h$$

That's the old familiar pyramid volume formula:  $\frac{1}{3}$  base height — the hard way.

8 Use the washer method to find the volume of the solid that results when the area enclosed by f(x) = x and  $g(x) = \sqrt{x}$  is revolved about the x axis. **The volume is**  $\frac{\pi}{6}$ .

#### 1. Sketch the solid, including a representative slice.

See the following figure.



2. Express the volume of your representative slice.

*Volume*<sub>washer</sub> =  $\pi (R^2 - r^2) dx = \pi (\sqrt{x^2} - x^2) dx = \pi (x - x^2) dx$ 

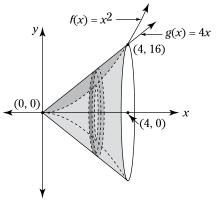
3. Add up the infinite number of infinitely thin washers from 0 to 1 by integrating.

$$Volume_{solid} = \int_{0}^{1} \pi \left( x - x^{2} \right) dx = \pi \left[ \frac{1}{2} x^{2} - \frac{1}{3} x^{3} \right]_{0}^{1} = \pi \left( \frac{1}{2} - \frac{1}{3} \right) = \frac{\pi}{6}$$

Same as Problem 8, but with  $f(x) = x^2$  and g(x) = 4x. The volume is  $\frac{2,048\pi}{15}$  cubic units.

1. Sketch the solid and a representative slice.

See the following figure.



© John Wiley & Sons, Inc.

#### 2. Determine where the functions intersect.

The functions intersect at where f(x) = g(x), so

$$x^{2} = 4x$$
$$x^{2} - 4x = 0$$
$$x(x - 4) = 0$$

Thus, x = 0 and x = 4, and the functions intersect at (0, 0) and (4, 16).

#### 3. Express the volume of a representative washer.

$$Volume_{washer} = \pi \left( R^2 - r^2 \right) dx = \pi \left( \left( 4x \right)^2 - \left( x^2 \right)^2 \right) dx = \pi \left( 16x^2 - x^4 \right) dx$$

#### 4. Add up the washers from 0 to 4 by integrating.

$$Volume_{\text{solid}} = \pi \int_{0}^{4} \left( 16x^{2} - x^{4} \right) dx = \pi \left[ \frac{16}{3}x^{3} - \frac{1}{5}x^{5} \right]_{0}^{4} = \pi \left( \frac{1,024}{3} - \frac{1,024}{5} \right) = \frac{2,048\pi}{15}$$

Use the disk method to derive the formula for the volume of a cone. The formula is Volume =  $\frac{1}{3}\pi r^2 h$ .

#### 1. Find the function that revolves about the x axis to generate the cone.

The function is the line that goes through (0, 0) and (h, r). Its slope is thus  $\frac{r}{h}$ , and its equation is therefore  $f(x) = \frac{r}{h}x$ .

#### 2. Express the volume of a representative disk.

The radius of your representative disk is f(x) and its thickness is dx. Thus, its volume is given by

$$Volume_{disk} = \pi \left( f(x) \right)^2 dx = \pi \left( \frac{r}{h} x \right)^2 dx$$

#### **3.** Add up the disks from x = 0 to x = h by integrating.

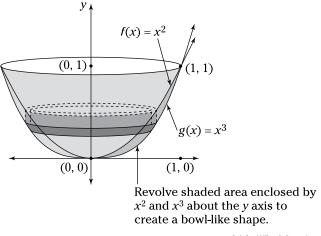
Don't forget that *r* and *h* are constants that behave like numbers.

$$V_{\text{cone}} = \int_{0}^{h} \pi \left(\frac{r}{h}x\right)^{2} dx = \frac{\pi r^{2}}{h^{2}} \int_{0}^{h} x^{2} dx = \frac{\pi r^{2}}{h^{2}} \left[\frac{1}{3}x^{3}\right]_{0}^{h} = \frac{\pi r^{2}}{h^{2}} \cdot \frac{1}{3}h^{3} = \frac{1}{3}\pi r^{2}h$$

<sup>11</sup> Use the cylindrical shells method to find the volume of the solid that results when the area enclosed by  $f(x) = x^2$  and  $g(x) = x^3$  is revolved about the *y* axis. **The volume is**  $\frac{\pi}{10}$ .

#### 1. Sketch your solid.

See the following figure.



© John Wiley & Sons, Inc.

#### 2. Express the volume of your representative shell.

The height of the shell equals *top minus bottom*, or  $x^2 - x^3$ . Its radius is *x*, and its thickness is *dx*. Its volume is thus

 $Volume_{shell} = 2\pi rh \, dx = 2\pi x \left( x^2 - x^3 \right) dx$ 

**3.** Add up the shells from x = 0 to x = 1 (center to right end) by integrating.

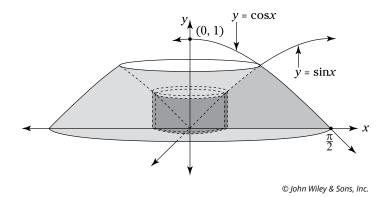
$$Volume_{\text{bowl}} = 2\pi \int_{0}^{1} \left(x^{3} - x^{4}\right) dx = 2\pi \left[\frac{1}{4}x^{4} - \frac{1}{5}x^{5}\right]_{0}^{1} = \frac{\pi}{10}$$

Use the cylindrical shells method to find the volume of the solid that results when the area enclosed by  $\sin x$ ,  $\cos x$ , and the *x* axis is revolved about the *y* axis. **The volume is**  $\pi^2 - \frac{\pi^2 \sqrt{2}}{2}$ .

1. Sketch the dog bowl.

12

See the following figure.



#### 2. Determine where the two functions cross.

You should obtain  $\left(\frac{\pi}{4}, \frac{\sqrt{2}}{2}\right)$ .

#### 3. Express the volume of your representative shell.

I'm sure you noticed that the shells with a radius less than  $\frac{\pi}{4}$  have a height of  $\sin x$ , while the larger shells have a height of  $\cos x$ . So you have to add up two batches of shells:

 $Volume_{smaller shell} = 2\pi rh dx$  $=2\pi x \sin x \, dx$  $Volume_{\text{larger shell}} = 2\pi x \cos x \, dx$ 

#### 4. Add up the two batches of shells.

 $Volume_{\rm dog \ bowl} = 2\pi \int_{0}^{\pi/4} x \sin x \ dx + 2\pi \int_{\pi/4}^{\pi/2} x \cos x \ dx$ 

Both of these integrals are easy to do with the integration-by-parts method with u = xin both cases. I leave it up to you. You should obtain the following:

$$= 2\pi \Big[ -x\cos x + \sin x \Big]_{0}^{\pi/4} + 2\pi \Big[ x\sin x + \cos x \Big]_{\pi/4}^{\pi/4} \\ = 2\pi \Big( -\frac{\pi}{4} \cdot \frac{\sqrt{2}}{2} + \frac{\sqrt{2}}{2} \Big) + 2\pi \Big( \frac{\pi}{2} - \frac{\pi}{4} \cdot \frac{\sqrt{2}}{2} - \frac{\sqrt{2}}{2} \Big) \\ = \pi^{2} - \frac{\pi^{2}\sqrt{2}}{2}$$

13) Find the distance from (2, 1) to (5, 10) with the arc length formula. The distance is  $3\sqrt{10}$ .

#### 1. Find a function for the "arc."

It's really a line, of course — that connects the two points. I'm sure you remember the point-slope formula from your algebra days:

$$y-y_1 = m(x-x_1)$$
  
 $y-1 = 3(x-2)$   
 $y = 3x-5$ 

#### 2. "Find" y'.

I hope you don't have to look very far: y' = 3.

3. Plug into the formula.

Arc Length = 
$$\int_{2}^{5} \sqrt{1+3^2} dx = x\sqrt{10} \int_{2}^{5} = 3\sqrt{10}$$

What's the surface area generated by revolving  $f(x) = \frac{3}{4}x$  from x = 0 to x = 4 about the x axis? **The surface area is** 15 $\pi$ .

- 1. Sketch the function and the surface.
- 2. Plug the function and its derivative into the formula.

$$SA = 2\pi \int_{0}^{4} \frac{3}{4} x \sqrt{1 + \left(\frac{3}{4}\right)^{2}} \, dx = \frac{3\pi}{2} \int_{0}^{4} x \sqrt{\frac{25}{16}} \, dx = \frac{15\pi}{8} \left[\frac{1}{2} x^{2}\right]_{0}^{4} = 15\pi$$

15) **a.** Confirm your answer to Problem 13 with the distance formula.

$$d = \sqrt{\left(x_{2} - x_{1}\right)^{2} + \left(y_{2} - y_{1}\right)^{2}} = \sqrt{\left(5 - 2\right)^{2} + \left(10 - 1\right)^{2}} = 3\sqrt{10}$$

**b.** Confirm your answer to Problem 14 with the formula for the lateral area of a cone,  $LA = \pi r \ell$ , where  $\ell$  is the slant height of the cone.

#### 1. Determine the radius and slant height of the cone.

From your sketch and the function, you can easily determine that the function goes through (4, 3), and that, therefore, the radius is 3 and the slant height is 5 (it's the hypotenuse of a 3-4-5 triangle).

#### 2. Plug into the formula.

Lateral Area =  $\pi r \ell = 15\pi$ 

It checks.

- What's the surface area generated by revolving  $f(x) = \sqrt{x}$  from x = 0 to x = 9 about the x axis? The surface area is  $\frac{\pi}{6}(37\sqrt{37}-1)$ .
  - 1. Plug the function and its derivative into the formula.

$$f(x) = \sqrt{x} \qquad f'(x) = \frac{1}{2\sqrt{x}}$$
  
Surface Area =  $2\pi \int_{0}^{9} \sqrt{x} \sqrt{1 + \left(\frac{1}{2\sqrt{x}}\right)^{2}} dx = 2\pi \int_{0}^{9} \sqrt{x} \sqrt{1 + \frac{1}{4x}} dx = 2\pi \int_{0}^{9} \sqrt{x + \frac{1}{4}} dx$ 

2. Integrate.

$$=2\pi \left[\frac{2}{3}\left(x+\frac{1}{4}\right)^{3/2}\right]_{0}^{9}=\frac{4\pi}{3}\left(\left(\frac{37}{4}\right)^{3/2}-\left(\frac{1}{4}\right)^{3/2}\right)=\frac{\pi}{6}\left(37\sqrt{37}-1\right)$$

**IN THIS CHAPTER** 

- » L'Hôpital's Rule
- » Misbehaving integrals

# Chapter **14** Infinite (Sort of) Integrals

he main topic of this chapter is really amazing when you stop and think about it: calculating the area (or volume) of shapes that are *infinitely* long. The word *infinity* comes up in mathematics so often that perhaps we become jaded about the concept and forget how truly incredible it is. It's about 93 million miles from the earth to the sun. That distance is so great that it's nearly impossible to wrap our minds around it, but it's nothing compared to the distance to Alpha Centauri A (the nearest star), which is 4.24 light-years away — about 268,000 times as far as the distance to the sun. Our Milky Way Galaxy is about 100,000 lightyears across, and it's about 4½ million light-years to our nearest spiral galaxy neighbor, the Andromeda Galaxy. Go out about 10,000 times that far and you reach the "edge" of the observable universe at about 46 or 47 billion light-years away. That's definitely quite a ways out there, but it's *nothing* compared to infinity.

The shapes you deal with in this chapter are not just bigger than the entire universe; they're so big that they make the universe seem like a speck of dust by comparison. And, yet, using the powerful tools of calculus (including L'Hôpital's Rule), we're able to compute the area of these gargantuan shapes. And some of them turn out to have nice, manageable areas like, say, 10 square inches! It's time to get started.

# **Getting Your Hopes Up with L'Hôpital's Rule**

This powerful little rule enables you to easily compute limits that are either difficult or impossible without it.



**L'Hôpital's Rule:** When plugging the arrow-number into a limit expression gives you 0/0 or  $\pm \infty/\pm \infty$ , you replace the numerator and denominator with their respective derivatives and do the limit problem again — repeating this process if necessary — until you arrive at a limit you can solve.

If you're wondering why this limit rule is in the middle of this chapter about integration, it's because you need L'Hôpital's Rule for the next section and the next chapter.



- **Q.** What's  $\lim_{x\to\infty} \frac{x}{\log x}$ ?
- **A.** The limit is  $\infty$ .
  - 1. Plug  $\infty$  into x:

You get  $\frac{\infty}{\infty}$ . Not an answer, but just what you want for L'Hôpital's Rule.

2. Replace the numerator and denominator of the limit fraction with their respective derivatives.

$$=\lim_{x\to\infty}\frac{1}{\frac{1}{x\ln 10}}=\lim_{x\to\infty}(x\ln 10)$$

3. Now you can plug in.

 $= \infty \cdot \ln 10 = \infty$ 



If substituting the arrow-number into x gives you  $\pm \infty \cdot 0$ ,  $\infty - \infty$ ,  $1^{\pm \infty}$ ,  $0^0$ , or  $\pm \infty^0$  — the so-called *unacceptable* forms — instead of one of the *acceptable* forms,  $\frac{0}{0}$  or  $\frac{\pm \infty}{\pm \infty}$ , you have to manipulate the limit problem to convert it into one of the acceptable forms.

- **Q.** What's  $\lim_{x\to\infty} (x^2 e^{-x})$ ?
- **A.** The limit is 0.
  - 1. Plug  $\infty$  into x.

You get  $\infty \cdot 0$ , one of the unacceptable forms.

2. Rewrite  $e^{-x}$  as  $\frac{1}{e^x}$  to produce  $\lim_{x\to\infty}\frac{x^2}{e^x}$ .


Plugging in  $\infty$  now gives you one of the acceptable forms,  $\frac{\infty}{\infty}$ .

3. Replace numerator and denominator with their derivatives.

$$=\lim_{x\to\infty}\frac{2x}{e^x}$$

4. Plugging in gives you  $\frac{\infty}{\infty}$  again, so you use L'Hôpital's Rule a second time.

$$\lim_{x\to\infty}\frac{2}{e^x}=\frac{2}{e^\infty}=\frac{2}{\infty}=0$$



## **Disciplining Those Improper Integrals**

In this section, you bring some discipline to integrals that misbehave by going up, down, left, or right to infinity. You handle infinity, as usual, with limits. The first example's an integral that goes up to infinity.



Evaluate 
$$\int_{-1}^{2} \frac{1}{x^2} dx$$

- The area is infinite.
  - 1. Check whether the function is defined everywhere between and at the limits of integration.

You note that when x = 0, the function shoots up to infinity. So you've got an improper integral. In a minute, you'll see what happens if you fail to note this.

2. Break the integral in two at the critical x value.

$$\int_{-1}^{2} \frac{1}{x^{2}} dx = \int_{-1}^{0} \frac{1}{x^{2}} dx + \int_{0}^{2} \frac{1}{x^{2}} dx$$

3. Replace the critical *x* value with constants and turn each integral into a one-sided limit.

$$= \lim_{a \to 0^-} \int_{-1}^{a} \frac{1}{x^2} dx + \lim_{b \to 0^+} \int_{b}^{2} \frac{1}{x^2} dx$$

4. Integrate.

$$= \lim_{a \to 0^-} \left[ -\frac{1}{x} \right]_{-1}^a + \lim_{b \to 0^+} \left[ -\frac{1}{x} \right]_b^2$$
$$= \lim_{a \to 0^-} \left( -\frac{1}{a} - \left( -\frac{1}{-1} \right) \right) + \lim_{b \to 0^+} \left( -\frac{1}{2} - \left( -\frac{1}{b} \right) \right)$$
$$= \infty + \infty = \infty$$

Therefore, this limit does not exist (DNE).



If you split up an integral in two, and one piece equals  $\infty$  and the other equals  $-\infty$ , you *cannot* add the two to obtain an answer of zero. When this happens, the limit DNE. Now, watch what happens if you fail to notice that this function is undefined at x = 0.

$$\int_{-1}^{2} \frac{1}{x^{2}} dx = -\frac{1}{x} \int_{-1}^{2} = -\frac{1}{2} - \left(-\frac{1}{-1}\right) = -\frac{3}{2}$$

Wrong! (And absurd, because the function is positive everywhere from x = -1 to x = 2.)

The next example integral goes to infinity to the right.


- **Q.** Evaluate  $\int_{1}^{\infty} \frac{1}{x^2} dx$ .
- **A.** The area is 1.
  - 1. Replace ∞ with c, and turn the integral into a limit.

$$\lim_{c\to\infty}\int_{1}^{c}\frac{1}{x^{2}}\,dx$$

2. Integrate.

$$=\lim_{c\to\infty}\left[-\frac{1}{x}\right]_1^c = \lim_{c\to\infty}\left(-\frac{1}{c}-(-1)\right) = -\frac{1}{\infty}+1 = 1$$

Amazing! This infinitely long, curving sliver of area has an area of the beautifully simple amount of 1 square unit.





\*11  $\int_{1}^{\infty} \frac{1}{x} \sqrt{\arctan x} \, dx = ?$  *Hint:* Use Problem 10.



## Solutions to Infinite (Sort of) Integrals

1 
$$\lim_{x \to 0^{+}} \frac{\cos x}{x - \frac{\pi}{2}} = -1$$
1. Plug in:  $\frac{0}{0}$  — onward!
2. Replace numerator and denominator with their derivatives:  $= \lim_{x \to 0^{+}} \frac{-\sin x}{1}$ .
3. Plug in again:  $= \frac{-\sin \frac{\pi}{2}}{1} = -1$ .
2 
$$\lim_{x \to 0} \frac{1 - \cos x}{x^2} = \frac{1}{2}$$
1. Plug in:  $\frac{0}{0}$ ; no worries.
2. Replace with derivatives:  $= \lim_{x \to 0} \frac{\sin x}{2x}$ .
3. Plug in:  $\frac{0}{0}$  again, so repeat.
4. Replace with derivatives again:  $= \lim_{x \to 0} \frac{\cos x}{2}$ .
5. Finish:  $= \frac{1}{2}$ .
3 
$$\lim_{x \to 0^{+}} ((\tan x - 1) \sec 6x) = \frac{1}{3}$$
1. Plugging in gives you  $0 \cdot \infty$ , so on to Step 2.
2. Rewrite:  $= \lim_{x \to 0^{+}} \frac{\tan x - 1}{\cos 6x} = \frac{0}{0}$ . Copasetic.
3. Replace with derivatives:  $= \lim_{x \to 0^{+}} \frac{\sec^2 x}{-6\sin 6x}$ .
4. Plug in to finish:  $= \frac{\sec^2 \frac{\pi}{4}}{-6\sin \frac{3\pi}{2}} = \frac{2}{6} = \frac{1}{3}$ .
4. Plugging in gives you  $\infty - \infty$ , so you have to tweak it.
5. Rewrite by adding the fractions:  $= \lim_{x \to 0^{+}} \frac{\cos x - 1 + x}{x(\cos x - 1)}$ .
5. Replace with derivatives:  $= \lim_{x \to 0^{+}} \frac{\cos x - 1 + x}{x(\cos x - 1)}$ .
5. Replace with derivatives:  $= \lim_{x \to 0^{+}} \frac{\cos x - 1 + x}{x(\cos x - 1)}$ .
5. Plug in to finish:  $= \frac{1}{-0^{+}} = -\infty$ .

This 0 is "negative" because the denominator in Step 3 is negative when x is approaching zero from the right. By the way, don't use "-0" in class — your teacher will call a technical on you.

#### 5) $\lim_{x\to 0^+} (\csc x - \log x) = \infty$

This limit equals  $\infty - (-\infty)$ , which equals  $\infty + \infty = \infty$ . You're done! L'Hôpital's Rule isn't needed. You gotta be on your toes.

$$(*6) \lim_{x\to 0} (1+x)^{1/x} = e$$

- 1. This is a 1  $^\circ$  case time for a new technique.
- 2. Set your limit equal to y and take the natural log of both sides.

$$y = \lim_{x \to 0} (1+x)^{1/x}$$
$$\ln y = \ln \left( \lim_{x \to 0} (1+x)^{1/x} \right)^{1/x}$$

3. I give you permission to pull the limit to the outside.

$$\ln y = \lim_{x \to 0} \left( \ln \left( 1 + x \right)^{1/x} \right)$$

4. Use the log of a power rule.

$$\ln y = \lim_{x \to 0} \left( \frac{1}{x} \ln \left( 1 + x \right) \right)$$

5. Plugging in gives you a  $\infty \cdot 0$  case, so rewrite.

$$\ln y = \lim_{x \to 0} \frac{\ln(1+x)}{x}$$

- 6. Now you've got a  $\frac{0}{0}$  case I'm down with it.
- 7. Replace with derivatives.

$$\ln y = \lim_{x \to 0} \frac{\frac{1}{1+x}}{1} = 1$$

8. Your original limit equals *y*, so you have to solve for *y*.

$$\ln y = 1$$
$$y = e$$

$$(7) \int_{-32}^{1} \frac{dx}{\sqrt[5]{x}} = -18.75$$

1. The integrand is undefined at x = 0, so break in two.

$$\int_{32}^{1} \frac{dx}{\sqrt[5]{x}} = \int_{-32}^{0} \frac{dx}{\sqrt[5]{x}} + \int_{0}^{1} \frac{dx}{\sqrt[5]{x}}$$

2. Turn into one-sided limits.

$$= \lim_{a \to 0^{-}} \int_{-32}^{a} \frac{dx}{\sqrt[5]{x}} + \lim_{b \to 0^{+}} \int_{b}^{1} \frac{dx}{\sqrt[5]{x}}$$

3. Integrate.

$$= \lim_{a \to 0^{-}} \left[ \frac{5}{4} x^{4/5} \right]_{-32}^{a} + \lim_{b \to 0^{+}} \left[ \frac{5}{4} x^{4/5} \right]_{b}^{1} = 0 - \frac{5}{4} \cdot 16 + \frac{5}{4} - 0 = -18.75.$$

#### $^{\mathsf{B}}) \int x \ln x \, dx = 18 \ln 6 - 9$

1. The integral is improper because it's undefined at x = 0, so turn it into a limit.

$$=\lim_{c\to 0^+}\int_c^6 x\ln x\,dx$$

#### 2. Integrate by parts.

*Hint:* ln *x* is L from LIATE. You should obtain:

$$= \lim_{c \to 0^{+}} \left[ \frac{1}{2} \cdot x^{2} \ln x - \frac{1}{4} x^{2} \right]_{c}^{6}$$
  
= 
$$\lim_{c \to 0^{+}} \left( \frac{1}{2} \cdot 36 \ln 6 - 9 - \frac{1}{2} c^{2} \ln c + \frac{1}{4} c^{2} \right)$$
  
= 
$$18 \ln 6 - 9 - \frac{1}{2} \lim_{c \to 0^{+}} \left( c^{2} \ln c \right)$$

#### 3. Time to practice L'Hôpital's Rule.

This is a  $0 \cdot (-\infty)$  limit, so turn it into a  $\frac{-\infty}{\infty}$  one:

$$= 18\ln 6 - 9 - \frac{1}{2}\lim_{c \to 0^+} \frac{\ln c}{\frac{1}{c^2}}$$

4. Replace numerator and denominator with derivatives and finish.

$$= 18\ln 6 - 9 - \frac{1}{2}\lim_{c \to 0^+} \frac{\frac{1}{c}}{-\frac{2}{c^3}} = 18\ln 6 - 9 - \frac{1}{2}\lim_{c \to 0^+} \left(-\frac{c^2}{2}\right) = 18\ln 6 - 9$$

$$9 \int_{1}^{\infty} \frac{dx}{x\sqrt{x^2 - 1}} = \frac{\pi}{2}$$

This is a doubly improper integral because it goes up to infinity *and* right to infinity. You have to split it up and tackle each infinite integral separately.

1. It doesn't matter where you split it up; how about splitting it in two, a nice, easy-to-dealwith number.

$$= \int_{1}^{2} \frac{dx}{x\sqrt{x^{2}-1}} + \int_{2}^{\infty} \frac{dx}{x\sqrt{x^{2}-1}}$$

2. Turn each integral into a limit.

$$= \lim_{a \to 1^+} \int_{a}^{2} \frac{dx}{x\sqrt{x^2 - 1}} + \lim_{b \to \infty} \int_{2}^{b} \frac{dx}{x\sqrt{x^2 - 1}}$$

3. Integrate.

$$= \lim_{a \to 1^+} \left[ \arccos x \right]_a^2 + \lim_{b \to \infty} \left[ \arccos x \right]_2^b$$
  
= 
$$\lim_{a \to 1^+} \left( \operatorname{arcsec} 2 - \operatorname{arcsec} a \right) + \lim_{b \to \infty} \left( \operatorname{arcsec} b - \operatorname{arcsec} 2 \right)$$
  
= 
$$\operatorname{arcsec} 2 - 0 + \frac{\pi}{2} - \operatorname{arcsec} 2$$
  
= 
$$\frac{\pi}{2}$$

(10)  $\int_{1}^{\infty} \frac{1}{x} dx = \infty$ 1. Turn into a limit:  $= \lim_{c \to \infty} \int_{1}^{c} \frac{1}{x} dx$ .

2. Integrate and finish:  $= \lim_{c \to \infty} \left[ \ln x \right]_{l}^{c} = \lim_{c \to \infty} \left( \ln c - \ln l \right) = \infty$ .

 $(*11) \int \frac{1}{x} \sqrt{\arctan x} \, dx = \infty$ 

No work is required for this one, "just" logic. You know from Problem 10 that  $\int_{1}^{\infty} \frac{1}{x} dx = \infty$ . Now, compare  $\int_{1}^{\infty} \frac{1}{x} \sqrt{\arctan x} dx$  to  $\int_{1}^{\infty} \frac{1}{x} dx$ . But first note that because  $\int_{1}^{\infty} \frac{1}{x} dx$  equals infinity, so will  $\int_{10}^{\infty} \frac{1}{x} dx$ ,  $\int_{100}^{\infty} \frac{1}{x} dx$ , or  $\int_{1,000,000}^{\infty} \frac{1}{x} dx$ , because the area under  $\frac{1}{x}$  from 1 to any other number must be finite.

From  $\sqrt{3}$  to  $\infty$ ,  $\arctan x > 1$ ; therefore,  $\sqrt{\arctan x} > 1$ , and thus  $\frac{1}{x}\sqrt{\arctan x} > \frac{1}{x}$ . Finally, because  $\int_{\sqrt{3}}^{\infty} \frac{1}{x} dx = \infty$  and because between  $\sqrt{3}$  and  $\infty$ ,  $\frac{1}{x}\sqrt{\arctan x}$  is always greater than  $\frac{1}{x}$ ,

 $\int_{\sqrt{3}}^{\infty} \frac{1}{x} \sqrt{\arctan x} \, dx \text{ must also equal } \infty. \text{ Finally, because } \int_{\sqrt{3}}^{\infty} \frac{1}{x} \sqrt{\arctan x} \, dx \text{ equals } \infty,$ 

 $\int_{1}^{\infty} \frac{1}{x} \sqrt{\arctan x} \, dx \text{ must as well.}$ 

Aren't you glad no work was required for this problem?

 $\binom{*}{12} \int \frac{1}{r} dx$  is undefined.

Quadrupely improper!

1. Split into four parts.

$$\int_{-\infty}^{\infty} \frac{1}{x} \, dx = \int_{-\infty}^{-1} \frac{1}{x} \, dx + \int_{-1}^{0} \frac{1}{x} \, dx + \int_{0}^{1} \frac{1}{x} \, dx + \int_{0}^{\infty} \frac{1}{x} \, dx + \int_{0}^{\infty} \frac{1}{x} \, dx$$

2. Turn into limits.

$$= \lim_{a \to \infty} \int_{a}^{-1} \frac{1}{x} dx + \lim_{b \to 0^{-}} \int_{-1}^{b} \frac{1}{x} dx + \lim_{c \to 0^{+}} \int_{c}^{1} \frac{1}{x} dx + \lim_{d \to \infty} \int_{1}^{d} \frac{1}{x} dx$$

3. Integrate.

$$= \lim_{a \to \infty} \left[ \ln |x| \right]_{a}^{-1} + \lim_{b \to 0^{-}} \left[ \ln |x| \right]_{-1}^{b} + \lim_{c \to 0^{+}} \left[ \ln |x| \right]_{c}^{1} + \lim_{d \to \infty} \left[ \ln |x| \right]_{1}^{d}$$
$$= \lim_{a \to \infty} \left( \ln 1 - \ln |a| \right) + \lim_{b \to 0^{-}} \left( \ln |b| - \ln 1 \right) + \lim_{c \to 0^{+}} \left( \ln 1 - \ln |c| \right) + \lim_{d \to \infty} \left( \ln |d| - \ln 1 \right)$$

4. Finish:  $= -\infty + (-\infty) + \infty + \infty$ .

Therefore, the limit doesn't exist, and the definite integral is thus undefined.



If you look at the graph of  $y = \frac{1}{x}$ , its perfect symmetry may make you think that  $\int_{-\infty}^{\infty} \frac{1}{x} dx$  would equal zero. But — strange as it seems — it doesn't work that way. And, to repeat the warning from earlier in this chapter, you can't simplify Step 4 to  $-\infty + \infty$  and sum that up to zero.

- » Twilight zone stuff
- » Serious series
- » Tests, tests, and more tests

# Chapter 15 **Infinite Series: Welcome** to the Outer Limits

ike Chapter 14, this chapter deals with the infinite. In Chapter 15, you investigate lists of numbers that never end. And, quite remarkably, you discover that some of these infinitely long lists of numbers (that wouldn't even fit in the entire universe if written out completely) can actually be added up — summing to a nice, ordinary finite number! These lists of numbers that can be added up are called convergent series. The lists of numbers you can't total up are called *divergent* series. Your task in this chapter is to decide which are which.

## The Nifty nth Term Test

One of the easiest tests you can use to help you decide whether a series converges or diverges is the nth term test. This test sort of looks at what's happening way out toward the "end" of an infinite list of numbers. (Of course, there isn't actually an end of an infinite list.) You might say that the *n*th term test looks at what's happening to the numbers in the list the farther and farther you go out along the list. Before defining the test formally, I go over a couple terms.



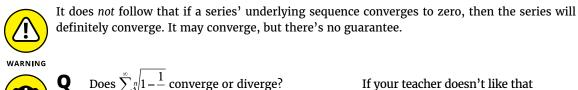
A sequence is a finite or infinite list of numbers (this chapter deals only with infinite sequences). When you add up the terms of a sequence, the sequence becomes a series. For example,

REMEMBER

1, 2, 4, 8, 16, 32, 64,... is a sequence, and  $1 + 2 + 4 + 8 + 16 + 32 + 64 + \dots$  is the related series.



**The** *n***th term test:** If  $\lim a_n \neq 0$ , then  $\sum a_n$  diverges. In English, this says that if a series' underlying sequence does not converge to zero, then the series must diverge.



EXAMPLE

Does  $\sum_{n=1}^{\infty} \sqrt[n]{1-\frac{1}{n}}$  converge or diverge?

#### It diverges.

You can answer this question with common sense if your calc teacher allows such a thing. As n gets larger and larger,  $1 - \frac{1}{n}$  increases and gets closer and closer to one. And when you take any root of a number like 0.9, the root is larger than the original number — and the higher the root index, the larger the answer is. So  $\sqrt[n]{1-\frac{1}{n}}$  has to get larger as *n* increases, and thus  $\lim_{n\to\infty} \sqrt[n]{1-\frac{1}{n}}$  cannot possibly equal zero. The series, therefore, diverges by the *n*th term test.

If your teacher doesn't like that approach, you can do the following:

Plugging  $\infty$  into the limit produces

 $\left(1-\frac{1}{\infty}\right)^{l/\infty}$ , which is  $1^0$ , and that equals 1 — you're done. (Note that 1<sup>°</sup> is *not* one of the forms that gives you a L'Hôpital's Rule problem see Chapter 14.) Because  $\lim_{n \to \infty} \sqrt[n]{1-\frac{1}{n}}$  equals 1,  $\sum_{n=1}^{\infty} \sqrt[n]{1-\frac{1}{n}}$  diverges by the nth term test. (If your teacher is a real stickler for rigor, he or she might not like this approach either because, technically, you're not supposed to plug  $\infty$  into *n* even though it works just fine. Oh, well...)



1 Does  $\sum_{n=1}^{\infty} \frac{2n^2 - 9n - 8}{5n^2 + 20n + 12}$  converge or diverge?



## **Testing Three Basic Series**

In this section, you figure out whether geometric series, p-series, and telescoping series are convergent or divergent.



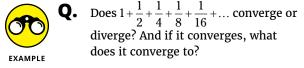
**Solution** Second transformation |r| < 1, the geometric series  $\sum_{n=0}^{\infty} ar^n$  converges to  $\frac{a}{1-r}$ .

If  $|r| \ge 1$ , the series diverges. Have you heard the riddle about walking halfway to the wall, then halfway again, then half the remaining distance, and so on? The lengths of those steps make up a geometric series.

- **≫** *p*-series: The *p*-series  $\sum \frac{1}{n^p}$  converges if p > 1 and diverges if  $p \le 1$ .
- ≫ **Telescoping series:** The telescoping series, written as  $(h_1 - h_2) + (h_2 - h_3) + (h_3 - h_4) + ... + (h_n - h_{n+1})$ , converges if  $h_{n+1}$  converges. In that case, the series converges to  $h_1 - \lim_{n \to \infty} h_{n+1}$ . If  $h_{n+1}$  diverges, so does the series. This series is very rare, so I don't make you practice any problems.



When analyzing the series in this section and the rest of the chapter, remember that multiplying a series by a constant never affects whether it converges or diverges. For example, if  $\sum_{n=1}^{\infty} u_n$  converges, then so will  $1,000 \cdot \sum_{n=1}^{\infty} u_n$ . Disregarding any number of initial terms also has no effect on convergence or divergence: If  $\sum_{n=1}^{\infty} u_n$  diverges, so will  $\sum_{n=982}^{\infty} u_n$ .



diverge? And if it converges, what does it converge to? **A.** Each term is the preceding one multiplied by  $\frac{1}{2}$ . This is, therefore, a geo-

metric series with  $r = \frac{1}{2}$ . The first term, *a*, equals one, so the series converges to  $\frac{a}{1-r} = \frac{1}{1-\frac{1}{2}} = 2$ . **Q.** Does  $\sum \frac{1}{\sqrt{n}}$  converge or diverge? **A.**  $\sum \frac{1}{\sqrt{n}}$  is the *p*-series  $\sum \frac{1}{n^{1/2}}$  where  $p = \frac{1}{2}$ . Because p < 1, the series diverges.

3	Does 0.008 – 0.006 + 0.0045 – 0.003375 + 0.00253125 – converge or diverge? If it converges, what's the infinite sum?	4 Does $\sum_{n=1}^{\infty} \frac{1}{n}$ converge or diverge?
5	Does $1 + \frac{\sqrt[4]{2}}{2} + \frac{\sqrt[4]{3}}{3} + \frac{\sqrt[4]{4}}{4} + \dots + \frac{\sqrt[4]{n}}{n}$ converge or diverge?	Does <sup>1</sup> / <sub>2</sub> + <sup>1</sup> / <sub>4</sub> + <sup>1</sup> / <sub>8</sub> + <sup>1</sup> / <sub>12</sub> + <sup>1</sup> / <sub>16</sub> + <sup>1</sup> / <sub>20</sub> + converge or diverge?

## Apples and Oranges . . . and Guavas: Three Comparison Tests

With the three comparison tests, you compare the series in question to a benchmark series. If the benchmark converges, so does the given series; if the benchmark diverges, the given series does as well.



**>>** The direct comparison test: Given that  $0 \le a_n \le b_n$  for all *n*, if  $\sum b_n$  converges, so does  $\sum a_n$ , and if  $\sum a_n$  diverges, so does  $\sum b_n$ .

This could be called the *well, duh* test. All it says is that a series with terms equal to or greater than the terms of a divergent series must also diverge, and that a series with terms equal to or less than the terms of a convergent series must also converge.

- **>>** The limit comparison test: For two series  $\sum a_n$  and  $\sum b_n$ , if  $a_n > 0$ ,  $b_n > 0$ , and  $\lim_{n \to \infty} \frac{a_n}{b_n} = L$ , where *L* is finite and positive, then either both series converge or both diverge.
- **>>** The integral comparison test: If f(x) is positive, continuous, and decreasing for all  $x \ge 1$ and if  $a_n = f(n)$ , then  $\sum_{n=1}^{\infty} a_n$  and  $\int_{1}^{\infty} f(x) dx$  either both converge or both diverge. Note that for some strange reason, other books don't refer to this as a comparison test, despite the fact that the logic of the three tests in this section is the same.

Use one or more of the three comparison tests to determine the convergence or divergence of the series in the practice problems. Note that you can often solve these problems in more than one way.



**Q.** Does  $\sum_{n=2}^{\infty} \frac{1}{\ln n}$  converge or diverge?

#### A. It diverges.

Note that the *n*th term test is no help because  $\lim_{n\to\infty} \frac{1}{\ln n} = 0$ . You know from the *p*-series rule that  $\sum_{n=1}^{\infty} \frac{1}{n}$  diverges.  $\sum_{n=2}^{\infty} \frac{1}{n}$ , of course, also diverges. The direct comparison test now tells you that  $\sum_{n=2}^{\infty} \frac{1}{\ln n}$  must diverge as well because each term of  $\sum_{n=2}^{\infty} \frac{1}{\ln n}$  is greater than the corresponding term of  $\sum_{n=2}^{\infty} \frac{1}{n}$ .



**Q.** Does  $\sum_{n=2}^{\infty} \frac{1}{n^2 - n}$  converge or diverge?

EXAMPLE **A.** It converges.

1. Try the *n*th term test.

No good:  $\lim_{n\to\infty} \frac{1}{n^2 - n} = 0$ 2. Try the direct comparison test.

 $\sum_{n=2}^{\infty} \frac{1}{n^2 - n} \text{ resembles } \sum_{n=2}^{\infty} \frac{1}{n^2},$ which you know converges by the *p*-series rule. But the direct comparison test is no help because each term of  $\sum_{n=2}^{\infty} \frac{1}{n^2 - n}$ 

is greater than your known convergent series.

3. Try the limit comparison test with  $\sum_{n=2}^{\infty} \frac{1}{n^2}$ . Piece o' cake.

> It's best to put your known benchmark series in the denominator.

$$\lim_{n \to \infty} \frac{\frac{1}{n^2 - n}}{\frac{1}{n^2}}$$
$$= \lim_{n \to \infty} \frac{n^2}{n^2 - n}$$
$$= 1 \text{ (by the horizontal asymptote rule)}$$

Because the limit is finite and positive and because  $\sum_{n=2}^{\infty} \frac{1}{n^2}$ converges,  $\sum_{n=2}^{\infty} \frac{1}{n^2 - n}$  also converges.

**Q.** Does  $\sum_{n=2}^{\infty} \frac{1}{n\sqrt{\ln n}}$  converge or diverge?

#### **A.** It diverges.

Tip: If you can see that you'll be able to integrate the series expression, you're home free. So always ask yourself whether you can use the integral comparison test.

1. Ask yourself whether you know how to integrate this expression.

Sure. It's an easy *u*-substitution.

2. Do the integration.

$$\int_{2}^{\infty} \frac{1}{x\sqrt{\ln x}} \, dx = \lim_{c \to \infty} \int_{2}^{c} \frac{1}{x\sqrt{\ln x}} \, dx$$

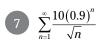
$$u = \ln x$$
 when  $x = 2$ ,  $u = \ln 2$   
 $du = \frac{1}{x} dx$  when  $x = c$ ,  $u = \ln c$ 

$$= \lim_{c \to \infty} \int_{\ln 2}^{\ln c} u^{-1/2} du$$
$$= \lim_{c \to \infty} \left[ 2u^{1/2} \right]_{\ln 2}^{\ln c}$$
$$= \lim_{c \to \infty} \left( 2\sqrt{\ln c} - 2\sqrt{\ln 2} \right)$$
$$= \infty$$

Because this improper integral diverges, so does the companion series.

For problems 7 through 14, determine whether the series converges or diverges.








9  $\frac{1}{1,001} + \frac{1}{2,001} + \frac{1}{3,001} + \frac{1}{4,001} + \dots$ 





## **Ratiocinating the Two "R" Tests**

Here you practice the ratio test and the root test. With both tests, a result less than 1 means that the series in question converges; a result greater than 1 means that the series diverges; and a result of 1 tells you nothing.

- **>>** The ratio test: Given a series  $\sum u_n$ , consider the limit of the ratio of a term to the previous term,  $\lim_{n \to \infty} \frac{u_{n+1}}{u_n}$ . If this limit is less than 1, the series converges. If it's greater than 1 (this includes  $\infty$ ), the series diverges. And if it equals 1, the ratio test tells you nothing.
- **>>** The root test: Note its similarity to the ratio test. Given a series  $\sum u_n$ , consider the limit of the *n*th root of the *n*th term,  $\lim_{n \to \infty} \sqrt[n]{u_n}$ . If this limit is less than 1, the series converges. If it's greater than one (including  $\infty$ ), the series diverges. And if it equals 1, the root test says nothing.



The ratio test is a good test to try if the series involves factorials like n! or where n is in the power, like  $2^n$ . The root test also works well when the series contains nth powers. If you're not sure which test to try first, start with the ratio test — it's often the easier one to use.



**Q.** Does  $\sum_{n=1}^{\infty} \frac{n}{2^n}$  converge or diverge?

EXAMPLE **A.** Try the ratio test.

$$\lim_{n \to \infty} \frac{\frac{n+1}{2^{(n+1)}}}{\frac{n}{2^n}} = \lim_{n \to \infty} \frac{2^n (n+1)}{2^{n+1} (n)} = \lim_{n \to \infty} \frac{n+1}{2n} = \frac{1}{2}$$

Because this is less than 1, the series converges.

**Q.** Does  $\sum_{n=1}^{\infty} \frac{5^{3n+4}}{n^{3n}}$  converge or diverge?

**A.** Consider the limit of the *n*th root of the *n*th term:

$$\lim_{n \to \infty} \sqrt[n]{\frac{5^{3n+4}}{n^{3n}}} = \lim_{n \to \infty} \left(\frac{5^{3n+4}}{n^{3n}}\right)^{1/n} = \lim_{n \to \infty} \frac{5^{3+4/n}}{n^3} = 0$$

Because this limit is less than 1, the series converges.

For problems 15 through 20, determine whether the series converges or diverges.



15 
$$\sum_{n=1}^{\infty} \frac{1}{\left(\ln(n+2)\right)^n}$$









## He Loves Me, He Loves Me Not: Alternating Series

Alternating series look just like any other series except that they contain an extra  $(-1)^n$  or  $(-1)^{n+1}$ . This extra term causes the terms of the series to alternate between positive and negative.



An alternating series converges if two conditions are met:

#### REMEMBER 1. Its nth term converges to zero.

#### 2. Its terms are non-increasing.

In other words, each term is either smaller than or the same as its predecessor (ignoring the minus sign).

For the problems in this section, determine whether the series converges or diverges. If it converges, determine whether the convergence is absolute or conditional.



If you take a convergent alternating series and make all the terms positive and it still converges, then the alternating series is said to converge *absolutely*. If, on the other hand, the series of positive terms diverges, then the alternating series converges *conditionally*.





## EXAMPLE **A.** The series is conditionally convergent.

If you make this a series of positive terms, it becomes a *p*-series with

 $p = \frac{1}{2}$ , which you know diverges. Thus,

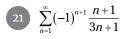
the above alternating series is not absolutely convergent. It is, however, conditionally convergent because it obviously satisfies the two conditions of the alternating series test: 1. The *n*th term converges to zero.

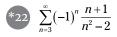


#### 2. The terms are non-increasing.

The series is thus conditionally convergent.

For problems 21 and 22, determine whether the series converges or diverges. If the series converges, determine whether the convergence is absolute or conditional.





## Solutions to Infinite Series

 $1 \sum_{n=1}^{\infty} \frac{2n^2 - 9n - 8}{5n^2 + 20n + 12}$  diverges. You know (vaguely remember?) from Chapter 4 on limits that

 $\lim_{n \to \infty} \frac{2n^2 - 9n - 8}{5n^2 + 20n + 12} = \frac{2}{5}$  by the horizontal asymptote rule. Because this limit doesn't converge to

zero, neither does the underlying sequence of the series. And, therefore, the *n*th term test tells you that the series must diverge.

<sup>2</sup>  $\sum_{n=1}^{\infty} \frac{1}{n}$  converges to zero... NOT. It should be obvious that  $\lim_{n \to \infty} \frac{1}{n} = 0$ . If you conclude that the series,  $\sum_{n=1}^{\infty} \frac{1}{n}$ , must therefore converge by the *n*th term test, I've got some good news and some bad news for you. The bad news is that you're wrong - you have to use the *p*-series test to find out whether this converges or not (check out the solution to Problem 5). The good news is that you made this mistake here instead of on a test.



Don't forget that the *n*th term test is no help in determining the convergence or divergence of a series when the underlying sequence converges to zero.

 $0.008 - 0.006 + 0.0045 - 0.003375 + 0.00253125 - \dots$  converges to  $\frac{4}{875}$ .

1. Determine the ratio of the second term to the first term.

 $\frac{-0.006}{0.008} = -\frac{3}{4}$ 

2. Check to see whether all the other ratios of the other pairs of consecutive terms equal  $-\frac{3}{4}$ .

 $\frac{0.0045}{-0.006} = -\frac{3}{4}? \text{ check.} \qquad \frac{-0.003375}{0.0045} = -\frac{3}{4}? \text{ check.} \qquad \frac{0.00253125}{-0.003375} = -\frac{3}{4}? \text{ check.}$ 

Voila! A geometric series with  $r = -\frac{3}{4}$ .

3. Apply the geometric series rule.

Because -1 < |r| < 1, the series converges to

$$\frac{a}{1-r} = \frac{0.008}{1-\left(-\frac{3}{4}\right)} = \frac{4}{875}$$



"r" is for ratio, but you may prefer, as I do, to think of r (in this problem) as a multiplier because it's the number you multiply each term by to obtain the next.

 $\left(4\right)\sum_{n=1}^{\infty}\frac{1}{n}$  diverges.

 $\sum \frac{1}{n}$ , called the *harmonic series*  $\left(1 + \frac{1}{2} + \frac{1}{3} + \frac{1}{4} + \frac{1}{5} + \dots + \frac{1}{n}\right)$ , is probably the most important

*p*-series. Because p = 1, the *p*-series rule tells you that the harmonic series diverges.

$$(5) 1 + \frac{\sqrt[4]{2}}{2} + \frac{\sqrt[4]{3}}{3} + \frac{\sqrt[4]{4}}{4} + \dots + \frac{\sqrt[4]{n}}{n} \text{ diverges.}$$

This may not look like a *p*-series, but you can't always judge a book by its cover.

#### 1. Rewrite the terms with exponents instead of roots.

$$1 + \frac{2^{1/4}}{2} + \frac{3^{1/4}}{3} + \frac{4^{1/4}}{4} + \dots + \frac{n^{1/4}}{n}$$

## 2. Use ordinary laws of exponents to move each numerator to the denominator, and then simplify.

$$1 + \frac{1}{2^{3/4}} + \frac{1}{3^{3/4}} + \frac{1}{3^{3/4}} + \dots + \frac{1}{n^{3/4}}$$

#### 3. Apply the *p*-series rule.

You've got a *p*-series with  $p = \frac{3}{4}$ , so this series diverges.

\*6  $\frac{1}{2} + \frac{1}{4} + \frac{1}{8} + \frac{1}{12} + \frac{1}{16} + \frac{1}{20} + \dots$  diverges.

This looks like it might be a geometric series, so. . . .

#### 1. Find the first ratio.

$$\frac{\frac{1}{4}}{\frac{1}{2}} = \frac{1}{2}$$

#### 2. Test the other pairs.

$$\frac{\frac{1}{8}}{\frac{1}{4}} = \frac{1}{2}$$
? check.  $\frac{\frac{1}{12}}{\frac{1}{8}} = \frac{1}{2}$ ? No.

Thus, this is *not* a geometric series, and therefore the geometric series rule does not apply. And you can't actually finish this problem with the ideas presented in this section — sorry about that. But can you guess whether this series converges or not (assuming the pattern 4, 8, 12, 16, 20 continues)? To finish the problem, you need to use the limit comparison test covered in the "Apples and Oranges . . . and Guavas" section. You can prove that this series diverges by comparing it to the divergent harmonic series.

This is a bit tricky. You first have to notice — ignoring the first term (1/2) — that the rest of the denominators make a simple pattern of multiples of four: 4, 8, 12, 16, 20. . . . This allows you to rewrite the series — again, ignoring the first term — as  $\sum_{n=1}^{\infty} \frac{1}{4n}$ . Now you're ready to finish with the limit comparison test, using the divergent harmonic series,  $\sum_{n=1}^{\infty} \frac{1}{n}$ , as your benchmark series:

$$\lim_{n \to \infty} \frac{\frac{1}{4n}}{\frac{1}{n}} = \lim_{n \to \infty} \frac{n}{4n} = \lim_{n \to \infty} \frac{1}{4} = \frac{1}{4}$$

Because this limit is finite and positive, the limit comparison test tells you that  $\sum_{n=1}^{\infty} \frac{1}{4n}$ 

diverges along with the benchmark series. Ignoring the first term of 1/2 doesn't affect this result, and, therefore, the original series diverges.

$$7) \sum_{n=1}^{\infty} \frac{10(0.9)^n}{\sqrt{n}} \text{ converges.}$$

## 1. Look in the summation expression for a series you recognize that can be used for your benchmark series.

You should recognize  $\sum 0.9^n$  as a convergent geometric series, because *r*, namely 0.9, is between 0 and 1.

2. Use the direct comparison test to compare  $\sum_{n=1}^{\infty} \frac{10(0.9)^n}{\sqrt{n}}$  to  $\sum_{n=1}^{\infty} 0.9^n$ .

First, you can pull the 10 out and ignore it because multiplying a series by a constant has no effect on its convergence or divergence. That gives you  $\sum_{n=1}^{\infty} \frac{0.9^n}{\sqrt{n}}$ . Now, because each term of  $\sum_{n=1}^{\infty} \frac{0.9^n}{\sqrt{n}}$  is less than or equal to the corresponding term of the *convergent* series  $\sum_{n=1}^{\infty} 0.9^n$ ,  $\sum_{n=1}^{\infty} \frac{0.9^n}{\sqrt{n}}$  has to converge as well. Finally, because  $\sum_{n=1}^{\infty} \frac{0.9^n}{\sqrt{n}}$  converges, so does  $\sum_{n=1}^{\infty} \frac{10(0.9)^n}{\sqrt{n}}$ .

### 8 $\sum_{n=1}^{\infty} \frac{1.1^n}{10n}$ diverges.

#### 1. Find an appropriate benchmark series.

Like in Problem 7, there is a geometric series in the numerator,  $\sum_{n=1}^{\infty} 1.1^n$ . By the geometric series rule, it diverges. But unlike Problem 7, this doesn't help you, because the given series is *less* than this *divergent* geometric series. Use the series in the denominator instead.

$$\sum_{n=1}^{\infty} \frac{1 \cdot 1^n}{10n} = \frac{1}{10} \sum_{n=1}^{\infty} \frac{1 \cdot 1^n}{n}.$$
 The denominator of  $\sum_{n=1}^{\infty} \frac{1 \cdot 1^n}{n}$  is the divergent p-series  $\sum_{n=1}^{\infty} \frac{1}{n}$ .

#### 2. Apply the direct comparison test.

Because each term of  $\sum_{n=1}^{\infty} \frac{1 \cdot 1^n}{n}$  is *greater* than the corresponding term of the *divergent* series  $\sum_{n=1}^{\infty} \frac{1}{n}$ ,  $\sum_{n=1}^{\infty} \frac{1 \cdot 1^n}{n}$  diverges as well — and therefore so does  $\sum_{n=1}^{\infty} \frac{1 \cdot 1^n}{10n}$ . 9)  $\frac{1}{1,001} + \frac{1}{2,001} + \frac{1}{3,001} + \frac{1}{4,001} + \dots$  diverges.

#### 1. Ask yourself what this series resembles.

It's sort of like the divergent harmonic series,  $\frac{1}{1} + \frac{1}{2} + \frac{1}{3} + \frac{1}{4} + \dots$ , right?

2. Multiply the given series by 1,001 so that you can compare it to the harmonic series.

$$1,001\left(\frac{1}{1,001} + \frac{1}{2,001} + \frac{1}{3,001} + \frac{1}{4,001} + \dots\right) = \frac{1,001}{1,001} + \frac{1,001}{2,001} + \frac{1,001}{3,001} + \frac{1,001}{4,001} + \dots$$

#### 3. Use the direct comparison test.

It's easy to show that the terms of the series in Step 2 are greater than or equal to the terms of the divergent *p*-series, so it, and thus your given series, diverges as well.

 $10 \sum_{n=1}^{\infty} \frac{1}{n + \sqrt{n} + \ln n}$  diverges.

Try the limit comparison test: Use the divergent harmonic series  $\sum_{n=1}^{\infty} \frac{1}{n}$  as your benchmark.

$$\lim_{n \to \infty} \frac{\frac{1}{n + \sqrt{n} + \ln n}}{\frac{1}{n}}$$
  
= 
$$\lim_{n \to \infty} \frac{n}{n + \sqrt{n} + \ln n}$$
  
= 
$$\lim_{n \to \infty} \frac{1}{1 + \frac{1}{2\sqrt{n}} + \frac{1}{n}} \quad (by L'Hôpital's Rule)$$
  
= 1

Because the limit is finite and positive, the limit comparison test tells you that  $\sum_{n=1}^{\infty} \frac{1}{n + \sqrt{n} + \ln n}$ diverges along with the benchmark series. By the way, you could do this problem with the direct comparison test as well. Do you see how? Hint: You can use the harmonic series as your benchmark, but you have to tweak it first.

(\*11) 
$$\sum_{n=1}^{\infty} \frac{1}{n^3 - (\ln n)^3}$$
 converges.

1. Do a quick check to see whether the direct comparison test will give you an immediate answer.

It doesn't because  $\sum_{n=1}^{\infty} \frac{1}{n^3 - (\ln n)^3}$  is greater than the known convergent *p*-series  $\sum_{n=1}^{\infty} \frac{1}{n^3}$ . 2. Try the limit comparison test with  $\sum_{n=1}^{\infty} \frac{1}{n^3}$  as your benchmark.

$$\lim_{n \to \infty} \frac{\frac{1}{n^3 - (\ln n)^3}}{\frac{1}{n^3}}$$

$$= \lim_{n \to \infty} \frac{n^3}{n^3 - (\ln n)^3}$$

$$= \lim_{n \to \infty} \frac{1}{1 - (\frac{\ln n}{n^3})^3}$$

$$= \lim_{n \to \infty} \frac{1}{1 - (\frac{\ln n}{n})^3} \quad (\text{Just take my word for it.})$$

$$= \frac{1}{1 - (\lim_{n \to \infty} \frac{\ln n}{n})^3} \quad (\text{Just take my word for it.})$$

$$= \frac{1}{1 - (\lim_{n \to \infty} \frac{\ln n}{n})^3} \quad (\text{Just take my word for it.})$$

$$= \frac{1}{1 - (\lim_{n \to \infty} \frac{\ln n}{n})^3} \quad (\text{Just take my word for it.})$$

$$= \frac{1}{1 - (\lim_{n \to \infty} \frac{1}{n})^3} \quad (\text{Just take my word for it.})$$

$$= \frac{1}{1 - (\lim_{n \to \infty} \frac{1}{n})^3} \quad (\text{Just take my word for it.})$$

Because this is finite and positive, the limit comparison test tells you that since the benchmark series converges,  $\sum_{n=1}^{\infty} \frac{1}{n^3 - (\ln n)^3}$  must converge as well.

(\*12)  $\sum_{n=2}^{\infty} \frac{1}{n \ln n + \sin n}$  diverges.

1. You know you can integrate  $\int \frac{1}{x \ln x} dx$  with a simple *u*-substitution, so do it, and then you'll be able to use the integral comparison test.

$$\int_{2}^{\infty} \frac{dx}{x \ln x}$$

$$= \lim_{c \to \infty} \int_{2}^{\infty} \frac{dx}{x \ln x}$$

$$u = \ln x \quad \text{when } x = 2, \ u = \ln 2$$

$$du = \frac{dx}{x} \quad \text{when } x = c, \ u = \ln c$$

$$= \lim_{c \to \infty} \int_{\ln 2}^{\ln c} \frac{du}{u}$$

$$= \lim_{c \to \infty} \left[ \ln u \right]_{\ln 2}^{\ln c}$$

$$= \lim_{c \to \infty} \left( \ln(\ln c) - \ln(\ln 2) \right)$$

$$= \infty$$

By the integral comparison test,  $\sum_{n=2}^{\infty} \frac{1}{n \ln n}$  diverges along with its companion improper integral,  $\int_{n}^{\infty} \frac{dx}{x \ln x}$ .

2. Try the direct comparison test.

It won't work yet because  $\frac{1}{n \ln n + \sin n}$  is sometimes *less* than the *divergent* series  $\frac{1}{n \ln n}$ .

3. Try multiplication by a constant (always easy to do and always a good thing to try).

 $\sum_{n=2}^{\infty} \frac{1}{n \ln n} \text{ diverges, thus so does } \frac{1}{2} \sum_{n=2}^{\infty} \frac{1}{n \ln n} = \sum_{n=2}^{\infty} \frac{1}{2n \ln n}.$ 

#### 4. Now try the direct comparison test again.

It's easy to show that  $\frac{1}{n \ln n + \sin n}$  is always greater than  $\frac{1}{2n \ln n}$  (for  $n \ge 2$ ), and thus the direct comparison test tells you that  $\sum_{n=2}^{\infty} \frac{1}{n \ln n + \sin n}$  must diverge along with  $\sum_{n=2}^{\infty} \frac{1}{2n \ln n}$ .

## (13) $\sum_{n=1}^{\infty} \frac{n^2}{e^{n^3}}$ converges.

This is tailor-made for the integral test:

$$\int_{1}^{\infty} \frac{x^2}{e^{x^3}} dx = \lim_{c \to \infty} \int_{1}^{c} \frac{x^2}{e^{x^3}} dx = \lim_{c \to \infty} \frac{1}{3} \int_{1}^{c^3} \frac{du}{e^u} = \frac{1}{3} \lim_{c \to \infty} \left[ -e^{-u} \right]_{1}^{c^3} = -\frac{1}{3} \lim_{c \to \infty} \left( \frac{1}{e^{c^3}} - \frac{1}{e} \right) = \frac{1}{3e}$$

Because the integral converges, so does the series.

\*14  $\sum_{n=1}^{\infty} \frac{n^3}{n!}$  converges.

1. Try the limit comparison test with the convergent series,  $\sum_{n=1}^{\infty} \frac{1}{n!}$ , as the benchmark.

$$\lim_{n \to \infty} \frac{\frac{n^3}{n!}}{\frac{1}{n!}} = \lim_{n \to \infty} \frac{n! n^3}{n!} = \infty.$$
 No good. This result tells you nothing.

#### 2. Try the following nifty trick.

Ignore the first three terms of  $\sum_{n=1}^{\infty} \frac{n^3}{n!}$ , which doesn't affect the convergence or divergence of the series. (You ignore three terms because the power on *n* is 3; that's what makes this trick work.) The series is now  $\frac{4^3}{4!} + \frac{5^3}{5!} + \frac{6^3}{6!} + \dots$ , which can be written as  $\sum_{n=1}^{\infty} \frac{(n+3)^3}{(n+3)!}$ .

#### 3. Try the limit comparison test again.

$$\lim_{n \to \infty} \frac{\frac{(n+3)^3}{(n+3)!}}{\frac{1}{n!}}$$
  
= 
$$\lim_{n \to \infty} \frac{n!(n+3)^3}{(n+3)!}$$
  
= 
$$\lim_{n \to \infty} \frac{(n+3)^3}{(n+3)(n+2)(n+1)}$$
  
= 
$$\lim_{n \to \infty} \frac{n^3 + \text{lesser powers of } n}{n^3 + \text{lesser powers of } n}$$

=1 (by the horizontal asymptote rule)

Thus,  $\sum_{n=1}^{\infty} \frac{(n+3)^3}{(n+3)!}$  converges by the limit comparison test. And because  $\sum_{n=1}^{\infty} \frac{n^3}{n!}$  is the same series except for its first three terms, it converges as well.

(15) 
$$\sum_{n=1}^{\infty} \frac{1}{\left(\ln\left(n+2\right)\right)^n}$$
 converges.

Try the root test:

$$\lim_{n \to \infty} \left( \frac{1}{\left( \ln(n+2) \right)^n} \right)^{1/n}$$
$$= \lim_{n \to \infty} \frac{1}{\ln(n+2)}$$
$$= 0$$

This is less than 1, so the series converges.

$$(16) \sum_{n=1}^{\infty} \frac{n^{\sqrt{n}}}{\sqrt{n}^n} \text{ converges.}$$

Try the root test again:

$$\lim_{n \to \infty} \left( \frac{n^{\sqrt{n}}}{\sqrt{n}^n} \right)^{1/n} = \lim_{n \to \infty} \frac{n^{\sqrt{n}/n}}{n^{1/2}} = \lim_{n \to \infty} \frac{1}{n^{1/2 - \sqrt{n}/n}} = \lim_{n \to \infty} \frac{1}{n^{1/2 - 1/\sqrt{n}}} = 0$$

Thus the series converges.

(\*17)  $\sum_{n=1}^{\infty} \frac{n!}{n^n}$  converges.

There's a factorial, so try the ratio test:

 $y = e^{-1} = \frac{1}{e} \approx 0.37$ 

Because this is less than 1, the series converges.

## **\*18** $\sum_{n=1}^{\infty} n\left(\frac{3}{4}\right)^n$ converges.

the log of both sides.

Rewrite this so it's one big *n*th power:  $\sum_{n=1}^{\infty} \left( n^{1/n} \cdot \frac{3}{4} \right)^n$ . Now look at the limit of the *n*th root.  $\lim_{n \to \infty} \left( \left( \frac{3}{4} n^{1/n} \right)^n \right)^{1/n}$ 

$$= \lim_{n \to \infty} \frac{3}{4} n^{1/n}$$
  
=  $\frac{3}{4} \lim_{n \to \infty} n^{1/n}$  (An unacceptable L'Hôpital's Rule case:  $\infty^0$ )

Now, set the limit equal to *y*, and take the log of both sides:

$$y = \frac{3}{4} \lim_{n \to \infty} n^{1/n}$$
  

$$\ln y = \ln\left(\frac{3}{4} \lim_{n \to \infty} n^{1/n}\right)$$
  

$$= \ln \frac{3}{4} + \lim_{n \to \infty} \left(\ln n^{1/n}\right)$$
  

$$= \ln \frac{3}{4} + \lim_{n \to \infty} \frac{\ln n}{n}$$
  

$$= \ln \frac{3}{4} + \lim_{n \to \infty} \frac{1}{n} \quad (L'H\hat{o}pital's Rule)$$
  

$$\ln y = \ln \frac{3}{4}$$
  

$$y = \frac{3}{4}$$

Thus the limit of the *n*th root is  $\frac{3}{4}$ , and therefore the series converges.

(19) 
$$\sum_{n=1}^{\infty} \frac{n^{\sqrt{n}}}{n!}$$
 converges.

Try the ratio test:

$$\lim_{n \to \infty} \frac{\frac{(n+1)^{\sqrt{n+1}}}{(n+1)!}}{\frac{n^{\sqrt{n}}}{n!}} = \lim_{n \to \infty} \frac{n!(n+1)^{\sqrt{n+1}}}{(n+1)!n^{\sqrt{n}}} = \lim_{n \to \infty} \frac{(n+1)^{\sqrt{n+1}}}{(n+1)n^{\sqrt{n}}} = \lim_{n \to \infty} \frac{(n+1)^{\sqrt{n+1}-1}}{n^{\sqrt{n}}} = 0$$

(Okay, I admit it, I used my calculator to get that last limit.)

By the ratio test, the series converges.

(20) 
$$\sum_{n=1}^{\infty} \frac{n!}{4^n}$$
 diverges.  
Try the ratio test: 
$$\lim_{n \to \infty} \frac{\frac{(n+1)!}{4^{n+1}}}{\frac{n!}{4^n}} \lim_{n \to \infty} \frac{(n+1)!4^n}{n!4^{n+1}} = \lim_{n \to \infty} \frac{n+1}{4} = \infty$$

Thus the series diverges.

(21) 
$$\sum_{n=1}^{\infty} (-1)^{n+1} \frac{n+1}{3n+1}$$
 diverges

This one is a no-brainer, because  $\lim_{n\to\infty} \frac{n+1}{3n+1} = \frac{1}{3}$ , the first condition of the alternating series test, is not satisfied, which means that both the alternating series and the series of positive terms are divergent.

## (\*22) $\sum_{n=3}^{\infty} (-1)^n \frac{n+1}{n^2-2}$ converges conditionally.

Check the two conditions of the alternating series test:

#### 1. Does the limit equal zero?

$$\lim_{n \to \infty} \frac{n+1}{n^2 - 2}$$
  
= 
$$\lim_{n \to \infty} \frac{1}{2n} \quad (L'Hôpital's Rule)$$
  
= 0 Check.

#### 2. Are the terms non-increasing?

$$\frac{n+1}{n^2-2} \stackrel{?}{\geq} \frac{(n+1)+1}{(n+1)^2-2}$$
$$\frac{n+1}{n^2-2} \stackrel{?}{\geq} \frac{n+2}{n^2+2n-1}$$
$$(n+1)(n^2+2n-1) \stackrel{?}{\geq} (n+2)(n^2-2)$$
$$n^3+2n^2-n+n^2+2n-1 \stackrel{?}{\geq} n^3-2n+2n^2-4$$
$$n^3+3n^2+n-1 \stackrel{?}{\geq} n^3+2n^2-2n-4$$
$$n^2+3n+3 \ge 0 \quad \text{Check.}$$

Thus the series is at least conditionally convergent. And it is easy to show that it is only conditionally convergent and not absolutely convergent by the direct comparison test.

Each term of the given series,  $\sum_{n=3}^{\infty} \frac{n+1}{n^2-2}$ , is greater than the corresponding term of the series  $\sum_{n=3}^{\infty} \frac{n}{n^2}$ , because each term of  $\sum_{n=3}^{\infty} \frac{n+1}{n^2-2}$  has a larger numerator and a smaller denominator. Since  $\sum_{n=3}^{\infty} \frac{n}{n^2}$  is the same as the divergent harmonic series,  $\sum_{n=3}^{\infty} \frac{1}{n}$ , it follows that  $\sum_{n=3}^{\infty} \frac{n+1}{n^2-2}$  is divergent as well.

# **The Part of Tens**

#### IN THIS PART . . .

Find out when limits, continuity, and derivatives *don't* exist.

Get familiar with the difference quotient.

- » When limits, continuity, and derivatives don't exist
- » Ten tests for convergence

# Chapter **16** Ten Things about Limits, Continuity, and Infinite Series

n this very short chapter, I give you two great mnemonics for memorizing a great deal about limits, continuity, derivatives, and infinite series. If I do say so myself, you're getting a lot of bang for your buck here.

### The 33333 Mnemonic

This mnemonic is a memory aid for limits, continuity, and derivatives. First, note that I've put the word "limil" under the five threes. That's "limit" with the t changed to an l. Also note the nice parallel between "limil" and the second mnemonic in this chapter, the 13231 mnemonic — in both cases, you have two pairs surrounding a single letter or number in the center.

3 3 3 3 3 1 i m i 1

## First 3 over the "<u>l</u>": 3 parts to the definition of a <u>l</u>imit

You can find the formal definition of a limit in Chapter 3. This mnemonic helps you remember that it has three parts. And — take my word for it — just that is usually enough to help you remember what the three parts are. Try it.

## Fifth 3 over the "<u>l</u>": 3 cases where a <u>l</u>imit fails to exist

The three cases are

- >> At a vertical asymptote. This is an *infinite discontinuity*.
- >> At a jump discontinuity.
- With the limit at infinity or negative infinity of an *oscillating function* like  $\lim_{x\to\infty} \cos x$ , where the function keeps oscillating up and down forever, never homing in on a single *y* value.

## Second 3 over the "<u>i</u>": 3 parts to the definition of continuity

First notice the oh-so-clever fact that the letter *i* can't be drawn without taking your pen off the paper and, thus, that it's not *continuous*. This will help you remember that the second and fourth 3s concern continuity.

The three-part, formal definition of continuity is in Chapter 3. The mnemonic will help you remember that it has three parts. And — just like with the definition of a limit — that's enough to help you remember what the three parts are.

## Fourth 3 over the "<u>i</u>": 3 cases where continuity fails to exist

The three cases are

- >> A removable discontinuity the highfalutin calculus term for a hole.
- >> An infinite discontinuity.
- >> A jump discontinuity.

## Third 3 over the "<u>m</u>": 3 cases where a derivative fails to exist

Note that m often stands for *slope*, right? And the slope is the same thing as the derivative. The three cases where it fails to exist are

- >> At any type of *discontinuity*.
- At a sharp point along a function (there are two types, *corners* and *cusps*). These sharp points only occur in weird functions you won't see very often.
- At a vertical tangent. (A vertical line has an undefined slope and thus an undefined derivative.)

## The 13231 Mnemonic

This mnemonic helps you remember the ten tests for the convergence or divergence of an infinite series covered in Chapter 15. 1 + 3 + 2 + 3 + 1 = 10 total tests.

### First 1: The nth term test of divergence

For any series, if the *n*th term doesn't converge to zero, the series diverges.

## Second 1: The nth term test of convergence for alternating series

The real name of this test is the *alternating series test*. But I'm referring to it as the *n*th term test of convergence because that's a pretty good way to think about it for three reasons: because it has a lot in common with the *n*th term test of divergence, because these two tests make nice bookends for the other eight tests, and, last but not least, because it's my book.

An alternating series will converge if 1) its *n*th term converges to 0, and 2) each term is less than or equal to the preceding term (ignoring the negative signs).

Note the following nice parallel between the two *n*th term tests: With the *n*th term test of divergence, if the *n*th term fails to converge to zero, then the series must fail to converge, but it is *not* true that if the *n*th term does converge to zero, then the series must converge. With the alternating series *n*th term test, it's the other way around (sort of). If the test succeeds, then the series must converge, but it is *not* true that if the test fails, then the series must fail to converge.

### First 3: The three tests with names

This "3" helps you remember the three types of series that have names: geometric series (which converge if |r| < 1), *p*-series (which converge if p > 1), and telescoping series.

### Second 3: The three comparison tests

The *direct* comparison test, the *limit* comparison test, and the *integral* comparison test all work the same way. You compare a given series to a known benchmark series. If the benchmark converges, so does the given series, and ditto for divergence.

### The 2 in the middle: The two R tests

The *ratio* test and the *root* test make a coherent pair because for both tests, if the limit is less than 1, the series converges; if the limit is greater than 1, the series diverges; and if the limit equals 1, the test tells you nothing.

- » Psst, over here
- » The difference quotient
- » Extrema, concavity, and inflection points
- » The product and quotient rules

# Chapter **17** Ten Things You Better Remember about Differentiation

n this chapter, I give you ten important things you should know about differentiation. Refer to these pages often. When you get these ten things down cold, you'll have taken a notinsignificant step toward becoming a differentiation expert.

## **The Difference Quotient**

The formal definition of a derivative is based on the *difference quotient*:  $f'(x) = \lim_{h \to 0} \frac{f(x+h) - f(x)}{h}$ ; this says basically the same thing as  $slope = \frac{rise}{run}$ .

## The First Derivative Is a Rate

A first derivative tells you how much *y* changes per unit change in *x* along a line tangent to a function. For example, if *y* is in *miles* and *x* is in *hours*, and if at some point along the function

(on the tangent line), y goes up 3 when x goes over 1, you've got 3 miles per 1 hour, or 3 mph. That's the rate and that's the derivative.

## The First Derivative Is a Slope

In the previous example, when y goes up 3 (the *rise*) as x goes over 1 (the *run*) on a line tangent to the function, the slope (*rise/run*) at that point of the function would be 3 over 1, or 3 of course. That's the slope and that's the derivative.

## Extrema, Sign Changes, and the First Derivative

When the sign of the first derivative changes from positive to negative or vice versa, that means that you went up and then down (and thus passed over the top of a hill, a *local max*), or you went down and then up (and thus passed through the bottom of a valley, a *local min*). In both of these cases (called *local extrema*), when you hit the very max or min, the first derivative will usually equal zero, though it may be undefined (if the *local extremum* is at a *cusp* or a *corner*). Also, note that if the first derivative equals zero, you may have a *horizontal inflection point* rather than a local extremum.

## **The Second Derivative and Concavity**

A *positive* second derivative tells you that a function is *concave up* (like a spoon holding water or like a smile). A *negative* second derivative means *concave down* (like a spoon spilling water or like a frown).

## Inflection Points and Sign Changes in the Second Derivative

Note the nice parallels between second derivative sign changes and first derivative sign changes described in the section above.

When the sign of the second derivative changes from positive to negative or vice versa, that means that the concavity of the function changed from up to down or down to up. In either case, you're likely at an *inflection point* (though you could be at a *cusp* or a *corner*). At an inflection point, the second derivative will usually equal zero, though it may be undefined if there's a *vertical tangent* at the inflection point. Also, if the second derivative equals zero, that does not guarantee that you're at an inflection point. The second derivative can equal zero at a point where the function is concave up or down (like, for example, at (0, 0) on the curve  $y = x^4$  where the second derivative equals zero but the curve is concave up).

## **The Product Rule**

The derivative of a product of two functions equals the derivative of the first times the second plus the first times the derivative of the second. In symbols,  $\frac{d}{dx}(uv) = u'v + uv'$ .

## **The Quotient Rule**

The derivative of a quotient of two functions equals the derivative of the top times the bottom *minus* the top times the derivative of the bottom, all over the bottom squared. In symbols,

$$\frac{d}{dx}\left(\frac{u}{v}\right) = \frac{u'v - uv'}{v^2}$$

Note that the numerator of the quotient rule is identical to the product rule except for the subtraction. For both rules, you begin by taking the derivative of the first thing you read: the *left* function in a product and the *top* function in a quotient.

## **Linear Approximation**

Here's the fancy calculus formula for a linear approximation:  $l(x) = f(x_1) + f'(x_1)(x - x_1)$ . If trying to memorize this leaves you feeling frustrated, flabbergasted, feebleminded, flummoxed, or fit to be tied, consider this: It's just an equation of a line, and its meaning is identical to the point-slope form for the equation of a line you learned in algebra I (tweaked a bit):  $y = y_1 + m(x - x_1)$ .

## "PSST," Here's a Good Way to Remember the Derivatives of Trig Functions

Say you're taking a test and you can't remember the derivative of cosecant. You lean to the guy/gal next to you and whisper: "PSST, what's the derivative of cosecant?" (I hope it goes without saying that I'm not recommending this.) Now, take the last three letters in *PSST* and write down the trig functions that begin with those letters: secant, secant, tangent. Below these write their co-functions, cosecant, cosecant, cotangent, and add a negative sign in front of the csc in the middle. Then add arrows. The arrows point to the derivatives. For example, the arrow after secant points to its derivative, sec  $\cdot$  tan; and the arrow next to tangent points backward to its derivative, sec<sup>2</sup>. This mnemonic may seem a bit convoluted, but it works. Here you go:

 $\begin{array}{rcl} \sec \ \rightarrow & \sec \ \leftarrow \ \tan \\ \csc \ \rightarrow -\csc \ \leftarrow \ \cot \end{array}$ 

# Index

13231 mnemonic, 313–314 33333 mnemonic, 311–313

### Α

absolute convergence, 297 absolute extrema, 122-125 acceleration, 153-156 adjacent side, 235 algebra review problems, 9-11 solutions, 17-20 solving limit problems with, 54-59 alternating series, 297-298 alternating series test, 313 antiderivatives. See also integration area function, 213-215 definition, 216 finding, 219-224 Fundamental Theorem of Calculus, 216-219 guess and check method, 216-219 negative area, 214 solutions, 225-228 substitution method, 221-224 arc length, 265-267 arccosecant, 106 arccosine, 106 arccotangent, 106 arcsec, 106 arcsin, 106 arctan, 106 area function, 213–215 areas under curves, 193-195, 202-205 between curves, 256-258 definite integral, 200–201 exact area, 200-201 index of summation, 196 infinite limits of, 280-282 integrands, 200 irregular shapes, 193-195

length along function, 265–267 long sums, shorthand for, 196–200 problems, 194–205, 256–267 rectangles, 193–195 Riemann sums, 196–200 sigma notation, 196–200 Simpson's rule, 202–205 solutions, 205–212, 268–275 surfaces of revolution, 265–267 Trapezoid rule, 202–205 argument, 214, 216 average speed, 154 average velocity, 154

#### В

business, 179

## С

calculator, solving limit problems with, 59-61 Calculus for Dummies, 81, 214 canceling method, 54-59 chain rule, 94-98 comparison tests, 291-294, 314 concavity curves, 126-129 second derivative test, 316 conditional convergence, 297 conjugate multiplication method, 54-59 constants, derivatives of, 89 continuity 13231 mnemonic, 313-314 33333 mnemonic, 311-313 definition, 44 problems, 47-49 solutions, 50-52 convergence absolute, 297 conditional, 297 nth term test of, 313 testing for, 289–298 convergent series, 287

curves approximating area under, 193-195, 202-205 areas between, 256-258 concavity, 126-129 definite integral, 200-201 exact area, 200-201 graphs of identifying as function, 25 review, 26-28 vertical line test, 25 index of summation, 196 inflection points, 126-129 integrands, 200 long sums, shorthand for, 196-200 problems, 194-205 rectangles, 193-195 Riemann sums, 196–200 shapes analysis absolute extrema, 122-125 concavity, 126-129 first derivative test, 117-120 highest/lowest points, 122-125 inflection points, 126–129 local extrema, 117-122 Mean Value Theorem, 129-130 problems, 117-130 rate, calculating average, 129–130 second derivative test, 120-122 slope, calculating average, 129–130 solutions, 131-146 shapes of, 131-146 sigma notation, 196-200 Simpson's rule, 202-205 solutions, 205-212 Trapezoid rule, 202-205 cylindrical shell method, 258-264

#### D

definite integral, 200–201 degree/radian conversions, 30 derivative-of-a-constant rule, 89 derivatives. *See also* curves; functions; rates; slope absolute extrema, 122–125 concavity of curves, 126–129 of constants, 89 definition, 79 of derivatives, 101–102

difference quotient definition, 81 problems, 82-83 solutions, 84-87 first derivative test local extrema, 117-120, 316 rates, 315-316 sign changes, 316 slopes, 316 higher order, 101-102 highest/lowest points in curves, 122-125 inflection points in curves, 126-129 local extrema, 117-122 Mean Value Theorem, 129-130 problems, 80-81 product of two functions, 92-94 quotient of two functions, 92-94 rate, calculating average, 129-130 rules for chain, 94-98 chain rule. See also implicit differentiation derivative of a constant, 89 higher order derivatives, 101–102 implicit differentiation, 98-100. See also chain rule power, 89 problems, 90-102 product, 92-94 quotient, 92-94 solutions, 103-115 second derivative test concavity, 316 inflection points, 316 local extrema, 120-122 negative, 316 positive, 316 sign changes, 316 slope, calculating average, 129–130 solutions, 103-115 solutions for, 131-146 symbol for, 8 difference quotient definition, 8, 81, 315 problems, 82-83 solutions, 84-87 differentiation. See also antiderivatives acceleration, 153-156 average velocity, 154 definition, 79

implicit d, 98-100 linear approximation, 177-179 negative velocity, 154 normals, 173-176 optimization, 147-149 position, 153-156 related rates, 150–152 reverse. See antiderivatives rules for beginners, 89-91 chain, 94–98. See also implicit differentiation chain rule. See also implicit differentiation derivative of a constant, 89 higher order derivatives, 101-102 implicit differentiation, 98-100. See also chain rule power, 89 problems, 90-102 product, 92–94 quotient, 92-94 solutions, 103-115 solutions, 157-172, 183-190 speed, 154 speed and distance travelled, 153-156 tangents, 173-176 velocity, 153-156 direct comparison test, 291-294, 314 disk/washer method, 258-264 displacement, 153 distance, 153 divergence nth term test of, 313 testing for, 289–298 divergent series, 287

#### E

economics, 179 estimation area under curves, 193–195, 202–205 linear approximation, 177–179, 317 exact area, 200–201 expressions with trigonometric functions, 232–234

#### F

factoring method, 54–59 first derivative test local extrema, 117–120, 316 rates, 315–316

sign changes, 316 slopes, 316 FOILing method, 54-59 fractions difference quotient, 8 partial, 237-240 review problems, 8 solutions, 16 functions. See also derivatives; graphs argument, 214, 216 average value of, 255-256 continuity definition, 44 problems, 47-49 solutions, 50-52 definition, 25 horizontal asymptote, 63 identifying graph curve as, 25 length along, 265-267 limits definition, 44 problems, 47-49 solutions, 50-52 product of two, 289-290 quotient of two, 289-290 rational, 63 review problems, 26-28 solutions, 33-36 selecting, 230-233 vertical line test, 25 Fundamental Theorem of Calculus, 216-219

#### G

geometric series, 289–290 geometry review problems, 11–15 solutions, 20–23 graphs. *See also* functions continuity definition, 44 problems, 47–49 solutions, 50–52 of curves identifying as function, 25 review, 26–28 vertical line test, 25 graphs (continued) limits definition, 44 problems, 47–49 solutions, 50–52 guess-and-check method, 216–219

#### Η

higher order derivatives, 101–102 highest/lowest points, curves, 122–125 horizontal asymptote, 63 horizontal inflection point, 316 hypotenuse, 235

#### 

implicit differentiation, 98-100 improper integrals, 280-282 index of summation, 196 infinite discontinuity, 312 infinite integrals improper integrals, 280-282 L'Hôpital's Rule, 277-279 solutions, 283-286 infinite limits of integration, 280-282 infinite series, 291-294 13231 mnemonic, 313-314 33333 mnemonic, 311-313 absolute convergence, 317 alternating series, 297-298 comparison tests, 291-294, 314 conditional convergence, 297 convergent series, 287 definition, 287 direct comparison test, 291–294, 314 divergent series, 287 geometric series, 289-290 integral comparison test, 291–294, 314 limit comparison test, 291-294, 314 nth term test, 287-288, 313 problems, 288-298 p-series, 289-290 ratio test, 295-297, 314 root test, 295-297, 314 sequence, 287 solutions, 298-307

telescoping series, 289-290 testing for divergence/convergence, 289-298 infinity, limits at, 63-66 inflection points curves, 126-129 second derivative test, 316 integral comparison test, 291-294, 314 integrals arc length, 265-267 areas between curves, 256-258, 265-267 average value of functions, 255-256 cylindrical shell method, 258-264 definite, 200-201 disk/washer method, 258-264 improper, 280-282 infinite limit of, 280-282 irregular solids, 258-264 length along, 265-267 meat slicer method, 258-265 problems, 256-267 solutions, 268-275 surfaces of revolution, 265-267 volume calculation, 258-264 integrands, 200 integration arc length, 265-267 areas. See also antiderivatives under curves, 193-195, 202-205 between curves, 256-258 definite integral, 200-201 exact area, 200-201 index of summation, 196 infinite limits of, 280-282 integrands, 200 irregular shapes, 193-195 length along function, 265-267 long sums, shorthand for, 196-200 problems, 194-205, 256-267 rectangles, 193–195 Riemann sums, 196-200 sigma notation, 196-200 Simpson's rule, 202-205 solutions, 205-212, 268-275 surfaces of revolution, 265-267 Trapezoid rule, 202-205 cylindrical shell method, 258-264 disk/washer method, 258-264

functions, average value of, 255–256 meat slicer method, 258–264 by parts. *See also* product rule definition, 229 expressions with trigonometric functions, 232–234 LIATE mnemonic, 230 partial fractions, 237–240 problems, 230–240 Pythagorean Theorem, 235–237 solutions, 241–254 trigonometric substitution, 235–237 problems, 256–267 solutions, 268–275 volumes, 258–264

#### Κ

Kasube, Herbert, 230

### L

least common denominator method, 54-59 L'Hôpital's Rule, 277-279 LIATE mnemonic, 230 limit comparison test, 291-294, 314 limit problems limits at infinity, 63-66 solutions, 67-76 solving with algebra, 54-59 with calculator, 59-61 canceling method, 54-59 conjugate multiplication method, 54-59 factoring method, 54-59 FOILing method, 54-59 least common denominator method, 54-59 sandwich method, 61-64 simplification method, 54-59 squeeze method, 61-64 limits 13231 mnemonic, 313-314 33333 mnemonic, 311-313 definition, 44 at infinity, 63-66 memorizing, 55-56 review problems, 47-49 solutions, 50-52

linear approximation, 177–179, 317 lines normal, 173–176 straight, 25 tangent, 173–176 local extrema first derivative test, 117–120, 316 second derivative test, 120–122 local max, 316 local min, 316 long sums, shorthand for, 196–200 lowest/highest points, curves, 122–125

#### Μ

marginal, 179–181 marginal profit, 179–181 marginal revenue, 179–181 Mean Value Theorem, 129–130 meat slicer method, 258–264 mnemonics 13231, 313–314 33333, 311–313 continuity, 311–314 limits, 311–314 PSST, 317

#### Ν

negative acceleration, 154 negative area, 214 negative second derivative, 316 negative velocity, 153, 154 normals, 173–176 nth term test, 287–288, 313

#### 0

13231 mnemonic, 313–314 optimization, 147–149

#### Ρ

palameter, 153 parallelogram, area calculation, 13 partial fractions, 237–240 position, 153–156 positive acceleration, 154 positive second derivative, 316 positive velocity, 154 power rule, 89 product rule, 92–94, 317. *See also* integration, by parts *p*-series, 289–290 PSST mnemonic, 317 Pythagorean Theorem, 235–237

### Q

quotient rule, 92-94, 317

#### R

radian/degree conversions, 13 rates. See also derivatives calculating average, 129-130 first derivative test, 315-316 related, 150-152 ratio test, 295–297, 314 rational function, 63 rectangles, area of, 193–195 related rates, 150-152 removable discontinuity, 312 reverse differentiation. See antiderivatives Riemann sums, 196-200 right triangles, 235–237 root test, 295-297, 314 rules for differentiation beginners, 89-91 chain, 94-98. See also implicit differentiation derivative of a constant, 89 higher order derivatives, 101–102 implicit differentiation, 98-100. See also chain rule power, 89 problems, 90-102 product, 92-94 quotient, 92-94 solutions, 103-115 L'Hôpital's, 277-279 Simpson's, 202-205 Trapezoid, 202–205

#### S

sandwich method, 61–64 second derivative test concavity, 316 inflection points, 316

local extrema, 120-122 negative, 316 positive, 316 sign changes, 316 sequence, 287 series, 287 divergent series, 287 sigma notation, 196-200 sign changes first derivative test, 316 second derivative test, 316 simplification method, 54-59 Simpson's Rule, 202-205 slope calculating average, 129-130 first derivative test, 316 SohCahToa right triangle, 235-237 speed, average, 154 squeeze method, 61-64 straight lines, 25 substitution method, 221-224 surfaces of revolution, 265-267

#### Τ

tangents, 173–176 telescoping series, 289–290 33333 mnemonic, 311–313 total displacement, 154 Trapezoid Rule, 202–205 triangles area, 11–12 geometry review, 11–15 hypotenuse, 235 Pythagorean Theorem, 235–237 right, 235–237 trigonometric substitution, 235–237 trigonometry review problems, 29–32 solutions, 36–40

#### V

velocity, 153–156 vertical line test, 25 vertical tangent, 313, 316 volumes, 258–264

#### **About the Author**

A graduate of Brown University and the University of Wisconsin Law School, Mark Ryan has been teaching math since 1989. He runs the Math Center in Winnetka, Illinois (www.themathcenter.com), where he teaches junior high and high school math courses, including an introduction to calculus. In high school, he twice scored a perfect 800 on the math portion of the SAT, and he not only knows mathematics, he has a gift for explaining it in plain English. He practiced law for four years before deciding he should do something he enjoys and use his natural talent for mathematics. Ryan is a member of the Authors Guild and the National Council of Teachers of Mathematics.

*Calculus Workbook For Dummies*, 3rd Edition, is Ryan's 11th math book. *Everyday Math for Everyday Life* was published in 2002 and *Calculus For Dummies* (Wiley) in 2003; eight more books published by Wiley followed. His books have sold over half a million copies.

Ryan lives in Evanston, Illinois. For fun, he hikes, skies, plays platform tennis, travels, plays on a pub trivia team, and roots for the Chicago Blackhawks.

#### Author's Acknowledgments

For the First Edition (2005):

My agent Sheree Bykofsky of Sheree Bykofsky Associates, Inc., has represented me now on three successful books. Her ability to make connections in the publishing world and to close deals — and to see the forest when I might be looking at the trees — has made her invaluable.

Many thanks to my bright, professional, and computer-savvy assistants, Benjamin Mumford, Randy Claussen, and Caroline DeVane. Josh Dillon did a meticulous review of the mathematics in the book. He knows calculus and how to communicate it clearly. And a special thanks to the multi-talented Amanda Wasielewski, who did everything from typing the book's technical equations to creating diagrams to keeping the project organized to checking the calculus content.

Gene Schwartz, President of Consortium House, publishing consultants, and an expert in all aspects of publishing, gave me valuable advice for my contract negotiations. My friend, Beverly Wright, psychoacoustician and writer extraordinaire, was also a big help with the contract negotiations. She gave me astute and much needed advice and was generous with her time. I'm grateful to my consultant, Josh Lowitz, Adjunct Associate Professor of Entrepreneurship at the University of Chicago School of Business. He advised me on every phase of the book's production. His insights into my writing career and other aspects of my business, and his accessibility, might make you think I was his only client instead of one of a couple dozen.

This book is a testament to the high standards of everyone at Wiley. Special thanks to Joyce Pepple, Acquisitions Director, who handled our contract negotiations with intelligence, honesty, and fairness, and to Acquisitions Editor Kathy Cox, who deftly combined praise with a touch of gentle prodding to keep me on schedule. Technical Editor Dale Johnson did an excellent and thorough job spotting and correcting the errors that appeared in the book's first draft — some of which would be very hard or impossible to find without an expert's knowledge of calculus.

The layout and graphics team did a fantastic job with the book's thousands of complex equations and mathematical figures.

Finally, the book would not be what it is without the contributions of Project Editor Laura Peterson-Nussbaum. She's an intelligent and skilled editor with a great sense of language and balance. And she has the ability to tactfully suggest creative changes — most of which I adopted — without interfering with my idiosyncratic style. It was a pleasure to work with her.

#### For the Second Edition (2015) and Third Edition (2018):

I've worked for many years with acquisitions editor Lindsay Sandman Lefevere. She's intelligent, professional, down-to-earth, and has a great sense of humor. And she has a special way of dealing with my oh-so-minor personality foibles with patience, skill, and finesse. It's always a pleasure to work with her. I've done four books with project editor Tim Gallan. He's a very talented and experienced editor who has a deft touch with the many aspects of taking a book from start to finish. He understands the forest, the trees, when to edit, and when not to edit. Editor Danielle Voirol did a great job with the painstaking task of creating the literally thousands of mathematical equations and symbols in the book. Christine Pingleton did a thorough and meticulous job with the copy editing for the book. Finally, Dr. Jason J. Molitierno, technical reviewer, did an excellent job reviewing all the calculus content in the book. He's a calculus expert with a great eye for spotting errors, and he made valuable suggestions for improving the mathematics exposition. This book is a testament to the high standards of everyone at Wiley.

## Dedication

To my current and former math students. Through teaching them, they taught me.

#### Publisher's Acknowledgments

Executive Editor: Lindsay Sandman Lefevere Project Editor: Tim Gallan Copy Editor: Christine Pingleton Contributing Editor: Danielle Voirol Technical Editor: Dr. Jason J. Molitierno Production Editor: Siddique Shaik Cover Image: ©helloSG/iStockphoto

## WILEY END USER LICENSE AGREEMENT

Go to www.wiley.com/go/eula to access Wiley's ebook EULA.